Archived NIST Technical Series Publication

The attached publication has been archived (withdrawn), and is provided solely for historical purposes. It may have been superseded by another publication (indicated below).

Archived Publication

Series/Number:	NIST Special Publication 800-177		
Title:	Trustworthy Email		
Publication Date(s):	September 2016		
Withdrawal Date:	February 26, 2019		
Withdrawal Note:	This publication has been superseded in its entirety by SP 800-177 Revision 1.		

Superseding Publication(s)

The attached publication has been **superseded by** the following publication(s):

Series/Number:	NIST Special Publication 800-177 Revision 1				
Title: Trustworthy Email					
Author(s):	Scott Rose; J. Stephen Nightingale; Simson L. Garfinkel; Ramaswamy Chandramouli				
Publication Date(s):	February 2019				
URL/DOI:	https://doi.org/10.6028/NIST.SP.800-177r1				

Additional Information (if applicable)

Contact:	Advanced Network Technology Division (Information Technology Laboratory)			
Latest revision of the	е			
attached publication:				
Related information:	https://www.nist.gov/programs-projects/high-assurance-domains https://csrc.nist.gov/publications/detail/sp/800-177/archive/2016-09-07			
Withdrawal announcement (link):	N/A			



Date updated: February 26, 2019

NIST Special Publication 800-177

Trustworthy Email

Ramaswamy Chandramouli Simson Garfinkel Stephen Nightingale Scott Rose

This publication is available free of charge from: http://dx.doi.org/10.6028/NIST.SP.800-177

COMPUTER SECURITY



NIST Special Publication 800-177

Trustworthy Email

Scott Rose, Stephen Nightingale Information Technology Laboratory Advanced Network Technology Division

> Simson L. Garfinkel Information Technology Laboratory Information Access Division

> Ramaswamy Chandramouli Information Technology Laboratory Computer Security Division

This publication is available free of charge from: http://dx.doi.org/10.6028/NIST.SP.800-177

September 2016



U.S. Department of Commerce Penny Pritzker, Secretary

National Institute of Standards and Technology Willie May, Under Secretary of Commerce for Standards and Technology and Director

Authority

This publication has been developed by NIST in accordance with its statutory responsibilities under the Federal Information Security Modernization Act (FISMA) of 2014, 44 U.S.C. § 3541 et seq., Public Law (P.L.) 113-283. NIST is responsible for developing information security standards and guidelines, including minimum requirements for federal information systems, but such standards and guidelines shall not apply to national security systems without the express approval of appropriate federal officials exercising policy authority over such systems. This guideline is consistent with the requirements of the Office of Management and Budget (OMB) Circular A-130, Section 8b(3), Securing Agency Information Systems, as analyzed in Circular A-130, Appendix IV: Analysis of Key Sections. Supplemental information is provided in Circular A-130, Appendix III, Security of Federal Automated Information Resources

Nothing in this publication should be taken to contradict the standards and guidelines made mandatory and binding on federal agencies by the Secretary of Commerce under statutory authority. Nor should these guidelines be interpreted as altering or superseding the existing authorities of the Secretary of Commerce, Director of the OMB, or any other federal official. This publication may be used by nongovernmental organizations on a voluntary basis and is not subject to copyright in the United States. Attribution would, however, be appreciated by NIST.

National Institute of Standards and Technology Special Publication 800-177 Natl. Inst. Stand. Technol. Spec. Publ. 800-177, 84 pages (Sept. 2016) CODEN: NSPUE2

This publication is available free of charge from: http://dx.doi.org/10.6028/NIST.SP.800-177

Certain commercial entities, equipment, or materials may be identified in this document in order to describe an experimental procedure or concept adequately. Such identification is not intended to imply recommendation or endorsement by NIST, nor is it intended to imply that the entities, materials, or equipment are necessarily the best available for the purpose.

There may be references in this publication to other publications currently under development by NIST in accordance with its assigned statutory responsibilities. The information in this publication, including concepts and methodologies, may be used by federal agencies even before the completion of such companion publications. Thus, until each publication is completed, current requirements, guidelines, and procedures, where they exist, remain operative. For planning and transition purposes, federal agencies may wish to closely follow the development of these new publications by NIST.

Organizations are encouraged to review all draft publications during public comment periods and provide feedback to NIST. All NIST Computer Security Division publications, other than the ones noted above, are available at http://csrc.nist.gov/publications.

National Institute of Standards and Technology
Attn: Advanced network Technologies Division, Information Technology Laboratory
100 Bureau Drive (Mail Stop 8920) Gaithersburg, MD 20899-8920
Email: SP800-177@nist.gov

Reports on Computer Systems Technology

The Information Technology Laboratory (ITL) at the National Institute of Standards and Technology (NIST) promotes the U.S. economy and public welfare by providing technical leadership for the Nation's measurement and standards infrastructure. ITL develops tests, test methods, reference data, proof of concept implementations, and technical analyses to advance the development and productive use of information technology. ITL's responsibilities include the development of management, administrative, technical, and physical standards and guidelines for the cost-effective security and privacy of other than national security-related information in federal information systems. The Special Publication 800-series reports on ITL's research, guidelines, and outreach efforts in information system security, and its collaborative activities with industry, government, and academic organizations.

Abstract

This document gives recommendations and guidelines for enhancing trust in email. The primary audience includes enterprise email administrators, information security specialists and network managers. This guideline applies to federal IT systems and will also be useful for small or medium sized organizations. Technologies recommended in support of core Simple Mail Transfer Protocol (SMTP) and the Domain Name System (DNS) include mechanisms for authenticating a sending domain: Sender Policy Framework (SPF), Domain Keys Identified Mail (DKIM) and Domain based Message Authentication, Reporting and Conformance (DMARC). Recommendations for email transmission security include Transport Layer Security (TLS) and associated certificate authentication protocols. Recommendations for email content security include the encryption and authentication of message content using S/MIME (Secure/Multipurpose Internet Mail Extensions) and associated certificate and key distribution protocols.

Keywords

Email; Simple Mail Transfer Protocol (SMTP); Transport Layer Security (TLS); Sender Policy Framework (SPF); Domain Keys Identified Mail (DKIM); Domain based Message Authentication, Reporting and Conformance (DMARC); Domain Name System (DNS) Authentication of Named Entities (DANE); S/MIME; OpenPGP.

Acknowledgements

Audience

This document gives recommendations and guidelines for enhancing trust in email. The primary audience for these recommendations is enterprise email administrators, information security specialists and network managers. While some of the guidelines in this document pertain to federal IT systems and network policy, most of the document will be more general in nature and could apply to any organization.

For most of this document, it will be assumed that the organization has some or all responsibility for email and can configure or manage its own email and Domain Name System (DNS) systems. Even if this is not the case, the guidelines and recommendations in this document may help in education about email security and can be used to produce a set of requirements for a contracted service.

Trademark Information

All registered trademarks belong to their respective organizations.

Executive Summary

This document gives recommendations and guidelines for enhancing trust in email. The primary audience includes enterprise email administrators, information security specialists and network managers. This guideline applies to federal IT systems and will also be useful for small or medium sized organizations.

Email is a core application of computer networking and has been such since the early days of Internet development. In those early days, networking was a collegial, research-oriented enterprise. Security was not a consideration. The past forty years have seen diversity in applications deployed on the Internet, and worldwide adoption of email by research organizations, governments, militaries, businesses and individuals. At the same time there has been an associated increase in (Internet-based) criminal and nuisance threats.

The Internet's underlying core email protocol, Simple Mail Transport Protocol (SMTP), was adopted in 1982 and is still deployed and operated today. However, this protocol is susceptible to a wide range of attacks including man-in-the-middle content modification and content surveillance. The basic standards have been modified and augmented over the years with adaptations that mitigate some of these threats. With spoofing protection, integrity protection, encryption and authentication, properly implemented email systems can be regarded as sufficiently secure for government, financial and medical communications.

NIST has been active in the development of email security guidelines for many years. The most recent NIST guideline on secure email is NIST SP 800-45, Version 2 of February 2007, *Guidelines on Electronic Mail Security*. The purpose of that document is:

"To recommend security practices for designing, implementing and operating email systems on public and private networks,"

Those recommendations include practices for securing the environments around enterprise mail servers and mail clients, and efforts to eliminate server and workstation compromise. This guide complements SP800-45 by providing more up-to-date recommendations and guidance for email digital signatures and encryption (via S/MIME), recommendations for protecting against unwanted email (spam), and recommendations concerning other aspects of email system deployment and configuration.

Following a description of the general email infrastructure and a threat analysis, these guidelines cluster into techniques for authenticating a sending domain, techniques for assuring email transmission security and those for assuring email content security. The bulk of the security enhancements to email rely on records and keys stored in the Domain Name System (DNS) by one party, and extracted from there by the other party. Increased reliance on the DNS is permissible because of the recent security enhancements there, in particular the development and widespread deployment of the DNS Security Extensions (DNSSEC) to provide source authentication and integrity protection of DNS data.

The purpose of authenticating the sending domain is to guard against senders (both random and malicious actors) from spoofing another's domain and initiating messages with bogus content,

and against malicious actors from modifying message contents in transit. Sender Policy Framework (SPF) is the standardized way for a sending domain to identify and assert the authorized mail senders for a given domain. Domain Keys Identified Mail (DKIM) is the mechanism for eliminating the vulnerability of man-in-the-middle content modification by using digital signatures generated from the sending mail server.

Domain based Message Authentication, Reporting and Conformance (DMARC) was conceived to allow email senders to specify policy on how their mail should be handled, the types of security reports that receivers can send back, and the frequency those reports should be sent. Standardized handling of SPF and DKIM removes guesswork about whether a given message is authentic, benefitting receivers by allowing more certainty in quarantining and rejecting unauthorized mail. In particular, receivers compare the "From" address in the message to the SPF and DKIM results, if present, and the DMARC policy in the DNS. The results are used to determine how the mail should be handled. The receiver sends reports to the domain owner about mail claiming to originate from their domain. These reports should illuminate the extent to which unauthorized users are using the domain, and the proportion of mail received that is "good."

Man-in-the-middle attacks can intercept cleartext email messages as they are transmitted hop-by-hop between mail relays. Any bad actor, or organizationally privileged actor, can read such mail as it travels from submission to delivery systems. Email message confidentiality can be assured by encrypting traffic along the path. The Transport Layer Security Protocol (TLS) uses an encrypted channel to protect message transfers from man-in-the-middle attacks. TLS relies on the Public Key Infrastructure (PKI) system of X.509 certificates to carry exchange material and provide information about the entity holding the certificate. These are usually generated by a Certificate Authority (CA). The global CA ecosystem has in recent years become the subject to attack, and has been successfully compromised more than once. One way to protect against CA compromises is to use the DNS to allow domains to specify their intended certificates or vendor CAs. Such uses of DNS require that the DNS itself be secured with DNSSEC. Correctly configured deployment of TLS may not stop a passive eavesdropper from viewing encrypted traffic, but does practically eliminate the chance of deciphering it.

Server to server transport layer encryption also assures the integrity of email in transit, but senders and receivers who desire end-to-end assurance, (i.e. mailbox to mailbox) may wish to implement end-to-end, message based authentication and confidentiality protections. The sender may wish to digitally sign and/or encrypt the message content, and the receiver can authenticate and/or decrypt the received message. Secure Multipurpose Internet Mail Extensions (S/MIME) is the recommended protocol for email end-to-end authentication and confidentiality. This usage of S/MIME is not common at the present time, but is recommended. Certificate distribution remains a significant challenge when using S/MIME, especially the distribution of certificates between organizations. Research is underway on protocols that will allow the DNS to be used as a lightweight publication infrastructure for S/MIME certificates.

S/MIME is also useful for authenticating mass email mailings originating from mailboxes that are not monitored, since the protocol uses PKI to authenticate digitally signed messages, avoiding the necessity of distributing the sender's public key certificate in advance. Encrypted mass mailings are more problematic, as S/MIME senders need to possess the certificate of each recipient if the sender wishes to send encrypted mail.

Email communications cannot be made trustworthy with a single package or application. It involves incremental additions to basic subsystems, with each technology adapted to a particular task. Some of the techniques use other protocols such as DNS to facilitate specific security functions like domain authentication, content encryption and message originator authentication. These can be implemented discretely or in aggregate, according to organizational needs.

Table of Contents

Exe	cutiv	e Sum	mary	v
1	Intro	ductio	n	1
	1.1	What	This Guide Covers	1
	1.2	What	This Guide Does Not Cover	1
	1.3	Docur	ment Structure	1
	1.4	Conve	entions Used in this Guide	2
2	Elen	nents c	of Email	3
	2.1	Email	Components	3
		2.1.1	Mail User Agents (MUAs)	3
		2.1.2	Mail Transfer Agents (MTAs)	4
		2.1.3	Special Use Components	4
		2.1.4	Special Considerations for Cloud and Hosted Service Customers	4
		2.1.5	Email Server and Related Component Architecture	5
	2.2	Relate	ed Components	5
		2.2.1	Domain Name System	5
		2.2.2	Enterprise Perimeter Security Components	6
		2.2.3	Public Key Infrastructure (PKIX)	6
	2.3	Email	protocols	7
		2.3.1	Simple Mail Transfer Protocol (SMTP)	7
		2.3.2	Mail Access Protocols (POP3, IMAP, MAPI/RPC)	8
		2.3.3	Internet Email Addresses	9
	2.4	Email	Formats	9
			Email Message Format: Multi-Purpose Internet Mail Extensions)	9
		2.4.2	Security in MIME Messages (S/MIME)	10
		2.4.3	Pretty Good Privacy (PGP/OpenPGP)	10
	2.5	Secur	e Web-Mail Solutions	13
3	Secu	urity Th	nreats to an Email Service	14
	3.1	Integr	ity-related Threats	14
		3.1.1	Unauthorized Email Senders within an organization's IP address block 14	ck
		3.1.2	Unauthorized Email Receiver within an Organization's IP Address	

		Block	15	
			Unauthorized Email Messages from a Valid DNS Domain (Address ing)	
		3.1.4	Tampering/Modification of Email Content	16
		3.1.5	DNS Cache Poisoning	16
		3.1.6	Phishing and Spear Phishing	17
	3.2	Confi	dentiality-related Threats	18
	3.3	Availa	ability-related Threats	19
		3.3.1	Email Bombing	20
		3.3.2	Unsolicited Bulk Email (Spam)	20
		3.3.3	Availability of Email Servers	21
	3.4	Sumn	nary of Threats and Mitigations	21
	3.5	Secu	ity Recommendations Summary	23
4	Auth	nentica	ting a Sending Domain and Individual Mail Messages	24
	4.1	Introd	uction	24
	4.2	Visibi	lity to End Users	26
	4.3 Fed		irements for Using Domain-based Authentication Techniques for stems	26
	4.4	Send	er Policy Framework (SPF)	26
		4.4.1	Background	27
		4.4.2	SPF on the Sender Side	28
		4.4.3	SPF and DNS	31
		4.4.4 Servi	Considerations for SPF when Using Cloud Services or Contracted	32
		4.4.5	SPF on the Receiver Side	32
	4.5	Doma	ninKeys Identified Mail (DKIM)	33
		4.5.1	Background	34
		4.5.2	DKIM on the Sender Side	34
		4.5.3	Generation and Distribution of the DKIM Key Pair	34
		4.5.4	Example of a DKIM Signature	36
		4.5.5	Generation and Provisioning of the DKIM Resource Record	37
		4.5.6	Example of a DKIM RR	37
		4.5.7	DKIM and DNS	38

		4.5.8	DKIM Operational Considerations	38
		4.5.9	DKIM on the Receiver Side	39
		4.5.10) Issues with Mailing Lists	40
			Considerations for Enterprises When Using Cloud or Contracted E	
			ain-based Message Authentication, Reporting and Conformance	41
		4.6.1	DMARC on the Sender Side	41
		4.6.2	The DMARC DNS Record	42
		4.6.3	Example of DMARC RR's	44
		4.6.4	DMARC on the Receiver Side	45
		4.6.5	Policy and Reporting	46
			Considerations for Agencies When Using Cloud or Contracted Em	
		4.6.7	Mail Forwarding	48
	4.7	Authe	enticating Mail Messages with Digital Signatures	49
		4.7.1	End-to-End Authentication Using S/MIME Digital Signatures	50
	4.8	Reco	mmendation Summary	51
5	Prot	ecting	Email Confidentiality	53
	5.1	Introd	luction	53
	5.2	Email	Transmission Security	53
		5.2.1	TLS Configuration and Use	54
		5.2.2	X.509 Certificates	55
		5.2.3	STARTTLS	59
			SMTP Security via Opportunistic DNS-based Authentication of Names (DANE) Transport Layer Security (TLS)	
		5.2.5	SMTP Strict Transport Security (SMTP STS)	62
		5.2.6	Deployable Enhanced Email Privacy (DEEP)	63
	5.3	Email	Content Security	63
		5.3.1	S/MIME and SMIMEA	63
		5.3.2	OpenPGP and OPENPGPKEY	66
	5.4	Secui	rity Recommendation Summary	67
6	Red	ucing l	Unsolicited Bulk Email	68
	6.1	Introd	luction	68

Trustworthy Email

NIST SP 800-177

6.2	2 Why	an Organization May Want to Reduce Unsolicited Bulk Email	68
6.3	3 Tech	niques to Reduce Unsolicited Bulk Email	68
	6.3.1	Approved/Non-approved Sender Lists	69
	6.3.2	Domain-based Authentication Techniques	70
	6.3.3	Content Filtering	71
6.4	4 User	Education	71
7 En	d User I	Email Security	73
7.	1 Introd	duction	73
7.2	2 Webr	nail Clients	73
7.3	3 Stand	dalone Clients	73
	7.3.1	Sending via SMTP	73
	7.3.2	Receiving via IMAP	74
	7.3.3	Receiving via POP3	74
7.4	4 Mailb	ox Security	75
	7.4.1	Confidentiality of Data in Transit	75
	7.4.2	Confidentiality of Data at Rest	75
7.	5 Secu	rity Recommendation Summary	76
		List of Appendices	
		Acronyms	
• •		References	
B.		Publications	
		Email Protocols	
B.		er Policy Framework (SPF)	
В.		ainKeys Identified Mail (DKIM)	80
B. (D		ain-based Message Authentication, Reporting and Conformance	81
В.	6 Crypt	tography and Public Key Infrastructure (PKI)	81
B.	7 Othe	r	83
		List of Figures	
Fig 2-1:	: Main C	omponents Used for Email	3
Fig 2-2	· Basic S	SMTP Connection Set-up	7

NIST SP 800-177

Fig 4-1: Two models for sending digitally signed mail	50
Fig 5-1: Example of X.509 Certificate	57
Fig 6-1 Inbound email "pipeline" for UBE filtering	68
Fig 6-2 Outbound email "pipeline" for UBE filtering	69
List of Tables	
LIST OF Tables	
Table 2-1: Comparison of S/MIME and OpenPGP operations	12
Table 4-1: SPF Mechanisms	29
Table 4-2: SPF Mechanism Qualifiers	30
Table 4-3: Recommended Cryptographic Key Parameters	35
Table 4-4: DKIM Signature Tag and Value Descriptions	36
Table 4-5: DKIM RR Tag and Value Descriptions	37
Table 4-6: DMARC RR Tag and Value Descriptions	42
Table 4-7: Common relay techniques and their impact on domain-based authenticati	

Trustworthy Email

1 Introduction

1.1 What This Guide Covers

This guide provides recommendations for deploying protocols and technologies that improve the trustworthiness of email. These recommendations reduce the risk of spoofed email being used as an attack vector and reduce the risk of email contents being disclosed to unauthorized parties. These recommendations cover both the email sender and receiver.

Several of the protocols discussed in this guide use technologies beyond the core email protocols and systems. These includes the Domain Name System (DNS), Public Key Infrastructure (PKI) and other core Internet protocols. This guide discusses how these systems can be used to provide security services for email.

1.2 What This Guide Does Not Cover

This guide views email as a service, and thus it does not discuss topics such as individual server hardening, configuration and network planning. These topics are covered in NIST Special Publication 800-45, Version 2 of February 2007, *Guidelines on Electronic Mail Security* [SP800-45]. This guide should be viewed as a companion document to SP 800-45 that provides more updated guidance and recommendations that covers multiple components. This guide attempts to provide a holistic view of email and will only discuss individual system recommendations as examples warrant.

Likewise, this guide does not give specific configuration details for email components. There are a variety of hardware and software components that perform one or multiple email related tasks and it would be impossible to list them all in one guide. This guide will discuss protocols and configuration in an implementation neutral manner and administrators will need to consult their system documentation on how to execute the guidance for their specific implementations.

1.3 Document Structure

The rest of the document is presented in the following manner:

- Section 2: Discusses the core email protocols and the main components such as Mail Transfer Agents (MTA) and Mail User Agents (MUA), and cryptographic email formats.
- Section 3: Discusses the threats against an organization's email service such as phishing, spam and denial of service (DoS).
- **Section 4:** Discusses the protocols and techniques a sending domain can use to authenticate valid email senders for a given domain. This includes protocols such as Sender Policy Framework (SPF), DomainKeys Identified Mail (DKIM) and Domain-based Message and Reporting Conformance (DMARC).

• Section 5: Discusses server-to-server and end-to-end email authentication and confidentiality of message contents. This includes email sent over Transport Layer Security (TLS), Secure Multipurpose Internet Mail Extensions (S/MIME) and OpenPGP.

- Section 6: Discusses technologies to reduce unsolicited and (often) malicious email messages sent to a domain.
- Section 7: Discusses email security as it relates to end users and the final hop between local mail delivery servers and email clients. This includes Internet Message Access Protocol (IMAP), Post Office Protocol (POP3), and techniques for email encryption.

1.4 Conventions Used in this Guide

Throughout this guide, the following format conventions are used to denote special use text:

keyword - The text relates to a protocol keyword or text used as an example.

Security Recommendation: - Denotes a recommendation that administrators should note and account for when deploying the given protocol or security feature.

URLs are also included in the text and references to guide readers to a given website or online tool designed to aid administrators. This is not meant to be an endorsement of the website or any product/service offered by the website publisher. All URLs were considered valid at the time of writing.

2 Elements of Email

2.1 Email Components

There are a number of software components used to produce, send and transfer email. These components can be classified as clients or servers, although some components act as both. Some components are used interactively, and some are completely automated. In addition to the core components, some organizations use special purpose components that provide a specific set of security features. There are also other components used by mail servers when performing operations. These include the Domain Name System (DNS) and other network infrastructure pieces.

Fig 2-1 shows the relationship between the email system components on a network, which are described below in greater detail.

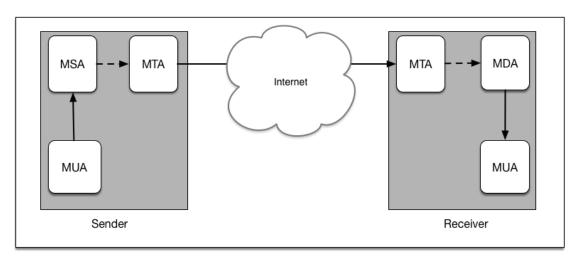


Fig 2-1: Main Components Used for Email

2.1.1 Mail User Agents (MUAs)

Most end users interact with their email system via a Mail User Agent (MUA). A MUA is a software component (or web interface) that allows an end user to compose and send messages and to one or more recipients. A MUA transmits new messages to a server for further processing (either final delivery or transfer to another server). The MUA is also the component used by end users to access a mailbox where in-bound emails have been delivered. MUAs are available for a variety of systems including mobile hosts. The proper secure configuration for an MUA depends on the MUA in question and the system it is running on. Some basic recommendations can be found in Section 7.

MUAs may utilize several protocols to connect to and communicate with email servers, (see Section 2.3.2 below). There may also be other features as well such as a cryptographic interface for producing encrypted and/or digitally signed email.

2.1.2 Mail Transfer Agents (MTAs)

Email is transmitted, in a "store and forward" fashion, across networks via Mail Transfer Agents (MTAs). MTAs communicate using the Simple Mail Transfer Protocol (SMTP) described below and act as both client and server, depending on the situation. For example, an MTA can act as a server when accepting an email message from an end user's MUA, then act as a client in connecting to and transferring the message to the recipient domain's MTA for final delivery.

MTAs can be described with more specialized language that denotes specific functions:

- **Mail Submission Agents (MSA):** An MTA that accepts mail from MUAs and begins the transmission process by sending it to a MTA for further processing. Often the MSA and first-hop MTA is the same process, just fulfilling both roles.
- Mail Delivery Agent (MDA): An MTA that receives mail from an organization's inbound MTA and ultimately places the message in a specific mailbox. Like the MSA, the MDA could be a combined in-bound MTA and MDA component.

Mail servers may also perform various security functions to prevent malicious email from being delivered or include authentication credentials such as digital signatures (see Sender Policy Framework Section 4.5 and DomainKeys Identified Mail (DKIM) Section 4.3). These security functions may be provided by other components that act as lightweight MTAs or these functions may be added to MTAs via filters or patches.

An email message may pass through multiple MTAs before reaching the final recipient. Each MTA in the chain may have its own security policy (which may be uniform within an organization, but may not be uniform) and there is currently no way for a sender to request a particular level of security for the email message.

2.1.3 Special Use Components

In addition to MUAs and MTAs, an organization may use one or more special purpose components for a particular task. These components may provide a security function such as malware filtering, or may provide some business process functionality such as email archiving or content filtering. These components may exchange messages with other parts of the email infrastructure using all or part of the Simple Mail Transfer Protocol (see below) or use another protocol altogether.

Given the variety of components, there is no one single set of configurations for an administrator to deploy, and different organizations have deployed very different email architectures. An administrator should consult the documentation for their given component and their existing site-specific architecture.

2.1.4 Special Considerations for Cloud and Hosted Service Customers

Organizations that outsource their email service (whole or in part) may not have direct access to MTAs or any possible special use components. In cases of Email as a Service (EaaS), the service

provider is responsible for the email infrastructure. Customers of Infrastructure as a Service (IaaS) may have sufficient access privileges to configure their email servers themselves. In either architecture, the enterprise may have complete configuration control over MUAs in use.

2.1.5 Email Server and Related Component Architecture

How an organization architects its email infrastructure is beyond the scope of this document. It is up to the organization and administrators to identify key requirements (availability, security, etc.) and available product or service offerings to meet those requirements. Federal IT administrators also need to take relevant federal IT policies into account when acquiring and deploying email systems.

Guidance for deploying and configuring a MTA for federal agency use exists as NIST SP 800-45 "Guidelines on Electronic Mail Security" [SP800-45]. In addition, the Dept. of Homeland Security (DHS) has produced the "Email Gateway Reference Architecture" [REFARCH] for agencies to use as a guide when setting up or modifying the email infrastructure for an agency.

2.2 Related Components

In addition to MUAs and MTAs, there are other network components used to support the email service for an organization. Most obviously is the physical infrastructure: the cables, wireless access points, routers and switches that make up the network. In addition, there are network components used by email components in the process of completing their tasks. This includes the Domain Name System, Public Key Infrastructure, and network security components that are used by the organization.

2.2.1 Domain Name System

The Domain Name System (DNS) is a global, distributed database and associated lookup protocol. DNS is used to map a piece of information (most commonly a domain name) to an IP address used by a computer system. The DNS is used by MUAs to find MSAs and MTAs to find the IP address of the next-hop server for mail delivery. Sending MTAs query DNS for the Mail Exchange Resource Record (MX RR) of the recipient's domain (the part of an email address to the right of the "@" symbol) in order to find the receiving MTA to contact.

In addition to the "forward" DNS (translate domain names to IP addresses or other data), there is also the "reverse" DNS tree that is used to map IP addresses to their corresponding DNS name, or other data. Traditionally, the reverse tree is used to obtain the domain name for a given client based on the source IP address of the connection, but it is also used as a crude, highly imperfect authentication check. A host compares the forward and reverse DNS trees to check that the remote connection is likely valid and not a potential attacker abusing a valid IP address block. This can be more problematic in IPv6, where even small networks can be assigned very large address blocks. Email anti-abuse consortiums recommend that enterprises should make sure that DNS reverse trees identify the authoritative mail servers for a domain [M3AAWG].

The DNS is also used as the publication method for protocols designed to protect email and combat malicious, spoofed email. Technologies such as Sender Policy Framework (SPF), DomainKeys Identified Mail (DKIM) and other use the DNS to publish policy artifacts or public

keys that can be used by receiving MTAs to validate that a given message originated from the purported sending domain's mail servers. These protocols are discussed in Section 4. In addition, there are new proposals to encode end-user certificates (for S/MIME or OpenPGP) in the DNS using a mailbox as the hostname. These protocols are discussed in Section 5.3.

A third use of the DNS with email is with reputation services. These services provide information about the authenticity of an email based on the purported sending domain or originating IP address. These services do not rely on the anti-spoofing techniques described above but through historical monitoring, domain registration history, and other information sources. These services are often used to combat unsolicited bulk email (i.e. spam) and malicious email that could contain malware or links to subverted websites.

The Domain Name System Security Extensions (DNSSEC) [RFC4033] provides cryptographic security for DNS queries. Without security, DNS can be subjected to a variety of spoofing and man-in-the-middle attacks. Recommendations for deploying DNS in a secure manner are beyond the scope of this document. Readers are directed to NIST SP 800-81 [SP800-81] for recommendations on deploying DNSSEC.

2.2.2 Enterprise Perimeter Security Components

Organizations may utilize security components that do not directly handle email, but may perform operations that affect email transactions. These include network components like firewalls, Intrusion Detection Systems (IDS) and similar malware scanners. These systems may not play any direct role in the sending and delivering of email but may have a significant impact if misconfigured. This could result in legitimate SMTP connections being denied and the failure of valid email to be delivered. Network administrators should take the presence of these systems into consideration when making changes to an organization's email infrastructure. This document makes no specific recommendations regarding these peripheral components.

2.2.3 Public Key Infrastructure (PKIX)

Organizations that send and receive S/MIME or OpenPGP protected messages, as well as those that use TLS, will also need to rely on the certificate infrastructure used with these protocols. The certificate infrastructure does not always require the deployment of a dedicated system, but does require administrator time to obtain, configure and distribute security credentials to endusers.

X.509 certificates can be used to authenticate one (or both) ends of a TLS connection when SMTP runs over TLS (usually MUA to MTA). S/MIME also uses X.509 certificates [RFC5280] to certify and store public keys used to validate digital signatures and encrypt email. The Internet X.509 Public Key Infrastructure Certificate and Certificate Revocation List (CRL) Profile is commonly called PKIX and is specified by [RFC5280]. Certificate Authorities (CA) (or the organization itself) issues X.509 certificates for an individual end-user or enterprise/business role (performed by a person or not) that sends email (for S/MIME). Recommendations for S/MIME protected email are given in Section 5. Recommendations for SMTP over TLS are given in Section 5. Federal agency network administrators should also consult NIST SP 800-57 Part 3 [SP800-57P3] for further guidance on cryptographic parameters and deployment of any PKI components and credentials within an organization.

2.3 Email protocols

There are two types of protocols used in the transmission of email. The first are the protocols used to transfer messages between MTAs and their end users (using MUAs). The second is the protocol used to transfer messages between mail servers.

This guide is not meant to be an in-depth discussion of the protocols used in email. These protocols are discussed here simply for background information.

2.3.1 Simple Mail Transfer Protocol (SMTP)

Email messages are transferred from one mail server to another (or from an MUA to MSA/MTA) using the Simple Mail Transfer Protocol (SMTP). SMTP was originally specified in 1982 in [RFC 821] and has undergone several revisions, the most current being [RFC5321]. SMTP is a text-based client-server protocol where the client (email sender) contacts the server (next-hop MTA) and issues a set of commands to tell the server about the message to be sent, and then transmits the message itself. The majority of these commands are ASCII text messages sent by the client and a resulting return code (also ASCII text) returned by the server. The basic SMTP connection procedure is shown below in Fig 2-2:

```
Client connects to port 25
Server: 220 mx.example.com
Client: HELO mta.example.net
S: 250 Hello mta.example.net, I am glad to meet you
C: MAIL FROM:<alice@example.org>
S: 250 Ok
C: RCPT TO:<bob@example.com>
S: 354 End data with <CR><LF>.<CR><LF>
Client sends message headers and body
C: .
S: 250 Ok: queued as 12345
C: QUIT
S: 221 Bye
Server closes the connection
```

Fig 2-2: Basic SMTP Connection Set-up

In the above, the client initiates the connection using TCP over port 25¹. After the initial connection the client and server perform a series of SMTP transactions to send the message. These transactions take the form of first stating the return address of the message (known as the return path) using the **MAIL** command, then the recipient(s) using the **RCPT** command and ending with the **DATA** command which contains the header and body of the email message. After each command the server responds with either a positive or negative (i.e. error) code.

¹ Although MUAs often use TCP port 587 when submitting email to be sent.

SMTP servers can advertise the availability of options during the initial connection. These extensions are currently defined in [RFC5321]. These options usually deal with the transfer of the actual message and will not be covered in this guide except for the STARTTLS option. This option advertised by the server is used to indicate to the client that Transport Layer Security (TLS) is available. SMTP over TLS allows the email message to be sent over an encrypted channel to protect against monitoring a message in transit. Recommendations for configuring SMTP over TLS are given in Section 5.2.

2.3.2 Mail Access Protocols (POP3, IMAP, MAPI/RPC)

MUAs typically do not use SMTP when retrieving mail from an end-user's mailbox. MUAs use another client-server protocol to retrieve the mail from a server for display on an end-user's host system. These protocols are commonly called Mail Access Protocols and are either Post Office Protocol (POP3) or Internet Message Access Protocol (IMAP). Most modern MUAs support both protocols but an enterprise service may restrict the use of one in favor of a single protocol for ease of administration or other reasons. Recommendations for the secure configuration of these protocols are given in Section 7.

POP version 3 (POP3) [STD35] is the simpler of the two protocols and typically downloads all mail for a user from the server, then deletes the copy on the server, although there is an option to maintain it on the server. POP3 is similar to SMTP, in that the client connects to a port (normally port 110 or port 995 when using TLS) and sends ASCII commands, to which the server responds. When the session is complete, the client terminates the connection. POP3 transactions are normally done in the clear, but an extension is available to do POP3 over TLS using the STLS command, which is very similar to the STARTTLS option in SMTP. Clients may connect initially over port 110 and invoke the STLS command, or alternatively, most servers allow TLS by default connections on port 995.

IMAP [RFC3501] is an alternative to POP3 but includes more built-in features that make it more appealing for enterprise use. IMAP clients can download email messages, but the messages remain on the server. This and the fact that multiple clients can access the same mailbox simultaneously mean that end-users with multiple devices (laptop and smartphone for example), can keep their email synchronized across multiple devices. Like POP3, IMAP also has the ability to secure the connection between a client and a server. Traditionally, IMAP uses port 143 with no encryption. Encrypted IMAP runs over port 993, although modern IMAP servers also support the STARTTLS option on port 143.

In addition to POP3 and IMAP, there are other proprietary protocols in use with certain enterprise email implementations. Microsoft Exchange clients² can use the Messaging Application Programming Interface (MAPI/RPC) to access a mailbox on a Microsoft Exchange server (and some other compatible implementations). Some cloud providers require clients to access their cloud-based mailbox using a web portal as the MUA instead of a dedicated email

² Administrators should consult their implementation's version-specific documentation on the correct security configuration.

client. With the exception of Microsoft's Outlook Web Access, most web portals use IMAP to access the user's mailbox.

2.3.3 Internet Email Addresses

Two distinct email addresses are used when sending an email via SMTP: the SMTP MAIL FROM address and the email header FROM address. The SMTP envelope MAIL FROM (also sometimes referred to as the *RFC5321.From*, or the *return-path* address, or *envelope From:*) is from address used in the client SMTP mail from: command as shown in Fig. 2-2 above. This email address may be altered by a sending MTA and may not always match the email address of the original sender. In the rest of this document, the term *envelope-From:* will be used. The second is the sender email address (sometimes referred to as the *RFC5322.From*). This is the address end-users see in the message header. In the rest of this document, the term *message-From:* will be used to denote this email address. The full details of the syntax and semantics of email addresses are defined in [RFC3696], [RFC5321] and [RFC5322].

Both types of contemporary email addresses consist of a local-part separated from a domain-part (a fully-qualified domain name) by an at-sign ("@") (e.g., local-part@domain-part). Typically, the local-part identifies a user of the mail system or server identified by the domain-part. The semantics of the local-part are not standardized, which occasionally causes confusion among both users and developers.³ The domain-part is typically a fully qualified domain name of the system or service that hosts the user account that is identified by the local-part (e.g., user@example.com).

While the user@example.com is by far the most widely used form of email address, other forms of addresses are sometimes used. For example, the local-part may include "sub-addressing" that typically specifies a specific mailbox/folder within a user account (e.g., user+folder@example.com). Exactly how such local-parts are interpreted can vary across specific mail system implementations. The domain-part can refer to a specific MTA server, the domain of a specific enterprise or email service provider (ESP).

The remainder of this document will use the terms *email-address*, *local-part* and *domain-part* to refer the Internet email addresses and their component parts.

2.4 Email Formats

Email messages may be formatted as plain text or as compound documents containing one or more components and attachments. Modern email systems layer security mechanisms on top of these underlying systems.

2.4.1 Email Message Format: Multi-Purpose Internet Mail Extensions (MIME)

Internet email was originally sent as plain text ASCII messages [RFC2822]. The Multi-purpose

³ For example, on some systems the local-parts local-part, local-part, and local-part+special represent the same mailbox or users, while on other systems they are different.

Internet Mail Extensions (MIME) [RFC2045] [RFC2046] [RFC2047] allows email to contain non-ASCII character sets as well as other non-text message components and attachments. Essentially MIME allows for an email message to be broken into parts, with each part identified by a content type. Typical content types include <code>text/plain</code> (for ASCII text), <code>image/jpeg,text/html</code>, etc. A mail message may contain multiple parts, which themselves may contain multiple parts, allowing MIME-formatted messages to be included as attachments in other MIME-formatted messages. The available types are listed in an IANA registry⁴ for developers, but not all may be understood by all MUAs.

2.4.2 Security in MIME Messages (S/MIME)

The Secure Multi-purpose Internet Mail Extensions (S/MIME) is a set of widely implemented proposed Internet standards for cryptographically securing email [RFC5750] [RFC5751]. S/MIME provides authentication, integrity and non-repudiation (via digital signatures) and confidentiality (via encryption). S/MIME utilizes asymmetric keys for cryptography (i.e. public key cryptography) where the public portion is normally encoded and presented as X.509 digital certificates.

With S/MIME, signing digital signatures and message encryption are two distinct operations: messages can be digitally signed, encrypted, or both digitally signed *and* encrypted (Fig 2-5). Because the process is first to sign and then encrypt, S/MIME is vulnerable to re-encryption attacks⁵; a protection is to include the name of the intended recipient in the encrypted message.

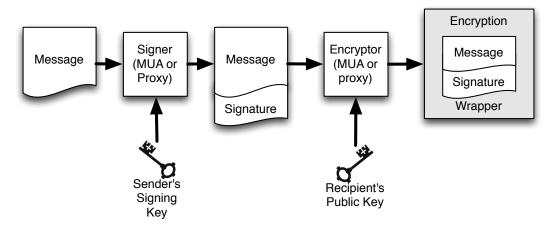


Fig 2-5: S/MIME Messages can be signed, encrypted, or both signed and encrypted

2.4.3 Pretty Good Privacy (PGP/OpenPGP)

OpenPGP [RFC3156] [RFC4880] is an alternative proposed Internet standard for digitally signing and encrypting email. OpenPGP is an adaption of the message format implemented by

⁴ http://www.iana.org/assignments/media-types/media-types.xhtml

⁵ Don Davis. 2001. Defective Sign & Encrypt in S/MIME, PKCS#7, MOSS, PEM, PGP, and XML. In *Proceedings of the General Track: 2001 USENIX Annual Technical Conference*, Yoonho Park (Ed.). USENIX Association, Berkeley, CA, USA, 65-78.

the Pretty Good Privacy (PGP) email encryption system that was first released in 1991. Whereas the PGP formats were never formally specified, OpenPGP specifies open, royalty-free formats for encryption keys, signatures, and messages. Today the most widely used implementation of OpenPGP is Gnu Privacy Guard (gpg)⁶, an open source command-line program that runs on many platforms, with APIs in popular languages such as C, Python and Perl. Most desktop and web-based applications that allow users to send and receive OpenPGP-encrypted mail rely on gpg as the actual cryptographic engine.

OpenPGP provides similar functionality as S/MIME, with three significant differences:

- **Key Certification:** Whereas X.509 certificates are issued by Certificate Authorities (or local agencies that have been delegated authority by a CA to issue certificates), users generate their own OpenPGP public and private keys and then solicit signatures for their public keys from individuals or organizations to which they are known. Whereas X.509 certificates can be signed by a single party, OpenPGP public keys can be signed by any number of parties. Whereas X.509 certificates are trusted if there is a valid PKIX chain to a trusted root, an OpenPGP public key is trusted if it is signed by another OpenPGP public key that is trusted by the recipient. This is called the "Web-of-Trust."
- **Key Distribution:** OpenPGP does not always include the sender's public key with each message, so it may be necessary for recipients of OpenPGP-messages to separately obtain the sender's public key in order to verify the message or respond to the sender with an encrypted message. Many organizations post OpenPGP keys on SSL-protected websites; people who wish to verify digital signatures or send these organizations encrypted mail need to manually download these keys and add them to their OpenPGP clients. Essentially this approach exploits the X.509 certificate infrastructure to certify OpenPGP keys, albeit with a process that requires manual downloading and verification.

OpenPGP keys may also be registered with the OpenPGP "public key servers" (described below). OpenPGP "public key servers" are internet connected systems that maintain a database of PGP public keys organized by email address. Anyone may post a public key to the OpenPGP key servers, and that public key may contain any email address. Some OpenPGP clients can search the key servers for all of the keys that belong to a given email address and download the keys that match. Because there are no access controls on the servers, attackers are free to submit a fraudulent certificate, and it is the responsibility of the person or program that downloads the certificate to validate it.

• **Key and Certificate Revocation:** S/MIME keys are revoked using the PKIX revocation infrastructure of Certificate Revocation Lists [RFC5280] and the Online Certificate Status Protocol (OCSP) [RFC6960]. These protocols allow a certificate to be revoked at any time by the CA. With OpenPGP, in contrast a key is only allowed to be revoked by the key holder, and only with a Key Revocation Certificate. Thus, an OpenPGP user who loses access to a private key has no way to revoke the key if a Key Revocation Certificate

-

⁶ https://www.gnupg.org/

was not prepared in advance. If a Key Revocation Certificate does exist, the certificate can be uploaded to a PGP Key Server, OpenPGP key servers are *generally not checked* by a client that already has a copy of an OpenPGP key. Thus, is it not clear how relying parties learn that an OpenPGP key has been revoked.

The Web-of-Trust is designed to minimize the problems of the key server. After an OpenPGP user downloads *all* of the keys associated with a particular email address, the correct OpenPGP certificate is selected by the signatures that it carries. Because Web-of-Trust supports arbitrary validation geometries, it allows both the top-down certification geometry of X.509 as well as peer-to-peer approaches. However, studies have demonstrated that users find this process confusing [WHITTEN1999], and the Web-of-Trust has not seen widespread adoption.

An alternative way to publish OpenPGP keys using the DNS is described in Section 5.3.2, OpenPGP, although the technique has not yet been widely adopted.

Like S/MIME, among the biggest hurdles of deploying OpenPGP are the need for users to create certificates in advance, the difficulty of obtaining the certificate of another user in order to send an encrypted message, and incorporating this seamlessly into mail clients. However, in OpenPGP this difficulty impacts both digital signatures and encryption, since OpenPGP messages may not include the sender's certificate.

These differences are summarized in Table 2-1.

Table 2-1: Comparison of S/MIME and OpenPGP operations

Action	S/MIME	OpenPGP
Key creation	Users obtain X.509 certificates from employer (e.g. a US Government PIV card [FIPS 201]) or a Certificate Authority	Users make their own public/private key pairs and have them certified by associates.
Certificate Verification	PKIX: Certificates are verified using trusted roots that are installed on the end user's computer.	Web-of-Trust: Keys can be signed by any number of certifiers. Users base their trust decisions on whether or not they "trust" the keys that were used to sign the key.
Certificate Revocation	Certificates can be revoked by the CA or Issuer. Methods exist to publish revoked status of key (e.g. Certificate Revocation List, etc.).	Certificates can only be revoked by the public key's owner. Few options to signal key revocation and no uniform way for clients to see that a key has been revoked.
Obtaining public keys	Querying an LDAP server or exchanging digitally signed	PGP public key server or out- of-band mechanisms (e.g.

email messages.	posting a public key on a web
	page.)

2.5 Secure Web-Mail Solutions

Whereas S/MIME and OpenPGP provide a security overlay for traditional Internet email, some organizations have adopted secure web-mail systems as an alternative approach for sending encrypted e-mail messages between users. Secure web-mail systems can protect email messages solely with host-based security, or they can implement a cryptographic layer using S/MIME, OpenPGP, or other algorithms, such as the Boneh-Franklin (BF) and Boneh-Boyen (BB1) Identity-Based Encryption (IBE) algorithms [RFC5091] [RFC5408] [RFC5409].

Secure webmail systems can perform message decryption at the web server or on the end-users client. In general, these systems are less secure than end-to-end systems because the private key is under the control of the web server, which also has access to the encrypted message. These systems cannot guarantee non-repudiation, since the server has direct access to the signing key.

An exception is webmail-based systems that employ client-side software to make use of a private key stored at the client—for example, a webmail plug-in that allows the web browser to make use of a private key stored in a FIPS-201 compliant smartcard. In these cases, the message is decrypted and displayed at the client, and the server does not access the decrypted text of the message.

3 Security Threats to an Email Service

The security threats to email service discussed in this section are related to canonical functions of the service such as: message submission (at the sender end), message transmission (transfer) and message delivery (at the recipient end).

Threats to the core email infrastructure functions can be classified as follows:

- **Integrity-related threats to the email system,** which could result in unauthorized access to an enterprises' email system, or spoofed email used to initiate an attack.
- Confidentiality-related threats to email, which could result in unauthorized disclosure of sensitive information.
- Availability-related threats to the email system, which could prevent end users from being able to send or receive email.

The security threats due to insufficiency of core security functions are not covered. These include threats to support infrastructure such as network components and firewalls, host OS and system threats, and potential attacks due to lax security policy at the end user or administrator level (e.g., poor password choices). Threats directed to these components and recommendations for enterprise security policies are found in other documents.

3.1 Integrity-related Threats

Integrity in the context of an email service assumes multiple dimensions. Each dimension can be the source of one or more integrity-related threats:

- Unauthorized email senders within an organization's IP address block
- Unauthorized email receivers within an organization's IP address block
- Unauthorized email messages from a valid DNS domain
- Tampering/Modification of email content from a valid DNS domain
- DNS Cache Poisoning
- Phishing and spear phishing

3.1.1 Unauthorized Email Senders within an organization's IP address block

An unauthorized email sender is some MSA or MTA that sends email messages that appear to be from a user in a specific domain (e.g. **user@example.com**), but is not identified as a legitimate mail sender by the organization that runs the domain.

The main risk that an unauthorized email sender may pose to an enterprise is that a sender may be sending malicious email and using the enterprise's IP address block and reputation to avoid anti-spam filters. A related risk is that the sender may be sending emails that present themselves as legitimate communications from the enterprise itself.

There are many scenarios that might result in an unauthorized email sender:

• Malware present on an employee's laptop may be sending out email without the employee's knowledge.

- An employee (or intruder) may configure and operate a mail server without authorization.
- A device such as a photocopier or an embedded system may contain a mail sender that is sending mail without anyone's knowledge.

One way to mitigate the risk of unauthorized senders is for the enterprise to block outbound port 25 (used by SMTP) for all hosts except those authorized to send mail. In addition, domains can deploy the sender authentication mechanism described in Section 4.3 (Sender Policy Framework (SPF)), using which senders can assert the IP addresses of the authorized MTAs for their domain using a DNS Resource Record.

Security Recommendation 3-1: To mitigate the risk of unauthorized sender, an enterprise administrator should block outbound port 25 (except for authorized mail senders) and look to deploy firewall or intrusion detection systems (IDS) that can alert the administrator when an unauthorized host is sending mail via SMTP to the Internet.

The proliferation of virtualization greatly increases the risk that an unauthorized virtual server running on a virtual machines (VMs) within a particular enterprise might send email. This is because many VMs are configured by default to run email servers (MTAs), and many VM hypervisors use network address translation (NAT) to share a single IP address between multiple VMs. Thus, a VM that is unauthorized to send email may share an IP address with a legitimate email sender. To prevent such a situation, ensure that VMs that are authorized mail senders and those VMs that are not authorized, do not share the same set of outbound IP addresses. An easy way to do this is assigning these VMs to different NAT instances. Alternatively, internal firewall rules can be used to block outbound port 25 for VMs that are not authorized to send outbound email.

Security Recommendation 3-2: Systems that are not involved in the organization's email infrastructure should be configured to not run Mail Transfer Agents (MTAs). Internal systems that need to send mail should be configured to use a trusted internal MSA.

3.1.2 Unauthorized Email Receiver within an Organization's IP Address Block

Unauthorized mail receivers are a risk to the enterprise IT security posture because they may be an entry point for malicious email. If the enterprise email administrator does not know of the unauthorized email receiver, they cannot guarantee the server is secure and provides the appropriate mail handling rules for the enterprise such as scanning for malicious links/code, filtering spam, etc. This could allow malware to bypass the enterprise perimeter defenses and enter the local network undetected.

Security Recommendation 3-3: To mitigate the risk of unauthorized receivers, an enterprise administrator should block inbound port 25 and look to deploy firewall or intrusion detection systems (IDS) that can alert the administrator when an unauthorized host is accepting mail via SMTP from the Internet.

3.1.3 Unauthorized Email Messages from a Valid DNS Domain (Address Spoofing)

Just as organizations face the risk of unauthorized email senders, they also face the risk that they might receive email from an unauthorized sender. This is sometimes called "spoofing," especially when one group or individual sends mail that appears to come from another. In a spoofing attack, the adversary spoofs messages using another (sometimes even non-existent) user's email address.

For example, an attacker sends emails that purport to come from user@example.com, when in fact the email messages are being sent from a compromised home router. Spoofing the message-From: address is trivial, as the SMTP protocol [RFC2821] allows clients to set any message-From: address. Alternatively, the adversary can simply configure a MUA with the name and email address of the spoofed user and send emails to an open SMTP relay (see [RFC2505] for a discussion of open relays).

The same malicious configuration activity can be used to configure and use wrong misleading or malicious display names. When a display name that creates a degree of trust such as "Administrator" shows up on the email received at the recipient's end, it might make the recipient reveal some sensitive information which the recipient will would not normally do. Thus the spoofing threat/attack also has a social engineering aspect dimension as well.

Section 4 discusses a variety of countermeasures for this type of threat. The first line of defense is to deploy domain-based authentication mechanisms (see Section 4). These mechanisms can be used to alert or block email that was sent using a spoofed domain. Another end-to-end authentication technique is to use digital signatures to provide integrity for message content and since the issue here is the email address of the sender, the digital signature used should cover the header portion of the email message that contains the address of the sender.

3.1.4 Tampering/Modification of Email Content

The content of an email message, just like any other message content traveling over the Internet, is liable to be altered in transit. Hence the content of the received email may not be the same as what the sender originally composed. The countermeasure for this threat is for the sender to digitally sign the message, attach the signature to the plaintext message and for the receiver to verify the signature.

There are several solutions available to mitigate this risk by either encrypting the transmission of email messages between servers using Transport Layer Security (TLS) for SMTP or using an end-to-end solution to digitally sign email between initial sender and final receiver. Recommendations for using TLS with SMTP are discussed in Section 5.2.1 and end-to-end email encryption protocols are discussed in Section 4.6. The use of digital signatures within the S/MIME and OpenPGP protocols is described in section 5.3.

3.1.5 DNS Cache Poisoning

Email systems rely on DNS for many functions. Some of them are:

• The sending MTA uses the DNS to find the IP address of the next-hop email server (assuming the To: address is not a local mailbox).

• The recipient email server (if domain based email authentication is supported) uses the DNS to look for appropriate records in the sending DNS domain either to authenticate the sending email server (using SPF) or to authenticate an email message for its origin domain (using DKIM). See Section 5 for details domain based authentication mechanisms.

There are risks to using the DNS as a publication mechanism for authenticating email. First, those highly motivated to conduct phishing/spam campaigns, may attempt to spoof a given domain's DNS-based email authentication mechanisms in order to continue to deliver spoofed email masquerading as the domain in question. The second risk is that an attacker would spoof a domain's DNS-based authentication mechanisms in order to disrupt legitimate email from the source domain. For example, maliciously spoofing the SPF record of authorized mail relays, to exclude the domains legitimate MTAs, could result in all legitimate email from the target domain being dropped by other MTAs. Lastly, a resolver whose cache has been poisoned can potentially return the IP address desired by an attacker, rather than the legitimate IP address of a queried domain name. In theory, this allows email messages to be redirected or intercepted.

Another impact of a DNS server with a poisoned cache as well as a compromised web server is that the users are redirected to a malicious server/address when attempting to visit a legitimate web site. If this phenomenon occurs due to a compromised web server, it is termed as *pharming*. Although the visit to a legitimate web site can occur by clicking on a link in a received email, this use case has no direct relevance to integrity of an email service and hence is outside the scope of this document.

As far as DNS cache poisoning is concerned, DNSSEC security extension [RFC4033] [RFC4034] [RFC4035] can provide protection from these kind of attacks since it ensures the integrity of DNS resolution through an authentication chain from the root to the target domain of the original DNS query. However, even the presence of a single non-DNSSEC aware server in the chain can compromise the integrity of the DNS resolution.

3.1.6 Phishing and Spear Phishing

Phishing is the process of illegal collection of private/sensitive information using a spoofed email as the means. This is done with the intention of committing identity theft, gaining access to credit cards and bank accounts of the victim etc. Adversaries use a variety of tactics to make the recipient of the email into believing that they have received the phishing email from a legitimate user or a legitimate domain, including:

• Using a message-From: address that looks very close to one of the legitimate addresses the user is familiar with or from someone claiming to be an authority (IT administrator, manager, etc.).

• Using the email's content to present to the recipient an alarm, a financial lure, or otherwise attractive situation, that either makes the recipient panic or tempts the recipient into taking an action or providing requested information.

• Sending the email from an email using a legitimate account holder's software or credentials, typically using a bot that has taken control of the email client or malware that has stolen the user's credentials (described in detail in Section 3.3.1 below)

As part of the email message, the recipient may usually be asked to click on a link to what appears like a legitimate website, but in fact is a URL that will take the recipient into a spoofed website set up by the adversary. If the recipient clicks on the embedded URL, the victim often finds that the sign-in page, logos and graphics are identical to the legitimate website in the adversary-controlled website, thereby creating the trust necessary to make the recipient submit the required information such as user ID and the password. Some attackers use web pages to deliver malware directly to the victim's web browser.

In many instances, the phishing emails are generated in thousands without focus on profile of the victims. Hence they will have a generic greeting such as "Dear Member", "Dear Customer" etc. A variant of phishing is *spear phishing* where the adversary is aware of, and specific about, the victim's profile. More than a generic phishing email, a spear phishing email makes use of more context information to make users believe that they are interacting with a legitimate source. For example, a spear phishing email may appear to relate to some specific item of personal importance or a relevant matter at the organization –for instance, discussing payroll discrepancies or a legal matter. As in phishing, the ultimate motive is the same – to lure the recipient to an adversary-controlled website masquerading as a legitimate website to collect sensitive information about the victim or attack the victim's computer.

There are two minor variations of phishing: *clone phishing* and *whaling*. Clone phishing is the process of cloning an email from a legitimate user carrying an attachment or link and then replacing the link or attachment alone with a malicious version and then sending altered email from an email address spoofed to appear to come from the original sender (carrying the pretext of re-sending or sending an updated version). Whaling is a type of phishing specifically targeted against high profile targets so that the resulting damage carries more publicity and/or financial rewards for the perpetrator is more.

The most common countermeasures used against phishing are domain-based checks such as SPF, DKIM and DMARC (see Section 4). More elaborate is to design anti-phishing filters that can detect text commonly used in phishing emails, recovering hidden text in images, intelligent word recognition – detecting cursive, hand-written, rotated or distorted texts as well as the ability to detect texts on colored backgrounds. While these techniques will not prevent malicious email sent using compromised legitimate accounts, they can be used to reduce malicious email sent from spoofed domains or spoofed "From:" addresses.

3.2 Confidentiality-related Threats

A confidentiality-related threat occurs when the data stream containing email messages with sensitive information are accessible to an adversary. The type of attack that underlies this threat

can be passive since the adversary has only requires read access but not write access to the email data being transmitted. There are two variations of this type of attack include:

- The adversary may have access to the packets that make up the email message as they move
 over a network. This access may come in the form of a passive wiretapping or eavesdropping
 attack.
- Software may be installed on a MTA that makes copies of email messages and delivers them
 to the adversary. For example, the adversary may have modified the target's email account so
 that a copy of every received message is forwarded to an email address outside the
 organization.

Encryption is the best defense against eavesdropping attacks. Encrypting the email messages either between MTAs (using TLS as described in Section 5) can thwart attacks involving packet interception. End-to-end encryption (described in Section 5.3) can protect against both eavesdropping attacks as well as MTA software compromise.

A second form of passive attack is a traffic analysis attack. In this scenario, the adversary is not able to directly interpret the contents of an email message, mostly due to the fact that the message is encrypted. However, since inference of information is still possible in certain circumstances (depending upon interaction or transaction context) from the observation of external traffic characteristics (volume and frequency of traffic between any two entities) and hence the occurrence of this type of attack constitutes a confidentiality threat.

Although the impact of traffic analysis is limited in scope, it is much easier to perform this attack in practice—especially if part of the email transmission media uses a wireless network, if packets are sent over a shared network, or if the adversary has the ability to run network management or monitoring tools against the victim's network. TLS encryption provides some protection against traffic analysis attacks, as the attacker is prevented from seeing any message headers. End-to-end email encryption protocols do not protect message headers, as the headers are needed for delivery to the destination mailbox. Thus, organizations may wish to employ both kinds of encryption to secure email from confidentiality threats.

3.3 Availability-related Threats

An availability threat exists in the email infrastructure (or for that matter any IT infrastructure), when potential events occur that prevents the resources of the infrastructure from functioning according to their intended purpose. The following availability-related threats exist in an email infrastructure.

- Email Bombing
- Unsolicited Bulk Email (UBE) also called "Spam"
- Availability of email servers

3.3.1 Email Bombing

Email bombing is a type of attack that involves sending several thousands of identical messages to a particular mailbox in order to cause overflow. These can be many large messages or a very large number of small messages. Such a mailbox will either become unusable for the legitimate email account holder to access. No new messages can be delivered and the sender receives an error asking to resend the message. In some instances, the mail server may also crash.

The motive for Email bombing is denial of service (DoS) attack. A DoS attack by definition either prevents authorized access to resources or causes delay (e.g., long response times) of time-critical operations. Hence email bombing is a major availability threat to an email system since it can potentially consume substantial Internet bandwidth as well as storage space in the message stores of recipients. An email bombing attack can be launched in several ways.

There are many ways to perpetrate an email bombing attack, including:

- An adversary can employ any (anonymous) email account to constantly bombard the victim's email account with arbitrary messages (that may contain very long large attachments).
- If an adversary controls an MTA, the adversary can run a program that automatically composes and transmits messages.
- An adversary can post a controversial or significant official statement to a large audience (e.g., a social network) using the victim's return email address. Humans will read the message and respond with individually crafted messages that may be very hard to filter with automated techniques. The responses to this posting will eventually flood the victim's email account.
- An adversary may subscribe the victim's email address to many mailing lists ("listservers").
 The generated messages are then sent to the victim, until the victim's email address is unsubscribed from those lists.

Possible countermeasures for protection against Email bombing are: (a) Use filters that are based on the logic of filtering identical messages that are received within a chosen short span of time and (b) configuring email receivers to block messages beyond a certain size and/or attachments that exceed a certain size.

3.3.2 Unsolicited Bulk Email (Spam)

Spam is the internet slang for unsolicited bulk email (UBE). Spam refers to indiscriminately sent messages that are unsolicited, unwanted, irrelevant and/or inappropriate, such as commercial advertising in mass quantities. Thus spam, generally, is not targeted towards a particular email receiver or domain. However, when the volume of spam coming into a particular email domain exceeds a certain threshold, it has availability implications since it results in increased network traffic and storage space for message stores. Spam that looks for random gullible victims or targets particular users or groups of users with malicious intent (gathering sensitive information for physical harm or for committing financial fraud) is called phishing. From the above discussion of email bombing attacks, it should be clear that spam can sometimes be a type of email bombing.

Protecting the email infrastructure against spam is a challenging problem. This is due to the fact that the two types of techniques currently used to combat spam have limitations. See Section 6 for a more detailed discussion of unsolicited bulk email.

3.3.3 Availability of Email Servers

The email infrastructure just like any other IT infrastructure should provide for fault tolerance and avoid single points of failure. A domain with only a single email server or a domain with multiple email servers, but all located in a single IP subnet is likely to encounter availability problems either due to software glitches in MTA, hardware maintenance issues or local data center network problems. The typical measures for ensuring high availability of email as a service are: (a) Multiple MTAs with placement based on the email traffic load encountered by the enterprise; and, (b) Distribution of email servers in different network segments or even physical locations.

3.4 Summary of Threats and Mitigations

A summary of the email related threats to an enterprise is given in Table 3-1. This includes threats to both the email the receiver and the purported sender - often spoofed, and who may not be aware an email was sent using their domain. Mitigations are listed in the final column to reduce the risk of the attack being successful, or to prevent them.

Table 3-1 Email-based Threats and Mitigations:

Threat	Impact on Purported Sender	Impact on Receiver	Mitigation
Email sent by unauthorized MTA in enterprise (e.g. malware botnet)	Loss of reputation, valid email from enterprise may be blocked as possible spam/phishing attack.	UBE and/or email containing malicious links may be delivered into user inboxes	Deployment of domain-based authentication techniques (see Section 4). Use of digital signatures over email (see Section 6). Blocking outbound port 25 for all nonmail sending hosts.
Email message sent using spoofed or unregistered sending domain	Loss of reputation, valid email from enterprise may be blocked as possible spam/phishing attack.	UBE and/or email containing malicious links may be delivered into user inboxes	Deployment of domain-based authentication techniques (see Section 4). Use of digital signatures over email (see Section 6).

Threat	Impact on Purported Sender	Impact on Receiver	Mitigation
Email message sent using forged sending address or email address (i.e. phishing, spear phishing)	Loss of reputation, valid email from enterprise may be blocked as possible spam/phishing attack.	UBE and/or email containing malicious links may be delivered. Users may inadvertently divulge sensitive information or PII.	Deployment of domain-based authentication techniques (see Section 4). Use of digital signatures over email (see Section 6). DNS Blacklists (see Section 7).
Email modified in transit	Leak of sensitive information or PII.	Leak of sensitive information, altered message may contain malicious information	Use of TLS to encrypt email transfer between servers (see Section 5). Use of end-to-end email encryption (see Section 7). Use of DMKIM to identify message mods (see Section 4.5).
Disclosure of sensitive information (e.g. PII) via monitoring and capturing of email traffic	Leak of sensitive information or PII.	Leak of sensitive information, altered message may contain malicious information	Use of TLS to encrypt email transfer between servers (see Section 5). Use of end-to-end email encryption (see Section 7).
Disclosure of metadata of email messages	Possible privacy violation	Possible privacy violation	Use of TLS to encrypt email transfer between servers (see Section 5).
Unsolicited Bulk Email (i.e. spam)	None, unless purported sender is spoofed.	UBE and/or email containing malicious links may be delivered into user inboxes	Techniques to address UBE (see Section 7).
DoS/DDoS attack against an enterprises' email servers	Inability to send email.	Inability to receive email.	Multiple mail servers, use of cloud-based email providers. DNS Blacklists (see Section 7).

Threat	Impact on Purported Sender	Impact on Receiver	Mitigation
Email containing links to malicious site or malware.	None, unless purported sending domain spoofed.	Potential malware installed on enterprise systems.	Techniques to address UBE (Section 7). "Detonation chambers" to open links/attachments for malware scanning before delivery.

3.5 Security Recommendations Summary

Security Recommendation 3-1: To mitigate the risk of unauthorized sender, an enterprise administrator should block outbound port 25 (except for authorized mail senders) and look to deploy firewall or intrusion detection systems (IDS) that can alert the administrator when an unauthorized host is sending mail via SMTP to the Internet.

Security Recommendation 3-2: Systems that are not involved in the organization's email infrastructure should not be configured to run Mail Transfer Agents (MTAs). Internal systems that need to send mail should be configured to use a trusted internal MSA.

Security Recommendation 3-3: To mitigate the risk of unauthorized receivers, an enterprise administrator should block inbound port 25 and look to deploy firewall or intrusion detection systems (IDS) that can alert the administrator when an unauthorized host is accepting mail via SMTP from the Internet.

4 Authenticating a Sending Domain and Individual Mail Messages

4.1 Introduction

RFC 5322 defines the Internet Message Format (IMF) for delivery over the Simple Mail Transfer Protocol (SMTP) [RFC5321], but in its original state any sender can write any envelope-From: address in the header (see Section 2.3.3). This envelope-From: address can however be overridden by malicious senders or enterprise mail administrators, who may have organizational reasons to rewrite the header, and so both [RFC 5321] and [RFC 5322] defined From: addresses can be aligned to some arbitrary form not intrinsically associated with the originating IP address. In addition, any man in the middle attack can modify a header or data content. New protocols were developed to detect these envelope-From: and message-From: address spoofing or modifications.

Sender Policy Framework (SPF) [RFC4408] uses the Domain Name System (DNS) to allow domain owners to create records that associate the envelope-From: address domain name with one or more IP address blocks used by authorized MSAs. It is a simple matter for a receiving MTA to check a SPF TXT record in the DNS to confirm the purported sender of a message to the listed approved sending MTA is indeed authorized to transmit email messages for the domain listed in the envelope-From: address. Mail messages that do not pass this check may be marked, quarantined or rejected. SPF is described in subsection 4.4 below.

The DomainKeys Identified Mail (DKIM) [RFC6376] protocol allows a sending MTA to digitally sign selected headers and the body of the message with a RSA signature and include the signature in a DKIM header that is attached to the message prior to transmission. The DKIM signature header field includes a selector, which the receiver can use to retrieve the public key from a record in the DNS to validate the DKIM signature over the message. So, validating the signature assures the receiver that the message has not been modified in transit – other than additional headers added by MTAs en route which are ignored during the validation. Use of DKIM also ties the email message to the domain storing the public key, regardless of the From: address (which could be different). DKIM is detailed in subsection 4.5.

Deploying SPF and DKIM may curb illicit activity against a sending domain, but the sender gets no indication of the extent of the beneficial (or otherwise) effects of these policies. Sending domain owners may choose to construct pairwise agreements with selected recipients to manually gather feedback, but this is not a scalable solution. The Domain-based Message Authentication, Reporting and Conformance protocol (DMARC) [RFC7489] institutes such a feedback mechanism, to let sending domain owners know the proportionate effectiveness of their SPF and DKIM policies, and to signal to receivers what action should be taken in various individual and bulk attack scenarios. After setting a policy to advise receivers to deliver, quarantine or reject messages that fail both SPF and DKIM, Email receivers then return DMARC aggregate and/or failure reports of email dispositions to the domain owner, who can review the results and potentially refine the policy. DMARC is described in subsection 4.6.

While DMARC can do a lot to curb spoofing and phishing (Section 3.1.6 above), it does need careful configuration. Intermediaries that forward mail have many legitimate reasons to rewrite headers, usually related to legitimate activities such as operating mailing lists, mail groups, and

end-user mail forwarding. It should be noted that mail server forwarding changes the source IP address, and without rewriting the envelope-From: field, this can make SPF checks fail. On the other hand, header rewriting, or adding a footer to mail content, may cause the DKIM signature to fail. Both of these interventions can cause problems for DKIM validation and for message delivery. Subsection 4.6 expands on the problems of mail forwarding, and its mitigations.

SPF, DKIM and DMARC authenticate that the sending MTA is an authorized, legitimate sender of email messages for the domain-part of the envelope-From: (and message-From: for DMARC) address, but these technologies do not verify that the email message is from a specific individual or logical account. That kind of assurance is provided by end-to-end security mechanisms such as S/MIME (or OpenPGP). The DKIM and S/MIME/OpenPGP signature standards are not-interfering: DKIM signatures go in the email header, while S/MIME/OpenPGP signatures are carried as MIME body parts. The signatures are also complementary: a message is typically signed by S/MIME or OpenPGP immediately after it is composed, typically by the sender's MUA, and the DKIM signature is added after the message passes through the sender's MSA or MTA.

The interrelation of SPF, DKIM, DMARC, and S/MIME signatures are shown in the Figure 4-1 below:

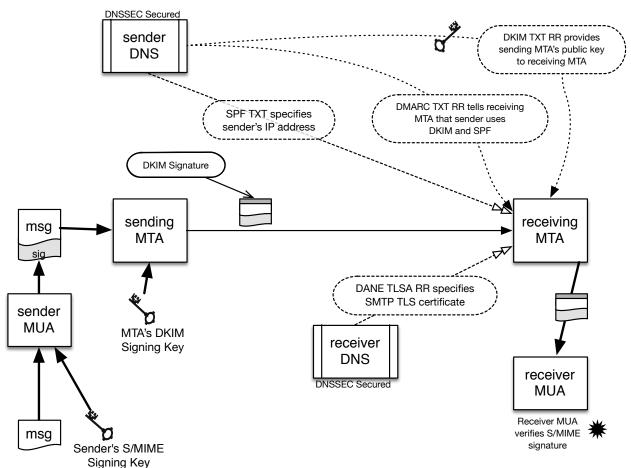


Figure 4-1: the interrelationship of DNSSEC, SPF, DKIM, DMARC and S/MIME for assuring message authenticity and integrity.

4.2 Visibility to End Users

As mentioned above, the domain-based authentication protocols discussed in this section were designed with MTAs in mind. There was thought to be no need for information passed to the end recipient of the email. The results of SPF and DKIM checks are not normally visible in MUA components unless the end user views the message headers directly (and knows how to interpret them). This information may be useful to some end users who wish to filter messages based on these authentication results. [RFC7601] specifics how an MTA/MDA can add a new header to a message upon receipt that provides status information about any authentication checks done by the receiving MTA. Some MUAs make use of this information to provide visual cues (an icon, text color, etc.) to end users that this message passed the MTAs checks and was deemed valid. This does not explicitly mean that the email contents are authentic or valid, just that the email passed the various domain-based checks performed by the receiving MTA.

Email administrators should be aware if the MUAs used in their enterprise can interpret and show results of the authentication headers to end users. Email administrators should educate end users about what the results mean when evaluating potential phishing/spam email as well as not assuming positive results means they have a completely secure channel.

4.3 Requirements for Using Domain-based Authentication Techniques for Federal Systems

As of the time of writing of this guidance document, the DHS Federal Network Resilience division (FNR) has called out the use of domain-based authentication techniques for email as part of the FY16 FISMA metrics [FISMAMET] for anti-phishing defenses. This includes the techniques discussed below. This section gives best-common-practice guidance of the domain-based authentication techniques listed (but not described) in [FISMAMET]. This document does not extend those requirements in anyway, but gives guidance on how to meet existing requirements.

4.4 Sender Policy Framework (SPF)

Sender Policy Framework (SPF) is a standardized way for the domain of the envelope-From: address to identify and assert the mail originators (i.e. mail senders) for a given domain. The sending domain does this by placing a specially formatted Text Resource Record (TXT RR) in the DNS database for the domain. The idea is that a receiving MTA can check the IP address of the connecting MTA against the purported sending domain (the domain-part of the envelope-From: address) and see if the domain vouches for the sending MTA. The receiving MTA does this by sending a DNS query to the purported sending domain for the list of valid senders.

SPF was designed to address phishing and spam being sent by unauthorized senders (i.e. botnets). SPF does not stop all spam, in that spam email being sent from a domain that asserts its sending MTAs via an SPF record will pass all SPF checks. That is, a spammer can send email using an envelope-From: address using a domain that the spammer controls, and that email will not result in a failed SPF check. SPF checks fail when mail is received from a sending MTA other than those listed as approved senders for the envelope-From: domain. For example, an infected botnet of hosts in an enterprise may be sending spam on its own (i.e. not through the enterprises outgoing SMTP server), but those spam messages would be detected as the infected

hosts would not be listed as valid senders for the enterprise domain, and would fail SPF checks. See [HERZBERG2009] for a detailed review of SPF and its effectiveness.

4.4.1 Background

SPF works by comparing the sender's IP address (IPv4 or IPv6, depending on the transport used to deliver the message) with the policy encoded in any SPF record found at the sending domain. That is, the domain-part of the envelope-From: address. This means that SPF checks can actually be applied before the bulk of the message is received from the sender. For example, in Fig 4-1, the sender with IP address 192.168.0.1 uses the envelope MAIL FROM: tag as alice@example.org even though the message header is alice.sender@example.net. The receiver queries for the SPF RR for example.org and checks if the IP address is listed as a valid sender. If it is, or the SPF record is not found, the message is processed as usual. If not, the receiver may mark the message as a potential attack, quarantine it for further (possibly administrator) analysis or reject the message, depending on the SPF policy and/or the policy discovered in any associated DMARC record (see subsection 4.5, below) for example.org.

```
Client connects to port 25
Server: 220 mx.example.com
Client: HELO mta.example.net
S: 250 Hello mta.example.net, I am glad to meet you
C: MAIL FROM:<alice@example.org>
S: 250 Ok
C: RCPT TO:<bob@example.com>
S: 354 End data with <CR><LF>.<CR><LF>
C: To: bob@example.org
From: alice.sender@example.net
Date: Today
Subject: Meeting today
...
```

Fig 4-1: SMTP envelope header vs. message header

Because of the nature of DNS (which SPF uses for publication) an SPF policy is tied to one domain. That is, <code>@example.org</code> and <code>@sub.example.org</code> are considered separate domains just like <code>@example.net</code> and all three need their own SPF records. This complicates things for organizations that have several domains and subdomains that may (or may not) send mail. There is a way to publish a centralized SPF policy for a collection of domains using the <code>include:</code> tag (see Sec 4.2.2.2 below)

SPF was first specified in [RFC4408] as an experimental protocol, since at the same time other, similar proposals were also being considered. Over time however, SPF became widely deployed and was finalized in [RFC7208] (and its updates). The changes between the final version and the original version are mostly minor, and those that base their deployments on the experimental version are still understood by clients that implement the final version. The most significant difference is that the final specification no longer calls for the use of a specialized RRType (simply called a SPF RR) and instead calls for the sender policy to be encoded in a TXT

Resource Record, in part because it proved too difficult to universally upgrade legacy DNS systems to accept a new RRType. Older clients may still look for the SPF RR, but the majority will fall back and ask for a TXT RR if it fails to find the special SPF RR. *Resolution of the Sender Policy Framework (SPF) and Sender ID Experiments* [RFC6686] presents the evidence that was used to justify the abandonment of the SPF RR.

SPF was first called out as a recommended technology for federal agency deployment in 2011 [SPF1]. It is seen as a way to reduce the risk of phishing email being delivered and used as to install malware inside an agency's network. Since it is relatively easy to check using the DNS, SPF is seen as a useful layer of email checks.

4.4.2 SPF on the Sender Side

Deploying SPF for a sending domain is fairly straightforward. It does not even require SPF aware code in mail servers, as receivers, not senders, perform the SPF processing. The only necessary actions are identifying IP addresses or ranges of permitted sending hosts for a given domain, and adding that information in the DNS as a new resource record.

4.4.2.1 Identifying Permitted Senders for a Domain and Setting the Policy

The first step in deploying SPF for a sending domain is to identify all the hosts that send email out of the domain (i.e. SMTP servers that are tasked with being email gateways to the Internet). This can be hard to do because:

- There may be mail-sending SMTP servers within sub-units of the organization that are not known to higher-level management.
- There may be other organizations that send mail on behalf of the organization (such as email marketing firms or legitimate bulk-mailers).
- Individuals who work remotely for the organization may send mail using their organization's email address but a local mail relay.

If the senders cannot be listed with certainty, the SPF policy can indicate that receivers should not necessarily reject messages that fail SPF checks by using the '-' or '?' mechanisms, rather than the '-' mechanism (see 4.3.2.2 below) in the SPF TXT record.

Note: Deployment of DMARC [RFC7489] (discussed below) allows for reporting SPF check results back to sending domain owners, which allows senders to modify and improve their policy to minimize improper rejections.

4.4.2.2 Forming the SPF Resource Record

Once all the outgoing senders are identified, the appropriate policy can be encoded and put into the domain database. The SPF syntax is fairly rich and can express complex relationships between senders. Not only can entities be identified and called out, but the SPF statement can also request what emphasis should be placed on each test.

SPF statements are encoded in ASCII text (as they are stored in DNS TXT resource records) and checks are processed in left to right order. Every statement begins with **v=spf1** to indicate that

this is an SPF (version 1) statement⁷.

Other mechanisms are listed in Table 4-1:

Table 4-1: SPF Mechanisms

Tag	Description
ip4:	Specifies an IPv4 address or range of addresses that are authorized senders for a domain.
ip6 :	Specifies an IPv6 address or range of addresses that are authorized senders for a domain.
a	Asserts that the IP address listed in the domain's primary A RR is authored to send mail.
mx	Asserts that the listed hosts for the MX RR's are also valid senders for the domain.
include:	Lists another domain where the receiver should look for an SPF RR for further senders. This can be useful for large organizations with many domains or sub-domains that have a single set of shared senders. The include: mechanism is recursive, in that the SPF check in the record found is tested in its entirety before proceeding. It is not simply a concatenation of the checks.
all	Matches every IP address that has not otherwise been matched.

Each mechanism in the string is separated by whitespace. In addition, there are qualifiers that can be used for each mechanism (Table 4-2):

_

⁷ Note that there is a technology called SenderID that uses "v=spf2.0", but it is not an updated version of SPF, but a different protocol, not recommended in these guidelines.

Table 4-2: SPF Mechanism Qualifiers

Qualifier	Description
+	The given mechanism check must pass. This is the default mechanism and does not need to be explicitly listed.
-	The given mechanism is not allowed to send email on behalf of the domain.
~	The given mechanism is in transition and if an email is seen from the listed host/IP address, that it should be accepted but marked for closer inspection.
?	The SPF RR explicitly states nothing about the mechanism. In this case, the default behavior is to accept the email. (This makes it equivalent to '+' unless some sort of discrete or aggregate message review is conducted).

There are other mechanisms available as well that are not listed here. Administrators interested in seeing the full depth of the SPF syntax are encouraged to read the full specification in [RFC7208]. To aid administrators, there are some online tools⁸ that can be used assist in the generation and testing of an SPF record. These tools take administrator input and generate the text that the administrator then places in a TXT RR in the given domain's zone file.

4.4.2.3 Example SPF RRs

Some examples of the mechanisms for SPF are given below. In each example, the purported sender in the SMTP envelope is **example.com**

The given domain has one mail server that both sends and receives mail. No other system is authorized to send mail. The resulting SPF RR would be:

The given enterprise has a DMZ that allows hosts to send mail, but is not sure if other senders exist. As a temporary measure, they list the SPF as:

```
example.com IN TXT "v=spf1 ip4:192.168.1.0/16 ~all"
```

The enterprise has several domains for projects, but only one set of sending MTAs. So for each domain, there is an SPF RR with the **include:** declaration pointing to a central TXT RR with the SPF policy that covers all the domains. For example, each domain could have:

```
example.com IN TXT "v=spf1 include:spf.example.net."
```

The follow up query for the spf.example.net then has:

_

⁸ For example: http://www.mailradar.com/spf/

This makes SPF easier to manage for an enterprise with several domains and/or public subdomains. Administrators only need to edit **spf.example.net** to make changes to the SPF RR while the other SPF RR's in the other domains simply use the **include:** tag to reference it. No email should originate from the domain:

The above should be added to all domains that do not send mail to prevent them being used by phishers looking for sending domains to spoof that they believe may not be monitored as closely as those that accept and send enterprise email. This is an important principle for domains that think they are immune from email related threats. Domain names that are only used to host web or services are advised to publish a "-all" record, to protect their reputation.

Notice that semicolons are not permitted in the SPF TXT record.

Security Recommendation 4-1: Organizations are recommended to deploy SPF to specify which IP addresses are authorized to transmit email on behalf of the domain. Domains controlled by an organization that are not used to send email, for example Web only domains, should include an SPF RR with the policy indicating that there are no valid email senders for the given domain.

4.4.3 SPF and DNS

Since SPF policies are now only encoded in DNS TXT resource records, no specialized software is needed to host SPF RRs. Organizations can opt to include the old (no longer mandated) unique SPF RRType as well, but it is usually not needed, as clients that still query for the type automatically query for a TXT RR if the SPF RR is not found.

Organizations that deploy SPF should also deploy DNS security (DNSSEC) [RFC4033], [RFC4034], [RFC4035]. DNSSEC provides source authentication and integrity protection for DNS data. SPF RRs in DNSSEC signed zones cannot be altered or stripped from responses without DNSSEC aware receivers detecting the attack. Its use is more fully described in Section 5.

4.4.3.1 Changing an Existing SPF Policy

Changing the policy statement in an SPF RR is straightforward, but requires timing considerations due to the caching nature of DNS. It may take some time for the new SPF RR to propagate to all authoritative servers. Likewise, the old, outgoing SPF RR may be cached in client DNS servers for the length of the SPF's TXT RR Time-to-Live (TTL). An enterprise should be aware that some clients might still have the old version of the SPF policy for some time before learning the new version. To minimize the effect of DNS caching, it is useful to decrease the DNS timeout to a small period of time (e.g. 300 seconds) before making changes, and then restoring DNS to a longer time period (e.g. 3600 seconds) after the changes have been made, tested, and confirmed to be correct.

4.4.4 Considerations for SPF when Using Cloud Services or Contracted Services

When an organization outsources its email service (whole or part) to a third party such as a cloud provider or contracted email service, that organization needs to make sure any email sent by those third parties will pass SPF checks. To do this, the enterprise administrator should include the IP addresses of third party senders in the enterprise SPF policy statement RR. Failure to include all the possible senders could result in valid email being rejected due to a failure when doing the SPF check.

Including third-parties to an SPF RR is done by adding the IP addresses/hostnames individually, or using the <code>include</code>: tag to reference a third party's own SPF record (if one exists). In general, it is preferable to use the <code>include</code>: mechanism, as the mechanism avoids hard-coding IP addresses in multiple locations. The <code>include</code>: tag does have a hard limit on the number of "chained" <code>include</code>: tag that a client will look up to prevent an endless series of queries. This value is ten unique DNS lookups by default.

For instance, if **example.com** has its own sending MTA at 192.0.0.1 but also uses a third party (**third-example.net**) to send non-transactional email as well, the SPF RR for example.com would look like:

```
example.com IN TXT "v=spf1 ip4:192.0.0.1 include:third-example.net -all"
```

As mentioned above, the <code>include:</code> mechanism does not simply concatenate the policy tests of the included domain (here: <code>third-example.net</code>), but performs all the checks in the SPF policy referenced and returns the final result. An administrator should not include the modifier "+" (requiring the mechanism to pass in order for the whole check to pass) to the <code>include:</code> unless they are also in control of the included domain, as any change to the SPF policy in the included domain will affect the SPF validation check for the sending domain.

4.4.5 SPF on the Receiver Side

Unlike senders, receivers need to have SPF-aware mail servers to check SPF policies. SPF has been around in some form (either experimental or finalized) and available in just about all major mail server implementations. There are also patches and libraries available for other implementations to make them SPF-aware and perform SPF queries and processing⁹. There is even a plug-in available for the open-source Thunderbird Mail User Agent so end users can perform SPF checks even if their incoming mail server does not.¹⁰

As mentioned above, SPF uses the envelope-From: address domain-part and the IP address of the sender. This means that SPF checks can be started before the actual text of the email message is

¹⁰ See https://addons.mozilla.org/en-us/thunderbird/addon/sender-verification-anti-phish/

-

⁹ A list of some SPF implementations can be found at http://www.openspf.org/Implementations

received. Alternatively, messages can be quickly received and held in quarantine until all the checks are finished. In either event, checks must be completed before the mail message is sent to an end user's inbox (unless the only SPF checks are performed by the end user using their own MUA).

The resulting action based on the SPF checks depends on local receiver policy and the statements in the purported sending domain's SPF statement. The action should be based on the modifiers (listed above) on each mechanism. If no SPF TXT RR is returned in the query, or the SPF has formatting errors that prevent parsing, the default behavior is to accept the message. This is the same behavior for mail servers that are not SPF-aware.

4.4.5.1 SPF Queries and DNS

Just as an organization that deploys SPF should also deploy DNSSEC [SP800-81], receivers that perform SPF processing should also perform DNSSEC validation (if possible) on responses to SPF queries. A mail server should be able to send queries to a validating DNS recursive server if it cannot perform its own DNSSEC validation.

Security Recommendation 4-2: Organizations should deploy DNSSEC for all DNS name servers and validate DNSSEC queries on all systems that receive email.

4.5 DomainKeys Identified Mail (DKIM)

DomainKeys Identified Mail (DKIM) permits a person, role, or organization that owns the signing domain to claim some responsibility for a message by associating the domain with the message. This can be an author's organization, an operational relay, or one of their agents. DKIM separates the question of the identity of the signer of the message from the purported author of the message. Assertion of responsibility is validated through a cryptographic signature and by querying the signer's domain directly to retrieve the appropriate public key. Message transit from author to recipient is through relays that typically make no substantive change to the message content and thus preserve the DKIM signature. Because the DKIM signature covers the message body, it also protects the integrity of the email communication. Changes to a message body will result in a DKIM signature validation failure, which is why some mailing lists (that add footers to email messages) will cause DKIM signature validation failures (discussed below).

A DKIM signature is generated by the original sending MTA using the email message body and headers and places it in the header of the message along with information for the client to use in validation of the signature (i.e. key selector, algorithm, etc.). When the receiving MTA gets the message, it attempts to validate the signature by looking for the public key indicated in the DKIM signature. The MTA issues a DNS query for a text resource record (TXT RR) that contains the encoded key.

Like SPF (see Section 4.4), DKIM allows an enterprise to vouch for an email message sent from a domain it does not control (as would be listed in the SMTP envelope). The sender only needs the private portion of the key to generate signatures. This allows an enterprise to have email sent on its behalf by an approved third party. The presence of the public key in the enterprises' DNS implies that there is a relationship between the enterprise and the sender.

Since DKIM requires the use of asymmetric cryptographic key pairs, enterprises must have a key management plan in place to generate, store and retire key pairs. Administrative boundaries complicate this plan if one organization sends mail on another organization's behalf.

4.5.1 Background

DKIM was originally developed as part of a private sector consortium and only later transitioned to an IETF standard. The threat model that the DKIM protocol is designed to protect against was published as [RFC4686], and assumes bad actors with an extensive corpus of mail messages from the domains being impersonated, knowledge of the businesses being impersonated, access to business public keys, and the ability to submit messages to MTAs and MSAs at many locations across the Internet. The original DKIM protocol specification was developed as [RFC4871], which is now considered obsolete. The specification underwent several revisions and updates and the current version of the DKIM specification is published as [RFC6376].

4.5.2 DKIM on the Sender Side

Unlike SPF, DKIM requires specialized functionality on the sender MTA to generate the signatures. Therefore, the first step in deploying DKIM is to ensure that the organization has an MTA that can support the generation of DKIM signatures. DKIM support is currently available in some implementations or can be added using open source filters¹¹. Administrators should remember that since DKIM involves digital signatures, sending MTAs should also have appropriate cryptographic tools to create and store keys and perform cryptographic operations.

4.5.3 Generation and Distribution of the DKIM Key Pair

The next step in deploying DKIM, after ensuring that the sending MTA is DKIM-aware, is to generate a signing key pair.

Cryptographic keys should be generated in accordance with NIST SP 800-57,

"Recommendations for Key Management" [SP800-57pt1] and NIST SP 800-133,

"Recommendations for Cryptographic Key Generation." [SP800-133] Although there exist web-based systems for generating DKIM public/private key pairs and automatically producing the corresponding DNS entries, such systems should not be used for federal information systems because they may compromise the organization's private key.

Currently the DKIM standard specifies that messages must be signed with one of two digital signature algorithms: RSA/SHA-1 and RSA/SHA-256. Of these, only RSA/SHA-256 is approved for use by government agencies with DKIM, as the hash algorithm SHA-1 is no longer approved for use in conjunction with digital signatures (see Table 4-1).

_

Mail filters are sometimes called "milters." A milter is a process subordinate to a MTA that can be deployed to perform special message header or body processing. More information about milters can be found at http://www.sendmail.com/sm/partners/milter partners/open source milter partners/

DKIM Specified Algorithm	Approved for Government Use?	Recommended Length	Recommended Lifetime
RSA/SHA-1	NO	n/a	n/a
RSA/SHA-256	YES	2048 bits	1-2 years

Table 4-3: Recommended Cryptographic Key Parameters

Once the key pair is generated, the administrator should determine a selector value to use with the key. A DKIM selector value is a unique identifier for the key that is used to distinguish one DKIM key from any other potential keys used by the same sending domain, allowing different MTAs to be configured with different signing keys. This selector value is needed by receiving MTAs to query the validating key.

The public part of the key pair is stored in a the DKIM TXT Resource Record (RR). This record should be added to the organization's DNS server and tested to make sure that it is accessible both within and outside the organization.

The private part of the key pair is used by the MTA to sign outgoing mail. Administrators must configure their mail systems to protect the private part of the key pair from exposure to prevent an attacker from learning the key and using it to spoof email with the victim domain's DKIM key. For example, if the private part of the key pair is kept in a file, file permissions must be set so that only the user under which the MTA is running can read it.

As with any cryptographic keying material, enterprises should use a Cryptographic Key Management System (CKMS) to manage the generation, distribution, and lifecycle of DKIM keys. Federal agencies are encouraged to consult NIST SP 800-130 [SP800-130] and NIST SP 800-152 [SP800-152] for guidance on how to design and implement a CKMS within an agency.

Security Recommendation 4-3: Federal agency administrators shall only use keys with approved algorithms and lengths for use with DKIM.

Security Recommendation 4-4: Administrators should insure that the private portion of the key pair is adequately protected on the sending MTA and that only the MTA software has read privileges for the key. Federal agency administrators should follow FISMA control SC-12 [SP800-53] guidance with regards to distributing and protecting DKIM key pairs.

Security Recommendation 4-5: Each sending MTA should be configured with its own private key and its own selector value, to minimize the damage that may occur if a private key is compromised. This private key must have protection against both accidental disclosure or attacker's attempt to obtain or modify.

4.5.4 Example of a DKIM Signature

Below is an example of a DKIM signature as would be seen in an email header. A signature is made up of a collection of **tag=value** pairs that contain parameters needed to successfully validate the signature as well as the signature itself. An administrator usually cannot configure the tags individually as these are done by the MTA functionality that does DKIM, though some require configuration (such as the selector, discussed above). Some common tags are described in Table 4-4.

Table 4-4: DKIM Signature Tag and Value Descriptions

Table 4-4: DKIM Signature Tag and Value Descriptions			
Tag	Name	Description	
v=	Version	Version of DKIM in use by the signer. Currently the only defined value is "1".	
a=	Algorithm	The algorithm used (rsa-sha1 or rsa-sha256)	
b=	Signature ("base")	The actual signature, encoded as a base64 string in textual representations	
bh=	Signature Hash ("base hash")	The hash of the body of the email message encoded as a base64 string.	
d=	DNS	The DNS name of the party vouching for the signature. This is used to identify the DNS domain where the public key resides.	
i=	Identifier	The identifier is normally either the same as, or a subdomain of, the d= domain.	
s=	Selector	Required selector value. This, together with the domain identified in the d= tag, is used to form the DNS query used to obtain the key that can validate the DKIM signature.	
t=	Timestamp	The time the DKIM signature was generated.	
x=	Signature expiration	An optional value to state a time after which the DKIM signature should no longer be considered valid. Often included to provide anti-replay protection.	
]=	Length	Length specification for the body in octets. So the signature can be computed over a given length, and this will not affect authentication in the case that a mail forwarder adds an additional suffix to the message.	

Thus, a DKIM signature from a service provider sending mail on behalf of **example.gov** might appear as an email header:

DKIM-Signature: v=1; a=rsa-sha256; d=example.gov; c=simple; i=@gov-sender.example.gov; t=1425066098; s=adkimkey; bh=base64 string; b=base64 string

Note that, unlike SPF, DKIM requires the use of semicolons between statements.

4.5.5 Generation and Provisioning of the DKIM Resource Record

The public portion of the DKIM key is encoded into a DNS TXT Resource Record (RR) and published in the zone indicated in the FROM: field of the email header. The DNS name for the RR uses the selector the administrator chose for the key pair and a special tag to indicate it is for DKIM ("_domainkey"). For example, if the selector value for the DKIM key used with example.gov is "dkimkey", then the resulting DNS RR has the name dkimkey. domainkey.example.gov.

Like SPF, there are other **tag=value** pairs that need to be included in a DKIM RR. The full list of tags is listed in the specification [RFC6376], but relevant ones are listed below:

Tag	Name	Description
ν=	Version	Version of DKIM in use with the domain and required for every DKIM RR. The default value is " DKIM1 ".
k=	Key type	The default is rsa and is optional, as RSA is currently the only specified algorithm used with DKIM
p=	Public Key	The encoded public key (base64 encoded in text zone files). An empty value indicates that the key with the given selector field has been revoked.
t=	Optional flags	One defined flag is "y" indicating that the given domain is experimenting with DKIM and signals to clients to treat signed messages as unsigned (to prevent messages that failed validation from being dropped). The other is "s" to signal that there must be a direct match between the "d=" tag and the "i=" tag in the DKIM signature. That is, the "i=" tag must not be a subdomain of the "d=" tag.

Table 4-5: DKIM RR Tag and Value Descriptions

4.5.6 Example of a DKIM RR

Below is an example for the DKIM key that would be used to validate the DKIM signature

above. Here, not all the flags are given:

adkimkey._domainkey.example.gov. IN TXT "v=DKIM1; k=rsa; p=<base64 string>"

4.5.7 DKIM and DNS

Since DKIM public keys are encoded in DNS TXT resource records, no specialized software is needed to host DKIM public keys. Organizations that deploy DKIM should also deploy DNS security (DNSSEC) [RFC4033] [RFC4034] [RFC4035]. DNSSEC provides source authentication and integrity protection for DNS data. This prevents attackers from spoofing, or intercepting and deleting responses for receivers' DKIM key TXT queries.

Security Recommendation 4-6: Organizations should deploy DNSSEC to provide authentication and integrity protection to the DKIM DNS resource records.

4.5.8 DKIM Operational Considerations

There are several operations an email administrator will need to perform to maintain DKIM for an email service. New email services are acquired; DKIM keys are introduced, rolled (i.e. changed), and eventually retired, etc. Since DKIM requires the use of DNS, administrators need to take the nature of DNS into account when performing maintenance operations. [RFC5863] describes the complete set of maintenance operations for DKIM in detail, but the three most common operations are summarized below.

4.5.8.1 Introduction of a New DKIM Key

When initially deploying DKIM for enterprise email, or a new email service to support an organization, an administrator should insure that the corresponding public key is available for validation. Thus, the DNS entry with the DKIM public portion should be published in the sender's domain before the sending MTA begins using the private portion to generate signatures. The order should be:

- 1. Generate a DKIM key pair and determine the selector that will be used by the MTA(s).
- 2. Generate and publish the DKIM TXT RR in the sending domain's DNS.
- **3.** Ensure that the DKIM TXT RR is returned in queries.
- **4.** Configure the sending MTA(s) to use the private portion.
- 5. Begin using the DKIM key pair with email.

4.5.8.2 Changing an Active DKIM Key Pair

DKIM keys may change for various purposes: suspected weakness or compromise, scheduled policy, change in operator, or because the DKIM key has reached the end of its lifetime.

Changing, or rolling, a DKIM key pair consists of introducing a new DKIM key before its use and keeping the old, outgoing key in the DNS long enough for clients to obtain it to validate signatures. This requires multiple DNS changes with a wait time between them. The relevant

steps are:

- 1. Generate a new DKIM key pair.
- **2.** Generate a new DKIM TXT RR, with a different selector value than the outgoing DKIM key and publish it in the enterprise's DNS. *At this point, the DNS will be serving both the old and the new DKIM entries*
- **3.** Reconfigure the sending MTA(s) to use the new DKIM key.
- **4.** Validate the correctness of the public key.
- **5.** Begin using the new DKIM key for signature generation.
- **6.** Wait a period of time
- 7. Delete the outgoing DKIM TXT RR.
- **8.** Delete or archive the retired DKIM key according to enterprise policy.

The necessary period of time to wait before deleting the outgoing DKIM key's TXT RR cannot be a universal constant value due to the nature of DNS and SMTP (i.e. mail queuing). An enterprise cannot be certain when all of its email has passed DKIM checks using its old key. An old DKIM key could still be queried for by a receiving MTA hours (or potentially days) after the email had been sent. Therefore, the outgoing DKIM key should be kept in the DNS for a period of time (potentially a week) before final deletion.

If it is necessary to revoke or delete a DKIM key, it can be immediately retired by either be removing the key's corresponding DKIM TXT RR or by altering the RR to have a blank **p**=. Either achieves the same effect (the client can no longer validate the signature), but keeping the DKIM RR with a blank **p**= value explicitly signals that the key has been removed.

Revoking a key is similar to deleting it but the enterprise may pre-emptively delete (or change) the DKIM RR before the sender has stopped using it. This scenario is possible when an enterprise wishes to break DKIM authentication and does not control the sender (i.e. a third party or rogue sender). In these scenarios, the enterprise can delete or change the DKIM RR in order to break validation of DKIM signatures. Additional deployment of DMARC (see Section 4.5) can be used to indicate that this DKIM validation failure should result in the email being rejected or deleted

4.5.9 DKIM on the Receiver Side

On the receiver side, email administrators should first make sure their MTA implementation have the functionality to verify DKIM signatures. Most major implementations have the functionality built-in, or can be included using open source patches or a mail filter (often called a *milter*). In some cases, the administrator may need to install additional cryptographic libraries to perform the actual validation.

4.5.9.1 DKIM Queries in the DNS

Just as an organization that deploys DKIM should deploy DNSSEC, receivers that perform DKIM processing should also perform DNSSEC validation (if possible) on responses to DKIM TXT queries. A mail server should be able to send queries to a validating DNS recursive server if it cannot perform its own DNSSEC validation.

Security Recommendation 4-7: Organizations should enable DNSSEC validation on DNS servers used by MTAs that verify DKIM signatures.

4.5.10 Issues with Mailing Lists

DKIM assumes that the email came from the MTA domain that generated the signature. This presents some problems when dealing with certain mailing lists. Often, MTAs that process mailing lists change the bodies of mailing list messages—for example, adding a footer with mailing list information or similar. Such actions are likely to invalidate DKIM signatures, unless for example, a message length is specified in the signature headers, and the additions come beyond that length.

Fundamentally, mailing lists act as active mail parties. They receive messages from senders and resend them to recipients. Sometimes they send messages as they are received, sometimes the messages are bundled and sent as a single combined message, and sometimes recipients are able to choose their delivery means. As such, mailing lists should verify the DKIM signatures of incoming messages, and then re-sign outgoing messages with their own DKIM signature, made with the MTA's public/private key pair. See [RFC6377], "DomainKeys Identified Mail (DKIM) and Mailing Lists," also identified as IETF BCP 167, for additional discussion of DKIM and mailing lists.

Additional assurance can be obtained by providing mailing lists with a role-based (i.e. not a named individual) S/MIME certificate and digitally signing outgoing. Such signatures will allow verification of the mailing list signature using S/MIME aware clients such as Microsoft Outlook, Mozilla Thunderbird, and Apple Mail. See Sections 2.4.2 and 4.7 for a discussion of S/MIME. Signatures are especially important for broadcast mailing lists that are sent with message-From: addresses that are not monitored, such as "do-not-reply" email addresses.

Security Recommendation 4-8: Mailing list software should verify DKIM signatures on incoming mail and re-sign outgoing mail with new DKIM signatures.

Security Recommendation 4-9: Mail sent to broadcast mailing lists from do-not-reply or unmonitored mailboxes should be digitally signed with S/MIME signatures so that recipients can verify the authenticity of the messages.

As with SPF (subsection 4.2 above), DKIM may not prevent a spammer/advertiser from using a legitimately obtained domain to send unsolicited, DKIM-signed email. DKIM is used to provide assurance that the purported sender is the originator of the message, and that the message has not been modified in transit by an unauthorized intermediary.

4.5.11 Considerations for Enterprises When Using Cloud or Contracted Email Services

An enterprise that uses third party senders for email services needs to have a policy in place for DKIM key management. The nature of DKIM requires that the sending MTA have the private key in order to generate signatures while the domain owner may only have the public portion. This makes key management controls difficult to audit and or impossible to enforce. Compartmentalizing DKIM keys is one approach to minimize risk when sharing keying material between organizations.

When using DKIM with cloud or contracted services, an enterprise should generate a unique key pair for each service. No private key should be shared between contracted services or cloud instances. This includes the enterprise itself, if email is sent by MTAs operated within the enterprise.

Security Recommendation 4-10: A unique DKIM key pair should be used for each third party that sends email on the organization's behalf.

Likewise, at the end of contract lifecycle, all DKIM keys published by the enterprise must be deleted or modified to have a blank **p=** field to indicate that the DKIM key has been revoked. This prevents the third party from continuing to send DKIM validated email.

4.6 Domain-based Message Authentication, Reporting and Conformance (DMARC)

SPF and DKIM were created so that email sending domain owners could give guidance to receivers about whether mail purporting to originate from them was valid, and thus whether it should be delivered, flagged, or discarded. Both SPF and DKIM offer implementation flexibility and different settings can have different effects at the receiver. However, neither SPF nor DKIM include a mechanism to tell receivers if SPF or DKIM are in use, nor do they have feedback mechanism to inform sending domain owners of the effectiveness of their authentication techniques. For example, if a message arrives at a receiver without a DKIM signature, DKIM provides no mechanism to allow the receiver to learn if the message is authentic but was sent from a sender that did not implement DKIM, or if the message is a spoof.

DMARC [RFC7489] allows email sending domain owners to specify policy on how receivers can verify the authenticity of their email, how the receiver can handle email that fails to verify, and the frequency and types of report that receivers should send back. DMARC benefits receivers by removing the guesswork about which security protocols are in use, allowing more certainty in quarantining and rejecting inauthentic mail.

To further improve authentication, DMARC adds a link between the domain of the sender with the authentication results for SPF and DKIM. In particular, receivers compare the domain in the message-From: address in the message to the SPF and DKIM results (if deployed) and the DMARC policy in the DNS. The results of this data gathering are used to determine how the mail should be handled. Thus, when an email fails SPF and DKIM verification, or the message-From: domain-part doesn't match the authentication results, the email can be treated as inauthentic according to the sending domain owners DMARC policy.

DMARC also provides a mechanism that allows receivers to send reports to the domain owner about mail claiming to originate from their domain. These reports can be used to illuminate the extent to which unauthorized users are using the domain, and the proportion of mail received that is from the purported sender.

4.6.1 DMARC on the Sender Side

DMARC policies work in conjunction with SPF and/or DKIM, so a mail domain owner intending to deploy DMARC must deploy SPF or DKIM or (preferably) both. To deploy DMARC, the sending domain owner will publish SPF and/or DKIM policies in the DNS, and

calculate a signature for the DKIM header of every outgoing message. The domain owner also publishes a DMARC policy in the DNS advising receivers on how to treat messages purporting to originate from the sender's domain. The domain owner does this by publishing its DMARC policy as a TXT record in the DNS; identified by creating a _dmarc DNS record and publishing it in the sending domain name. For example, the DMARC policy for "example.gov" would reside at the fully qualified domain name _dmarc.example.gov.

When implementing email authentication for a domain for the first time, a sending domain owner is advised to first publish a DMARC RR with a "none" policy before deploying SPF or DKIM. This allows the sending domain owner to immediately receive reports indicating the volume of email being sent that purports to be from their domain. These reports can be used in crafting an email authentication policy that reduces the risk of errors.

Since the sending domain owner will be soliciting feedback reports by email from receivers, the administrator should establish email addresses to receive aggregate and failure reports. As the DMARC RR is easily discovered, the reporting inboxes will likely be subject to voluminous unsolicited bulk email (i.e. spam). Therefore, some kind of abuse counter-measures for these email in-boxes should be deployed.

Even if a sending domain owner does not deploy SPF or DKIM records it may be useful to deploy a DMARC record with policy **p=none** and a **rua** tag, to encourage receivers to send aggregate reports about the use to which the sender's domain is being put. This can help with preliminary evaluation to determine whether a mail sender should mount SPF and DKIM defenses.

4.6.2 The DMARC DNS Record

aspf=

SPF Policy

The DMARC policy is encoded in a TXT record placed in the DNS by the sending domain owner. Similar to SPF and DKIM, the DMARC policy is encoded in a series of **tag=value** pairs separated by semicolons. Common keys are:

Tag Name Description

Version Version field that must be present as the first element. By default the value is always DMARC1.

Policy Mandatory policy field. May take values 'none' or 'quarantine' or 'reject'. This allows for a gradually tightening policy where the sender domain recommends no specific action on mail that fails DMARC checks (p=none), through treating failed mail as suspicious (p=quarantine), to rejecting all failed mail (p=reject), preferably at the SMTP transaction stage.

Values are "r" (default) for relaxed and "s" for strict SPF

domain enforcement. Strict alignment requires an exact

Table 4-6: DMARC RR Tag and Value Descriptions

		match between the message-From: address domain and the (passing) SPF check must exactly match the RFC envelope-From: address (i.e. the HELO address). Relaxed requires that only the message-From: and envelope-From: address domains be in alignment. For example, the envelope-From: address domain-part "smtp.example.org" and the message-From: address "announce@example.org" are in alignment, but not a strict match.
adkim=	DKIM Policy	Optional. Values are " r " (default) for relaxed and " s " for strict DKIM domain enforcement. Strict alignment requires an exact match between the message-From: domain in the message header and the DKIM domain presented in the " d= " DKIM tag. Relaxed requires only that the domain part is in alignment (as in aspf above).
fo=	Failure Reporting options	Optional. Ignore if a "ruf" argument below is not also present. Value o indicates the receiver should generate a DMARC failure report if all underlying mechanisms fail to produce an aligned "pass" result. Value 1 means generate a DMARC failure report if any underlying mechanism produces something other than an aligned "pass" result. Other possible values are "d' and "s": "d" means generate a DKIM failure report if a signature failed evaluation. "s" means generate an SPF failure report if the message failed SPF evaluation. These values are not exclusive and may be combined together in a colon-separated list.
ruf=		Optional. Lists a series of Universal Resource Indicators (URI's) (currently just "mailto: <mailaddress>") that list where to send failure feedback reports. This is for reports on message specific failures. Sending domain owners should use this argument sparingly, since it is used to request a report on a per-failure basis, which could result in a large volume of failure reports.</mailaddress>
rua=		Optional list of URI's (like in ruf= above, using the "mailto:" URI) listing where to send aggregate feedback back to the sending domain owner. These reports are sent based on the interval requested using the "ri=" option below, with a default of 86400 seconds if not listed.
ri=	Reporting Interval	Optional with the default value of 86400 seconds (one day). The value listed is the reporting interval desired by the sending domain owner.
pct=	Percent	Optional with the default value of 100 (%). Expresses the

		percentage of a sending domain owner's mail that should be subject to the given DMARC policy in a range from 0 to 100. This allows domain owners to ramp up their policy enforcement gradually and prevent having to commit to a rigorous policy before getting feedback on their existing policy. Note: this value must be an integer.
sp=	Subdomain Policy	Optional with a default value of 'none'. Other values include the same range of values as the 'p=' argument. This is the policy to be applied to mail from all identified subdomains of the given DMARC RR.

Like SPF and DKIM, the DMARC record is actually a DNS TXT RR. Like all DNS information, it should be signed using DNSSEC [RFC4033], [RFC4034], and [RFC4035] to prevent an attacker from spoofing the DNS response and altering the DMARC check by a client.

4.6.3 Example of DMARC RR's

Below are several examples of DMARC policy records using the above tags. The most basic example is a DMARC policy that effectively does not assert anything and does not request the receiver send any feedback reports, so it is, in effect, useless.

```
dmarc.example.gov 3600 IN TXT "v=DMARC1; p=none;"
```

An agency that is preparing to deploy SPF and/or DKIM, or has deployed these technologies, but may not be confident in their current policies may request aggregate reports from receivers, but otherwise advises no specific action. The agency can do so by publishing a **p=none** policy as in the example below.

```
_dmarc.example.gov 3600 IN TXT "v=DMARC1; p=none; rua=reports@example.gov;"
```

An agency that has deployed SPF and DKIM and advises receivers to reject any messages that fail these checks would publish a **p=reject** policy as in the example below. Here, the agency also wishes to receive aggregate reports on a daily basis (the default).

```
_dmarc.example.gov 3600 IN TXT "v=DMARC1; p=reject; rua=reports@example.gov;"
```

The agency in the process of deploying DKIM (but has confidence in their SPF policy) may wish to receive feedback solely on DKIM failures, but does not wish to be inundated with feedback, so requests that the policy be applied to a subset of messages received. In this case, the DMARC policy would include the **fo**= option to indicate only DKIM failures are to be reported and a **pct**= value of **10** to indicate that only 1 in 10 email messages should be subjected to this policy (and subsequent reporting on a failure). Note that this is not a wise strategy in that it reduces the enforcement policy and the completeness of reporting. The use of the **pct** value in values other

than 0 or 100 (i.e. none or full) limits DMARC effectiveness and usefulness of reporting. It is also burdensome for receivers to choose that intermediate percentage of mail for testing.

_dmarc.example.gov 3600 IN TXT "v=DMARC1; p=none; pct=10; fo=d; ruf=reports@example.gov;"

Security Recommendation 4-11: Sending domain owners who deploy SPF and/or DKIM are recommended to publish a DMARC record signaling to mail receivers the disposition expected for messages purporting to originate from the sender's domain.

4.6.4 DMARC on the Receiver Side

Receivers of email purporting to originate from a given domain will look up the SPF, DKIM and DMARC records in the DNS and act on the policies encoded therein. The recommended processing order per [RFC7489] is given below. Note that it is possible that some steps could be done in parallel and local policy may alter the order of some steps (i.e. steps 2, 3 and 4).

- 1. The receiver extracts the message-From: address from the message. This must contain a single, valid address or else the mail is refused as an error.
- 2. The receiver queries for the DMARC DNS record based on the message-From: address. If none exists, terminate DMARC processing.
- 3. The receiver performs DKIM signature checks. If more than one DKIM signature exists in the message, one must verify.
- 4. The receiver queries for the sending domain's SPF record and performs SPF validation checks.
- 5. The receiver conducts Identifier Alignment checks between the message-From: and the results of the SPF and DKIM records (if present). It does so by comparing the domain extracted from the message-From: (as in step 2 above) with the domain in the verified SPF and/or DKIM verification steps. If there is a match with either the domain verified by SPF or DKIM, then the DMARC Identifier Alignment check passes.
- 6. The receiver applies the DMARC policy found in the purported sender's DMARC record unless it conflicts with the receiver's local policy. The receiver will also store the results of evaluating each received message for the purpose of compiling aggregate reports sent back to the domain owner (as specified in the **rua** tag).

Note that local email processing policy may override a sending domain owner's stated DMARC policy. The receiver should also store the results of evaluating each received message in some persistent form for the purpose of compiling aggregate reports.

Even if steps 2-5 in the above procedure yield no SPF or DKIM records to evaluate the message, it is still useful to send aggregate reports based on the sending domain owner's DMARC preferences, as it helps shape sending domain responses to spam in the system.

Security Recommendation 4-12: Mail receivers who evaluate SPF and DKIM results of received messages are recommended to dispose them in accordance with the sending domain's

published DMARC policy, if any. They are also recommended to initiate failure reports and aggregate reports according to the sending domain's DMARC policies.

4.6.5 Policy and Reporting

DMARC can be seen as consisting of two components: a policy on linking SPF and DKIM checks to the message-From: address, and a reporting mechanism. The reason for DMARC reporting is so that domain owners can get feedback on their SPF, DKIM, Identifier Alignment and message disposition policies so these can be made more effective. The DMARC protocol specifies a system of aggregate reports sent by receivers on a periodic basis, and failure reports sent on a message-by-message basis for email that fail some component part of the DMARC checks. The specified form in which receivers send aggregate reports is as a compressed (zipped) XML file based on the AFRF format [RFC6591], [RFC7489]¹². Each aggregate report from a mail receiver back to a particular domain owner includes aggregate figures for successful and unsuccessful message authentications including:

- The sending domain owner's DMARC policy for that interval (domain owners may change policies and it is undetermined whether a receiver will respond based on the 'old' policy or the 'new' policy).
- The message disposition by the receiver (i.e. delivered, quarantined, rejected).
- SPF result for a given SPF identifier.
- DKIM result for a given DKIM identifier.
- Whether identifiers are in alignment or not.
- Results classified by sender subdomain (whether or not a separate **sp** policy exists).
- The sending and receiving domain pair.
- The policy applied, and whether this is different from the policy requested.
- The number of successful authentications.
- Totals for all messages received.

Based on the return flow of aggregate reports from the aggregation of all receivers, a domain owner can build up a picture of the email being sent and how it appears to outside receivers. This allows the domain owner to identify gaps in email infrastructure and policy and how (and when) it can be improved. In the early stages of building up this picture, the sending domain should set a DMARC policy of **p=none**, so the ultimate disposition of a message that fails some checks rests wholly on the receiver's local policy. As DMARC aggregate reports are collected, the domain owner will have a quantitatively better assessment of the extent to which the sender's email is authenticated by outside receivers, and will be able to set a policy of **p=reject**, indicating that any message that fails the SPF, DKIM and alignment checks really should be rejected via a SMTP reply code signaling rejection, or silently discarding the message. From their own traffic analysis, receivers can develop a determination of whether a sending domain

_

¹² Appendix C of RFC 7489

owner's **p=reject** policy is sufficiently trustworthy to act on.

Failure reports from receivers to domain owners help debug and tune the component SPF and DKIM mechanisms as well as alerting the domain owner that their domain is being used as part of a phishing/spam campaign. Typical initial rollout of DMARC in an enterprise will include the ruf tag with the values of the fo tag progressively modified to capture SPF debugging, DKIM debugging or alignment debugging. Failure reports are expensive to produce, and bear a real danger of providing a DDoS source back to domain owners, so when sufficient confidence is gained in the integrity of the component mechanisms, the ruf tag may be dropped from DMARC policy statements if the sending domain no longer wants to receive failure reports. Note however that failure reports can also be used to alert domain owners about phishing attacks being launched using their domain as the purported sender and therefore dropping the ruf tag is not recommended.

The same AFRF report format as for aggregate reports [RFC6591], [RFC7489] is also specified for failure reports, but the DMARC standard updates it for the specificity of a single failure report:

- Receivers include as much of the message and message header as is reasonable to allow the domain to investigate the failure.
- Add an Identity-Alignment field, with DKIM and SPF DMARC-method fields as appropriate (see above).
- Optionally add a Delivery-Result field.
- Add DKIM Domain, DKIM Identity and DKIM selector fields, if the message was DKIM signed. Optionally also add DKIM Canonical header and body fields.
- Add an additional DMARC authentication failure type, for use when some authentication mechanisms fail to produce aligned identifiers.

4.6.6 Considerations for Agencies When Using Cloud or Contracted Email Services

The **rua** and **ruf** tags typically specify **mailto:** addresses in the sender's domain. These reporting addresses are normally assumed to be in the same domain as the purported sender, but not always. Cloud providers and contracted services may provide DMARC report collection as part of their service offerings. In these instances, the **mailto:** domain will differ from the sending domain. To prevent DMARC reporting being used as a DoS vector, the owner of the **mailto:** domain must signal its legitimacy by posting a DMARC TXT DNS record with the Fully Qualified Domain Name (FQDN):

```
original-sender-domain._report._dmarc.mailto-domain
```

For example, an original message sent from **example.gov** is authenticated with a DMARC record:

```
_dmarc.example.gov. IN TXT "v=DMARC1; p=reject;
rua=mailto:reports.example.net"
```

The recipient then queries for a DMARC TXT RR at

example.gov._report._dmarc.example.net and checks the **rua** tag includes the value **rua=mailto:reports.example.net** to insure that the address specified in the sending domain owner's DMARC record is the legitimate receiver for DMARC reports.

Note that, as with DKIM, DMARC records require the use of semicolons between tags.

4.6.7 Mail Forwarding

The message authentication devices of SPF, DKIM and DMARC are designed to work directly between a sender domain and a receiver domain. The message envelope and RFC5322.From address pass through a series of MTAs, and are authenticated by the receiver. The DKIM signature, message headers and message body arrive at the receiver unchanged. The email system has additional complexities as there are a variety of message forwarding activity that will very often either modify the message, or change the apparent message-From: domain. For example, user@example.gov sends a message to ourgroup@example.net, which is subsequently forwarded to all members of the mail group. If the mail group software simply relays the message, the envelope-From: address denoting the forwarder differs from the message-From: address, denoting the original sender. In this case DMARC processing will rely on DKIM for authentication. If the forwarder modifies the message-From: field to match the HELO of the sending MTA (see Section 2.3.1), SPF may authenticate, but the modified header will make the DKIM signature invalid. Table 4-2 below summarizes the various forwarding techniques and their effect on domain-based authentication mechanisms:

Table 4-7: Common relay techniques and their impact on domain-based authentication

Relay Technique	Typical Uses	Negatively Impacts
Aliases	Forwarding, many-to-one consolidation, vanity addresses	SPF
Re-sender	MUA level forwarding, inline forwarding	SPF & DKIM
Mailing Lists	Re-posting to a subscriber list, often with modifications to the message body (such as a footer identifying the mailing list).	SPF & DKIM results may lead to DMARC policy rejection and sender unsubscribe
Gateways	Unrestricted message re-writing, and forwarding	SPF & DKIM
Boundary Filters	Spam or malware filters that change/delete content of an email message	DKIM

Forwarding in general creates problems for DMARC results processing, and as of this writing, universal solutions are still in development. There is a currently existing set of mitigations that

could be used by the mail relay and by the receiver, but would require modified MTA processing from traditional SPF and DKIM processing:

- 1. The mediator can alter the message-From: field to match the envelope-From: In this case the SPF lookup would be on the mediator's domain.
- 2. After making the customary modifications, which break the originators DKIM signature, the email relay can generate its own DKIM signature over the modified header and body. Multiple DKIM signatures in a message are acceptable and DMARC policy is that at least one of the signatures must authenticate to pass DMARC.

It should also be noted that if one or the other (SPF or DKIM) authentication and domain alignment checks pass, then the DMARC policy could be satisfied.

At the receiver side, if a message fails DMARC and is bounced (most likely in the case where the sender publishes a **p=reject** policy), then a mailing list may respond by unsubscribing the recipient. Mailing list managers should be sensitive to the reasons for rejection and avoid unsubscribing recipients if the bounce is due to message authentication issues. If the mailing list is in a domain where the recommendations in this document can be applied, then such mailing list managers should be sensitive to and accommodate DMARC authentication issues. In the case where the mailing list is outside the domain of influence, the onus is on senders and receivers to mitigate the effects of forwarding as best they can.

4.7 Authenticating Mail Messages with Digital Signatures

In addition to authenticating the sender of a message, the message contents can be authenticating with digital signatures. Signed email messages protect against phishing attacks, especially targeted phishing attacks, as users who have been conditioned to expect signed messages from co-workers and organizations are likely to be suspicious if they receive unsigned messages instructing them to perform an unexpected action [GAR2005]. For this reason, the Department of Defense requires that all e-mails containing a link or an attachment be digitally signed [DOD2009].

Because it interoperates with existing PKI and most deployed software, S/MIME is the recommended format for digitally signing messages. Users of most email clients who receive S/MIME signed messages from organizations that use well-known CAs will observe that the message signatures are automatically validated, without the need to manually add or trust certificates for each sender. If users receive mail that originates from a sender that uses a non-public CA, then either the non-public CA must be added or else each S/MIME sender must be individually approved. Today, the US Government PIV [FIPS 201] cards are signed by well-known CAs, whereas the US Department of Defense uses CAs that are generally not trusted outside the Department of Defense. Thus, email signed by PIV cards will generally be validated with no further action, while email signed by DoD Common Access Cards will result in a warning that the sender's certificate is not trusted.

4.7.1 End-to-End Authentication Using S/MIME Digital Signatures

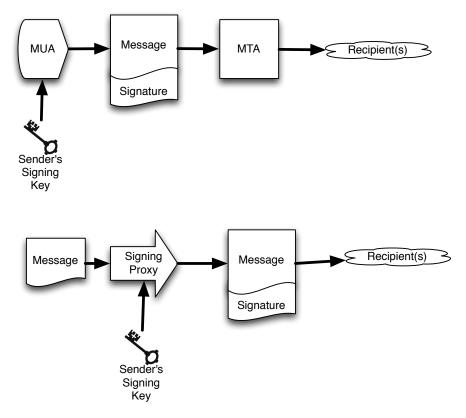


Fig 4-1: Two models for sending digitally signed mail.

Organizations can use S/MIME digital signatures to certify email that is sent within or external to the organization. Because support for S/MIME is present in many modern mail clients¹³, S/MIME messages that are signed with a valid digital signature will automatically validate when they are displayed. This is particularly useful for messages that are designed to be read but not replied to—for example, status reports and alerts that are sent programmatically, as well as messages that are sent to announcement-only distribution lists.

To send S/MIME digitally signed messages, organizations must first obtain a S/MIME certificate where the sender matches the message-From: address that will be used to sign the messages. Typically, this will be done with a S/MIME certificate and matching private key that corresponds to the role, rather than to an individual. Once a certificate is obtained, the message is first composed. Next, software uses both the S/MIME certificate and the private portion of their S/MIME key pair to generate the digital signature. S/MIME signatures contain both the signature and the signing certificate, allowing recipients to verify the signed message without having to

-

¹³ Support for S/MIME is included in Microsoft Outlook, Apple Mail, iOS Mail, Mozilla Thunderbird, and other mail programs.
¹⁴ For example, DoDI 8520.02 (May 24, 2011), "Public Key Infrastructure (PKI) and Public Key (PK) Enabling," specifically allows certificates to be issued for groups, roles, information system, device, and code signing purposes, in addition to the issuance of certificates to eligible users.

fetch the certificate from a remote server; the certificate itself is validated using PKI. Sending S/MIME signed messages thus requires either a MUA that supports S/MIME and the necessary cryptographic libraries to access the private key and generate the signature, or else an intermediate program that will sign the message after it is created but before it is delivered (Fig 4-3).

The receiver of the signed S/MIME message then uses the sender's public key (from the sender's attached X.509 certificate) and validates the digital signature. The receiver should also check to see if the senders certificate has a valid PKIX chain back to a root certificate the receiver trusts to further authenticate the sender. Some organizations may wish to configure MUAs to perform real-time checks for certificate revocation and an additional authentication check (See Section 5.2.2.3).

The principal barrier to using S/MIME for end-user digital signatures has been the difficulty of arranging for end-users to obtain S/MIME certificates. One approach is to issue S/MIME credentials in physical identity tokens, as is done with the US Government's PIV (Personal Identity Verification) cards [FIPS 201]. Individuals can obtain free S/MIME certificates from a number of online providers, who verify the individual's address with an email challenge.

The principal barrier to using S/MIME for signing organizational email has been the lack of attention to the issue, since only a single certificate is required for signing mail and software for verifying S/MIME signatures is already distributed.

Security Recommendation 4-11: Use S/MIME signatures for assuring message authenticity and integrity.

4.8 Recommendation Summary

Security Recommendation 4-1: Organizations are recommended to deploy SPF to specify which IP addresses are authorized to transmit email on behalf of the domain. Domains controlled by an organization that are not used to send email, for example Web only domains, should include an SPF RR with the policy indicating that there are no valid email senders for the given domain.

Security Recommendation 4-2: Organizations should deploy DNSSEC for all DNS name servers and validate DNSSEC queries from all systems that receive email.

Security Recommendation 4-3: Federal agency administrators shall only use keys with approved algorithms and lengths for use with DKIM.

Security Recommendation 4-4: Administrators should insure that the private portion of the key pair is adequately protected on the sending MTA and that only the MTA software has read privileges for the key. Federal agency administrators should follow FISMA control SC-12 [SP800-53] guidance with regards to distributing and protecting DKIM key pairs.

Security Recommendation 4-5: Each sending MTA should be configured with its own private key and its own selector value, to minimize the damage that may occur if a private key is compromised.

Security Recommendation 4-6: Organizations should deploy DNSSEC to provide authentication and integrity protection to the DKIM DNS resource records.

Security Recommendation 4-7: Organizations should enable DNSSEC validation on DNS servers used by MTAs that verify DKIM signatures.

Security Recommendation 4-8: Mailing list software should verify DKIM signatures on incoming mail and re-sign outgoing mail with new DKIM signatures.

Security Recommendation 4-9: Mail sent to broadcast mailing lists from do-not-reply or unmonitored mailboxes should be digitally signed with S/MIME signatures so that recipients can verify the authenticity of the messages.

Security Recommendation 4-10: A unique DKIM key pair should be used for each third party that sends email on the organization's behalf.

Security Recommendation 4-11: Use S/MIME signatures for assuring message authenticity and integrity.

5 Protecting Email Confidentiality

5.1 Introduction

Cleartext mail messages are submitted by a sender, transmitted hop-by-hop over a series of relays, and delivered to a receiver. Any successful man-in-the-middle can intercept such traffic and read it directly. Any bad actor, or organizationally privileged actor, can read such mail on the submission or delivery systems. Email transmission security can be assured by encrypting the traffic along the path. The Transport Layer Security protocol (TLS) [RFC5246] protects confidentiality by encrypting bidirectional traffic and prevents passive monitoring. TLS relies on public key cryptography and uses X.509 certificates [RFC5280] to encapsulate the public key, and the Certificate Authority (CA) system to issue certificates and authenticate the origin of the key.

In recent years the CA system has become the subject of attack and has been successfully compromised on several occasions. The DANE protocol [RFC6698] is designed to overcome problems in the CA system by providing an alternative channel for authenticating public keys using DNSSEC. The result is that the same trust relationships used to certify IP addresses can be used to certify servers operating on those addresses The mechanisms that combine to improve the assurance of email transmission security are described in section 5.2.

Encryption at the transport layer gives assurance of the integrity of data in transit, but senders and receivers who want end-to-end assurance, (i.e. mailbox to mailbox) of confidentiality have two alternative mechanisms for achieving this: S/MIME [RFC5750] and OpenPGP [RFC4880]. Both protocols are capable of signing (for authentication) and encryption (for confidentiality). The S/MIME protocol is deployed to sign and/or encrypt message contents, using keys stored as X.509 certificates and a PKI (See Section 2.4.2) while OpenPGP uses a different certificate and a Web-of-Trust model for authentication of identities (See Section 2.4.3). Both of these protocols have the issue of trustworthy certificate publication and discovery. These certificates can be published through the DNS by a different implementation of the DANE mechanism for S/MIME [draft-smime] and OpenPGP [RFC7929]. S/MIME and OpenPGP, with their strengthening by DANE authentication are discussed below.

5.2 Email Transmission Security

Email proceeds towards its destination from a Message Submission Agent, through a sequence of Message Transfer Agents, to a Message Delivery Agent, as described in Section 2. This translates to the use of SMTP [RFC5321] for submission and hop-by-hop transmission and IMAP [RFC3501] or POP3 [RFC1939] for final delivery into a recipient's mailbox. TLS [RFC5246] can be used to protect email in transit for one or more hops, but intervening hops may be under autonomous control, so a securely encrypted end-to-end path cannot be

^{15 &}quot;Comodo SSL Affiliate The Recent RA Compromise," Phillip Hallam Baker, Comodo, March 15, 2011. https://blog.comodo.com/other/the-recent-ra-compromise/

Peter Bright, "Independent Iranian hacker claims responsibility for Comodo hack," Ars Technica, March 28, 2011. http://arstechnica.com/security/2011/03/independent-iranian-hacker-claims-responsibility-for-comodo-hack/

guaranteed. This is discussed further in section 5.2.1. Opportunistic encryption over some portions of the path can provide "better-than-nothing" security. The use of STARTTLS [RFC3207] is a standard method for establishing a TLS connection. TLS has a secure handshake that relies on asymmetric encryption, to establish a secure session (using symmetric encryption). As part of the handshake, the server sends the client an X.509 certificate containing its public key, and the cipher suite and symmetric key are negotiated with a preference for the optimally strongest cipher that both parties support. SMTP clients have traditionally not verified the server's certificate due to the lack of an appropriate mechanism to specify allowable certificates and certificate authorities. The newly adopted RFC 7672 [RFC 7672] rectifies this, by providing rules for applying the DANE protocol to SMTP servers. The use of DANE in conjunction with SMTP is discussed Section 5.2.4.

From early 2015 there was an initiative in the IETF to develop a standard that allows for the implicit (default) use of TLS in email transmission. This goes under the title of Deployable Enhanced Email Privacy (DEEP). This scheme goes some steps beyond the triggering of STARTTLS, and is discussed further in Section 5.2.4.

Ultimately, the entire path from sender to receiver will be protected by TLS. But this may consist of many hops between MTAs, each the subject of a separate transport connection. These are not compelled to upgrade to TLS at the same time, however in the patchwork evolutionary development of the global mail system, this cannot be completely guaranteed. There may be some MTAs along the route uncontrolled by the sender or receiver domains that have not upgraded to TLS. In the interim until all mail nodes are certifiably secure, the principle is that some incrementally improving security is better than no security, so opportunistic TLS (using DANE or other methods to validate certificates) should be employed at every possible hop.

5.2.1 TLS Configuration and Use

Traditionally, sending email begins by opening a SMTP connection over TCP and entering a series of cleartext commands, possibly even including usernames and passwords. This leaves the connection exposed to potential monitoring, spoofing, and various man-in-the-middle interventions. A clear improvement would be to open a secure connection, encrypted so that the message contents cannot be passively monitored, and third parties cannot spoof message headers or contents. Transport Layer Security (TLS) offers the solution to these problems.

TCP provides a reliable, flow-controlled connection for transmitting data between two peers. Unfortunately, TCP provides no built-in security. Transport connections carry all manner of sensitive traffic, including web pages with financial and sign in information, as well as email messages. This traffic can only be secured through physical isolation, which is not possible on the Internet, or by encrypting the traffic.

Secure Sockets Layer was developed to provide a standard protocol for encrypting TCP connections. SSL evolved into Transport Layer Security (TLS), currently at Version 1.2 [RFC5246]. TLS negotiates a secure connection between initiator and responder (typically client and server) parties. The negotiation entails the exchange of the server's certificate, and possibly the client's certificate, and agreement on a cipher to use for encrypting the data. In essence, the protocol uses the public-private key pair: the public key in the server's certificate, and the

server's closely held private key, to negotiate a symmetric key known to both parties, and with which both can encrypt, transmit and decrypt the application data. RFC 5246 Appendix A describes a range of permissible ciphers, and the parties agree on one from this set. This range of ciphers may be restricted on some hosts by local policy (such as only ciphers Approved for federal use). Data transmitted over the connection is encrypted using the negotiated session key. At the end, the connection is closed and the session key can be deleted (but not always, see below).

Negotiating a TLS connection involves a significant time and processor load, so when the two parties have the need to establish frequent secure connections between them, a session resumption mechanism allows them to pick up with the previously negotiated cipher, for a subsequent connection.

TLS gains its security from the fact that the server holds the private key securely and the public key is authenticated by its being wrapped in an X.509 certificate that is guaranteed by some Certificate Authority. If the Certificate Authority is somehow compromised, there is no guarantee that the key in the certificate is truly the one belonging to the server, and a client may inadvertently negotiate with a man-in-the-middle. An investigation of what X.509 certificates are, how they work, and how they can be better secured, follows.

Security Recommendation 5-1: NIST SP800-52 currently requires TLS 1.1 configured with FIPS based cipher suites as the minimum appropriate secure transport protocol. Organizations are recommended to migrate to TLS 1.2 with all practical speed.

5.2.2 X.509 Certificates

The idea of certificates as a secure and traceable vehicle for locating a public key, its ownership and use was first proposed by the CCITT, now International Telecommunications Union (ITU). The X.509 specification was developed and brought into worldwide use as a result. In order to vest a certificate with some authority, a set of Certificate Authorities is licensed around the world as the identifiable authentic sources. Each certificate hierarchy has a traceable root for authentication, and has specific traceable requirements for revocation, if that be necessary. As a certificate has a complex set of fields, the idea of a certificate profile has more recently come into play. X.509 certificate formats are described in 5.2.2.1, their Authentication in 5.2.2.2, and possible Revocation in 5.2.2.3. The profile concept and a specific example are described in 5.2.2.4

5.2.2.1 X.509 Description

A trusted Certificate Authority (CA) is licensed to validate applicants' credentials, store their public key in a X.509 [RFC5280] structure, and digitally sign it with the CA's private key. Applicants must first generate their own public and private key pair, save the private key securely, and bind the public key into an X.509 request. The **openss1 req** command is an example way to do this on Unix/Linux systems with OpenSSL¹⁷ installed. Many CAs will

¹⁷ https://www.openssl.net/

generate a certificate without receiving a request (in effect, generating the request themselves on the customer's behalf). The resulting digitally encoded structure is transmitted to the CA, vetted according to the CA's policy, and a certificate is issued. An example certificate is given below in Fig 5-1, with salient fields described.

- **Issuer:** The Certificate Authority certificate that issued and signed this end-entity certificate. Often this is an intermediate certificate that in turn was signed by either a higher intermediate certificate, or by the ultimate root. If the issuer is a well known reputable entity, its root certificate may be listed in host systems' root certificate repository.
- Subject: The entity to which this certificate is issued, in this CA. Here: www.example.com.
- **Public Key:** (this field truncated for convenience). This is the public key corresponding to the private key held by the subject. In use, clients who receive the certificate in a secure communication attempt extract the public key and use it for one of the stated key usages.
- **X509v3 Key Usage:** The use of this certificate is restricted to digital signature, key encipherment or key agreement. So an attempt to use it for encryption, for example, should result in rejection.
- X509v3 Basic Constraints: This document is an end certificate so the constraint is set to CA: FALSE. It is not a CA and cannot be used to sign downstream certificates for other entities.
- **X509v3 SubjectAltName:** Together with the Common Name in the Subject field, this represents the binding of the public key with a domain. Any attempt by another domain to transmit this certificate to try to establish a connection, should result in failure to authenticate and connection closure.
- **Signature Algorithm** (truncated for convenience). The signature generated by the CA over this certificate, demonstrating the CA's authentication of the subject and its public key.

```
Certificate:
    Data:
        Version: 3 (0x2)
        Serial Number: 760462 (0xb9a8e)
    Signature Algorithm: shalWithRSAEncryption
        Issuer: C=IL, O=ExampleCA LLC, OU=Secure Digital Certificate Signing,
CN=ExampleCA Primary Intermediate Server CA
        Validity
            Not Before: Aug 20 15:32:55 2013 GMT
            Not After: Aug 21 10:17:18 2014 GMT
        Subject: description=IOYrz4bhzFN7q1lb, C=US,
CN=www.example.com/emailAddress=admin@example.com
        Subject Public Key Info:
            Public Key Algorithm: rsaEncryption
                Public-Key: (2048 bit)
                Modulus:
```

```
00:b7:14:03:3b:87:aa:ea:36:3b:b2:1c:19:e3:a7:
                    7d:84:5b:1e:77:a2:44:c8:28:b7:c2:27:14:ef:b5:
                    04:67
                Exponent: 65537 (0x10001)
        X509v3 extensions:
            X509v3 Basic Constraints:
                CA: FALSE
            X509v3 Key Usage:
                Digital Signature, Key Encipherment, Key Agreement
            X509v3 Extended Key Usage:
                TLS Web Server Authentication
            X509v3 Subject Key Identifier:
                C2:64:A8:A0:3B:E6:6A:D5:99:36:C2:70:9B:24:32:CF:77:46:28:BD
            X509v3 Authority Key Identifier:
                keyid:EB:42:34:D0:98:B0:AB:9F:F4:1B:6B:08:F7:CC:64:2E:EF:0E:
2C:45
            X509v3 Subject Alternative Name:
                DNS:www.example.com, DNS:example.com
            X509v3 Certificate Policies:
                Policy: 2.23.140.1.2.1
                Policy: 1.3.6.1.4.1.23223.1.2.3
                  CPS: http://www.exampleCA.com/policy.txt
                  User Notice:
                    Organization: ExampleCA Certification Authority
                    Number: 1
                    Explicit Text: This certificate was issued according to
the Class 1 Validation requirements of the ExampleCA CA policy, reliance only
for the intended purpose in compliance of the relying party obligations.
            X509v3 CRL Distribution Points:
                Full Name:
                  URI:http://crl.exampleCA.com/crl.crl
            Authority Information Access:
                OCSP - URI:http://ocsp.exampleCA.com/class1/server/ocsp
                CA Issuers - URI:http://aia.exampleCA.com/certs/ca.crt
            X509v3 Issuer Alternative Name:
                URI:http://www.exampleCA.com/
    Signature Algorithm: shalWithRSAEncryption
         93:29:d1:ed:3a:2a:91:50:b4:64:1d:0f:06:8a:79:cf:d5:35:
         ba:25:39:b0:dd:c0:34:d2:7f:b3:04:5c:46:50:2b:97:72:15:
         ea:3a:4f:b6
```

Fig 5-1: Example of X.509 Certificate

5.2.2.2 X.509 Authentication

The certificate given above is an example of an end certificate. Although it claims to be signed by a well-known CA, anyone receiving this certificate in communication has the problem of authenticating that signature. For this, full PKIX authentication back to the root certificate is required. The CA issues a well-known self-signed certificate containing its public key. This is the root certificate. A set of current root certificates, often numbering in the hundreds of certificates, are held by individual browser developer and operating system supplier as their set of trusted root certificates. The process of authentication is the process of tracing the end certificate back to this root certificate, through a chain of zero or more intermediate certificates.

5.2.2.3 Certificate Revocation

Every certificate has a period of validity typically ranging from 30 days up to a number of years. There may however be reasons to revoke a certificate prior to its expiration, such as the compromise or loss of the private key [RFC5280]. The act of revocation is associated with the CA publishing a certificate revocation list. Part of authenticating a certificate chain is perusing the certificate revocation list (CRL) to determine if any certificate in the chain is no longer valid. The presence of a revoked certificate in the chain results in failure of authentication. Among the problems of CRL management, the lack of a truly real-time revocation checks leads to non-determinism in the authentication mechanism. Problems with revocation led the IETF to develop a real-time revocation management protocol, the Online Certificate Status Protocol (OCSP) [RFC6960]. Mozilla has now taken the step to deprecate CRLs in favor of OCSP.

5.2.2.4 Certificate Profiles

The Federal Public Key Infrastructure (FPKI) Policy Authority has specified profiles (called the FPIX profile) for two types of X.509 version 3 certificates that can be used for confidentiality and integrity protection of federal email systems [FPKI-CERT]. The applicable certificate profile is identified by the **KeyPurposeId** with value **id-kp-emailProtection** (1.3.6.1.5.5.7.3.4) and includes the following:

- End-Entity Signature Certificate Profile (Worksheet 5)
- Key Management Certificate Profile (Worksheet 6)

The overall FPIX profile is an instantiation of IETF's PKI profile developed by the PKIX working group (and hence called the PKIX profile) [PKIX] with unique parameter settings for Federal PKI systems. Thus a FPIX certificate profile complements the corresponding PKIX certificate profile. The following is a brief overview of the two applicable FPIX profiles referred above.

5.2.2.4.1 Overview of Key Management Certificate Profile

The public key of a Key Management certificate is used by a device (e.g., Mail Transfer Agent (MTA) in our context) to set up a session key (a symmetric key) with its transacting entity (e.g., next hop MTA in our context). The parameter values specified in the profile for this certificate type, for some of the important fields are:

- **Signature**: (of the cert issuer) If the RSA is used as the signature algorithm for signing the certificate by the CA, then the corresponding hash algorithms can only be either SHA-256 or SHA-512.
- **subjectPublicKeyInfo**: The allowed algorithms for public key are RSA, Diffie-Hellman (DH), Elliptic Curve (ECC), or Key Exchange Algorithm (KEA).

• **KeyUsage**: The keyEncipherment bit is set to 1 when the subject public key is RSA. The KeyAgreement bit is said to 1, when the subject public key is Diffie-Hellman (DH), Elliptic Curve (ECC), or Key Exchange Algorithm (KEA).

- **KeyPurposeId**: Should include the value **id-kp-emailProtection** (1.3.6.1.5.5.7.3.4)
- **subjectAltName**: Since this certificate is used by devices (as opposed to a human subject), this field should contain the DNS name or IP Address.

5.2.3 STARTTLS

Unlike the World Wide Web, where the URL indicates that the secure variant (i.e. HTTPS) is in use, an email sender has only the email address, "user@domain", to signal the destination and no way to direct that the channel must be secured. This is an issue not just on a sender to receiver basis, but also on a transitive basis as SMTP is not an end-to-end protocol but instead a protocol that sends mail messages as a series of hops. Not only is there no way to signal that message submission must be secure, there is also no way to signal that any hop in the transmission should be secure. STARTTLS was developed to address some of the shortcomings of this system.

RFC 3207 [RFC3207] describes an extension to SMTP that allows an SMTP client and server to use TLS to provide private, authenticated communication across the Internet. This gives SMTP agents the ability to protect some or all of their communications from eavesdroppers and attackers. If the client does initiate the connection over a TLS-enabled port (e.g. port 465 was previously used for SMTP over SSL) the server advertises that the STARTTLS option is available to connecting clients. The client can then issue the STARTTLS command in the SMTP command stream, and the two parties proceed to establish a secure TLS connection. An advantage of using STARTTLS is that the server can offer SMTP service on a single port, rather than requiring separate port numbers for secure and cleartext operations. Similar mechanisms are available for running TLS over IMAP and POP protocols.

When STARTTLS is initiated as a request by the server side, it may be susceptible to a downgrade attack, where a man-in-the-middle (MITM) is in place. In this case the MITM receives the STARTLS suggestion from the server reply to a connection request, and scrubs it out. The initiating client sees no TLS upgrade request and proceeds with an unsecured connection (as originally anticipated). Likewise, most MTAs default to sending over unencrypted TCP if certificate validation fails during the TLS handshake.

Domains can signal their desire to receive email over TLS by publishing a public key in their DNS records using DANE (Section 5.2.4). Domains can also configure their email servers to reject mail that is delivered without being preceded by a TLS upgrade. Unfortunately, doing so at the present time may result in email not being delivered from clients that are not capable of TLS. Furthermore, mail that is sent over TLS will still be susceptible to MITM attacks unless the client verifies the that the server's certificate matches the certificate that is advertised using DANE.

If the client wants to ensure an encrypted channel, it should initiate the TLS request directly. This is discussed in Deployable Enhanced Email Privacy (DEEP), which is current work-in-progress in the IETF. If the server wishes to indicate that an encrypted channel should be used to clients, this can be indicated through an advertisement using DANE. If the end user wants security over the message content, then the message should be encrypted using S/MIME or OpenPGP, as discussed in section 5.3.

In this long transition period towards "TLS everywhere," there will be security gaps where some MTA to MTA hop offers TCP only. In these cases, the receiving MTA suggestion of STARTTLS can be downgraded by the above MITM attack. In such cases, a channel thought secure by the end user can be compromised. A mitigating consolation is that opportunistic security is better than no security. The more mail administrators who actively deploy TLS, the fewer opportunities for effective MITM attacks. In this way global email security improves incrementally.

5.2.3.1 Recommendations

Security Recommendation 5-1: TLS capable servers must prompt clients to invoke the STARTTLS command. TLS clients should attempt to use STARTTLS for SMTP, either initially, or issuing the command when offered.

5.2.4 SMTP Security via Opportunistic DNS-based Authentication of Named Entities (DANE) Transport Layer Security (TLS)

TLS has for years solved the problem of distributing public keys by using a certificate, signed by some well-known Certification Authority (CA). Every browser developer and operating system supplier maintains a list of CA root certificates as trust-anchors. These are called the software's *root certificates* and are stored in the *root certificate store*. The PKIX procedure allows the certificate recipient to trace a certificate back to the root. So long as the root certificate remains trustworthy, and the authentication concludes successfully, the client can proceed with the connection.

Currently, there are hundreds of organizations acting as CAs on the Internet. If one CA infrastructure or vetting procedure is compromised, the attacker can obtain the CA's private key, or get issued certificates under a false name. There is no limitation of scope for the global PKI and a compromise of a single CA damages the integrity of the entire PKI system.

Aside from CA compromise, some CAs have engaged in poor security practices. For example, some CAs have issued wildcard certificates that allow the holder to issue sub-certificates for any domain or entity, anywhere in the world.¹⁸

¹⁸ For examples of poor CA issuing practices involving sub-certificates, see "Bug 724929—Remove Trustwave Certificate(s) from trusted root certificates," February 7, 2012. https://bugzilla.mozilla.org/show_bug.cgi?id=724929, Also "Bug 698753—Entrust SubCA: 512-bit key issuance and other CPS violations; malware in wild," November 8, 2011. https://bugzilla.mozilla.org/show_bug.cgi?id=698753. Also "Revoking Trust in one CNNIC Intermediate Certificate," Mozilla Security Blog, March 23, 2015. https://bugzilla.mozilla.org/security/2015/03/23/revoking-trust-in-one-cnnic-

DANE introduces mechanisms for domains to specify to clients which certificates should be trusted for the domain. With DANE, a domain can publish DNS records that declare clients should only trust certificates from a particular CA or that they should only trust only a specific certificate or public key. Essentially, DANE replaces reliance on the security provided by the CA system with reliance on the security provided by DNSSEC.

DANE complements TLS. The TLS handshake yields an encrypted connection and an X.509 certificate from server to client. ¹⁹ The TLS protocol does not define how the certificate should be authenticated. Some implementations may do this as part of the TLS handshake, and some may leave it to the application to decide. Whichever way the implementation goes, there is still a vulnerability: a CA can issue certificates for any domain, and if that CA is compromised (as has happened more than once all too recently), it can issue a replacement certificate for any domain, and take control of that server's connections. Ideally, certificate issue and delivery should be tied absolutely to the given domain. DANE creates this explicit link by allowing the server domain owner to create a TLSA resource record in the DNS [RFC6698] [RFC7671], which identifies the certificate, its public key, or a hash of either. When the client receives an X.509 certificate in the TLSA negotiation, it looks up the TLSA RR for that domain and matches the TLSA data against the certificate as part of the client's certificate validation procedure.

DANE has a number of usage models (called Certificate Usages) to accommodate users who require different forms of authentication. These Certificate Usages are given mnemonic names [RFC7218]:

- With Certificate Usage DANE-TA(2), the TLSA RR designates a trust-anchor that issued one of the certificates in the PKIX chain. [RFC7671] requires that DANE-TA(2) trust anchors be included in the server "certificate message" unless the entire certificate is specified in the TLSA record (usage 2 0 0).
- With Certificate Usage DANE-EE(3), the TLSA RR matches an end-entity, or leaf certificate.
- Certificate Usages PKIX-TA(0) and PKIX-EE(1) should not be used for opportunistic DANE TLS encryption [RFC 7672]. This is because, outside of web browsers, there is no authoritative list of trusted certificate authorities, and PKIX-TA(0) and PKIX-EE(1) require that both the client and the server have a prearranged list of mutually trusted CAs.

In DANE-EE(3) the server certificate is directly specified by the TLSA record. Thus, the certificate may be self-issued, or it may be issued by a well-known CA. The certificate may be current or expired. Indeed, operators may employ either a public or a private CA for their DANE certificates and publish a combination of "3 1 1" and "2 1 1" TLSA records, both of which should match the server chain and be monitored. This allows clients to verify using either DANE or the traditional Certificate Authority system, significantly improving reliability.

intermediate-certificate/

¹⁹ Also possibly from client to server.

Secure SMTP communications involves additional complications because of use of mail exchanger (MX) and canonical name (CNAME) DNS RRs, which may cause mail to be routed through intermediate hosts or to final destinations that reside at different domain names. [RFC 7671] and [RFC7672] describe a set of rules that are to be used for finding and interpreting DANE policy statements.

As originally defined, TLS did not offer a client the possibility to specify a particular hostname when connecting to a server; this was a problem in the case where the server offers multiple virtual hosts from one IP address, and there was a desire to associate a single certificate with a single hostname. [RFC6066] defines a set of extensions to TLS that include the Server Name Indication (SNI), allowing a client to specifically reference the desired server by hostname and the server can respond with the correct certificate.

[RFC7671] and [RFC7672] require the client to send SNI, just in case the server needs this to select the correct certificate. There is no obligation on the server to employ virtual hosting, or to return a certificate that matches the client's SNI extension. There is no obligation on the client to match anything against the SNI extension. Rather, the requirement on the client is to support at least the TLSA base domain as a reference identifier for the peer identity when performing name checks (matching against a TLSA record other than DANE-EE(3)). With CNAME expansion either as part of MX record resolution, or address resolution of the MX exchange, additional names must be supported as described in [RFC7671] and [RFC7672].

DANE matching condition also requires that the connecting server match the SubjectAltName from the delivered end certificate to the certificate indicated in the TLSA RR. DANE-EE authentication allows for the server to deliver a self-signed certificate. In effect, DANE-EE is simply a vehicle for delivering the public key. Authentication is inherent in the trust provided by DNSSEC, and the SNI check is not required.

Security Recommendation 5-2: As federal agency use requires certificate chain authentication against a known CA, Certificate Usage DANE-TA(2) is recommended when deploying DANE to specify the CA that the agency has chosen to employ. Agencies should also publish a DANE-EE(3) RR alongside the DANE-TA(2) RR for increased reliability. In both cases the TLSA record should use a selector of SPKI(1) and a Matching field type of SHA2-256(1), for parameter values of "3 1 1" and "2 1 1" respectively.

5.2.5 SMTP Strict Transport Security (SMTP STS)

Some email providers regard the requirement that DANE records be secured with DNSSEC as a major barrier to deployment. As an alternative, they have proposed SMTP Strict Transport Security²⁰, which relies on records that are announced via DNS but authenticated using records distributed via HTTPS. Essentially, SMTP STS substitutes trust in the web PKI system for trust in the DNSSEC system.

 $^{20} \textit{ SMTP Strict Transport Security}. Work in progress \ https://datatracker.ietf.org/doc/draft-ietf-uta-mta-sts/datatracker.ietf.org/doc/draft-ietf-uta-mta-sts/datatracker.ietf.org/doc/draft-ietf-uta-mta-sts/datatracker.ietf.org/doc/draft-ietf-uta-mta-sts/datatracker.ietf.org/doc/draft-ietf-uta-mta-sts/datatracker.ietf.org/doc/draft-ietf-uta-mta-sts/datatracker.ietf.org/doc/draft-ietf-uta-mta-sts/datatracker.ietf.org/doc/draft-ietf-uta-mta-sts/datatracker.ietf.org/doc/draft-ietf-uta-mta-sts/datatracker.ietf.org/doc/draft-ietf-uta-mta-sts/datatracker.ietf.org/doc/draft-ietf-uta-mta-sts/datatracker.ietf.org/doc/draft-ietf-uta-mta-sts/datatracker.ietf.org/doc/draft-ietf-uta-mta-sts/datatracker.ietf.org/doc/draft-ietf-uta-mta-sts/datatracker.ietf.org/doc/draft-ietf-uta-mta-sts/datatracker.ietf.org/doc/draft-ietf-uta-mta-sts/datatracker.ietf.org/doc/draft-ietf-uta-mta-sts/datatracker.ietf.org/doc/draft-ietf-uta-mta-sts/datatracker.ietf.org/doc/draft-ietf-uta-mta-sts/datatracker.ietf-uta-sts/datatracker.ietf-uta-sts/datatracker.ietf-uta-sts/datatracker.ietf-uta-sts/datatracker.ietf-uta-sts/datatracker.ietf-uta-sts/datatracker.ietf-uta-sts/datatracker.ietf-uta-sts/datatracker.ietf-uta-sts/datatracker.ietf-uta-sts/datatracker.ietf-uta-sts/datatracker.ietf-uta-sts/datatrack$

At the present time there was no publicly available SMTP STS implementations and only a single SMTP STS Internet draft has been posted. Therefore, it is not possible for organizations to deploy SMTP STS at the present time. If SMTP STS is adopted, and if the final form resembles the current Internet draft, it will be possible to deploy DANE and SMTP STS in parallel.

5.2.6 Deployable Enhanced Email Privacy (DEEP)

STARTTLS is an opportunistic protocol. A client may issue the STARTTLS command to initiate a secure TLS connection; the server may support it as a default connection, or may only offer it as an option after the initial connection is established.

Deployable Enhanced Email Privacy (DEEP)²¹ is an IETF work-in-progress that proposes a security improvement to this protocol by advocating that clients initiate TLS directly over POP, IMAP or SMTP submission software. This work proposes a confidence level that indicates an assurance of confidentiality between a given sender domain and a given receiver domain. This aims to provide a level of assurance that current usage does not.

DEEP is currently not ready for deployment. Until DEEP is fully matured and standardized, the use of STARTTLS is recommended for servers to signal to clients that TLS is preferred. In the future, the principle of client initiation of TLS for email connections should be adhered to in protocol design.

5.3 Email Content Security

End users and their institutions have an interest in rendering the contents of their messages completely secure against unauthorized eyes. They can take direct control over message content security using either S/MIME [RFC5751] or OpenPGP [RFC4880]. In each of these protocols, the sender signs a message with a private key, and the receiver authenticates the signature with the public key obtained (somehow) from the sender. Signing provides a guarantee of the message source, but any man in the middle can use the public key to decode and read the signed message. For proof against unwanted readers, the sender encrypts a message with the recipient's public key, obtained (somehow) from the receiver. The receiver decrypts the message with the corresponding private key, and the content is kept confidential from mailbox to mailbox. Both S/MIME and OpenPGP are protocols that facilitate signing and encryption, but secure open distribution of public keys is still a hurdle. Two recent DANE protocols have been proposed to address this. The SMIMEA (for S/MIME certificates) and OPENPGPKEY (for OpenPGP keys) initiatives specify new DNS RR types for storing email end user key material in the DNS. S/MIME and SMIMEA are described in subsection 5.3.1 while OpenPGP and OPENPGPKEY are described in subsection 5.3.2.

5.3.1 S/MIME and SMIMEA

S/MIME is a protocol that allows email users to authenticate messages by digitally signing with

²¹ Mail User Agent Strict Transport Security (MUA-STS). Work in Progress https://datatracker.ietf.org/doc/draft-ietf-uta-email-deep/

a private key, and including the public key in an attached certificate. The recipient of the message performs a PKIX validation on the certificate, authenticating the message's originator. On the encryption side, the S/MIME sender encrypts the message text using the public key of the recipient, which was previously distributed using some other, out of band, method. Within an organization it is common to obtain a correspondent's S/MIME certificate is from an LDAP directory server. Another way to obtain a S/MIME certificate is by exchanging digitally signed messages.

S/MIME had the advantage of being based on X.509 certificates, allowing existing software and procedures developed for X.509 PKI to be used for email. Hence, where the domain-owning enterprise has an interest in securing the message content, S/MIME is preferred.

The Secure/Multipurpose Internet Mail Extensions (S/MIME) [RFC5751] describes a protocol that will sign, encrypt or compress some, or all, of the body contents of a message. Signing is done using the sender's private key, while encryption is done with the recipient's known public key. Encryption, signing and compression can be done in any order and any combination. The operation is applied to the body, not the RFC 5322 headings of the message. In the signing case, the certificate containing the sender's public key is also attached to the message.

The receiver uses the associated public key to authenticate the message, demonstrating proof of origin and non-repudiation. The usual case is for the receiver to authenticate the supplied certificate using PKIX back to the certificate Authority. Users who want more assurance that the key supplied is bound to the sender's domain will advocate for the use of the work-in-progress DANE/SMIMEA mechanism²² in which the certificate and key can be independently retrieved from the DNS and authenticated per the DANE mechanism described in Sub-section 5.2.5, above. The user who wants to encrypt a message retrieves the receiver's public key: which may have been sent on a prior signed message. If no prior signed message is at hand, or if the user seeks more authentication than PKIX, then the key can be retrieved from the DNS in an SMIMEA record. The receiver decrypts the message using the corresponding private key, and reads or stores the message as appropriate.

²² Using Secure DNS to Associate Certificates with Domain Names for S/MIME. Work in Progress https://datatracker.ietf.org/doc/draft-ietf-dane-smime/

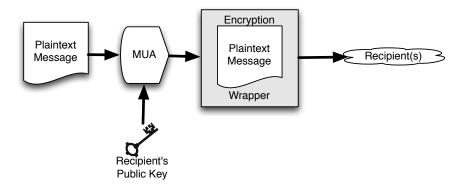


Fig 2-4: Sending an Encrypted Email

To send a S/MIME encrypted message (Fig 2-4) to a user, the sender must first obtain the recipient's X.509 certificate and use the certificate's public key to encrypt the composed message. When the encrypted message is received, the recipient's MUA uses the private portion of the key pair to decrypt the message for reading. In this case the sender must possess the recipient's certificate before sending the message.

An enterprise looking to use S/MIME to provide email confidentiality will need to obtain or produce credentials for each end user in the organization. An organization can generate its own root certificate and give its members a certificate generated from that root, or purchase certificates for each member from a well-known Certificate Authority (CA).

Using S/MIME for end-user encryption is further complicated by the need to distribute each end-users' certificate to potential senders. Traditionally this is done by having correspondents exchange email messages that are digitally signed but not encrypted, since signed messages include public keys. Alternatively, organizations can configure LDAP servers to make S/MIME public keys available as part of a directory lookup; mail clients such as Outlook and Apple Mail can be configured to query LDAP servers for public keys necessary for message encryption.

5.3.1.1 S/MIME Recommendations

Official use requires certificate chain authentication against a known Certificate Authority.

Current MUAs use S/MIME private keys to decrypt the email message each time it is displayed, but leave the message encrypted in the email store. This mode of operation is not recommended, as it forces the recipient of the encrypted email to maintain their private key indefinitely. Instead, the email should be decrypted prior to being stored in the mail store. The mail store, in turn, should be secured using an appropriate cryptographic technique (for example, disk encryption), extending protection to both encrypted and unencrypted email. If it is necessary to store mail encrypted on the mail server (for example, if the mail server is outside the control of the enduser's organization), then the messages should be re-encrypted with a changeable session key on a message-by-message basis.

Where the DNS performs canonicalization of email addresses, a client requesting a hash encoded OPENPGPKEY or SMIMEA RR shall perform no transformation on the left part of the address offered, other than UTF-8 and lower-casing. This is an attempt to minimize the queries needed to

discover a S/MIME certificate in the DNS for newly learned email addresses and allow for initial email to be sent encrypted (if desired).

5.3.2 OpenPGP and OPENPGPKEY

OpenPGP [RFC4880] is a proposed Internet Standard for providing authentication and confidentiality for email messages. Although similar in purpose to S/MIME, OpenPGP is distinguished by using message and key formats that are built on the "Web of Trust" model (see Section 2.4.3).

The OpenPGP standard is implemented by PGP-branded software from Symantec²³ and by the open source GNU Privacy Guard.²⁴ These OpenPGP programs have been widely used by activists and security professionals for many years, but have never gained a widespread following among the general population owing to usability programs associated with installing the software, generating keys, obtaining the keys of correspondents, encrypting messages, and decrypting messages. Academic studies have found that even "easy-to-use" versions of the software that received good reviews in the technical media for usability were found to be not usable when tested by ordinary computer users. [WHITTEN1999]

Key distribution was an early usability problem that OpenPGP developers attempted to address. Initial efforts for secure key distribution involved *key distribution parties*, where all participants are known to and can authenticate each other. This method does a good job of authenticating users to each other and building up webs of trust, but it does not scale at all well, and it is not greatly useful where communicants are geographically widely separated.

To facilitate the distribution of public keys, a number of publicly available key servers have been set up and they have been in operation for many years. Among the more popular of these is the pool of SKS keyservers²⁵. Users can freely upload public keys on an opportunistic basis. In theory, anyone wishing to send a PGP user encrypted content can retrieve that user's key from the SKS server, use it to encrypt the message, and send it. However, there is no authentication of the identity of the key owners: an attacker can upload their own key to the key server, then intercept the email sent to the unsuspecting user.

A renewed interest in personal control over email authentication and encryption has led to further work within the IETF on key sharing, and the DANE mechanism [RFC7929] is being adopted to place a domain and user's public key in an OPENPGPKEY record in the DNS. Unlike DANE/TLS and SMIMEA, OPENPGPKEY does not use X.509 certificates, or require full PKIX authentication as an option. Instead, full trust is placed in the DNS records as certified by DNSSEC: The domain owner publishes a public key together with minimal 'certificate' information. The key is available for the receiver of a signed message to authenticate, or for the sender of a message to encrypt.

_

²³ http://www.symantec.com/products-solutions/families/?fid=encryption

²⁴ https://www.gnupg.org/

An incomplete list of well known keyservers can be found at https://www.sks-keyservers.net

Security Recommendation 5-3: For Federal use OpenPGP is not preferred for message confidentiality. Use of S/MIME with a certificate signed by a known CA is preferred.

5.3.2.1 Recommendations

Where an institution requires signing and encryption of end-to-end email, S/MIME is preferred over OpenPGP. Like the S/MIME discussion above, if used the email should be decrypted prior to being stored in the mail store. The mail store, in turn, should be secured using an appropriate cryptographic technique (for example, disk encryption), extending protection to both encrypted and unencrypted email. If it is necessary to store mail encrypted on the mail server (for example, if the mail server is outside the control of the end-user's organization), then the messages should be re-encrypted with a changeable session key on a message-by-message basis. In addition, where the DNS performs canonicalization of email addresses, a client requesting a hash encoded OPENPGPKEY or SMIMEA RR shall perform no transformation on the left part of the address offered, other than UTF-8 and lower-casing.

5.4 Security Recommendation Summary

Security Recommendation 5-1: TLS capable servers must prompt clients to invoke the STARTTLS command. TLS clients should attempt to use STARTTL for SMTP, either initially, or issuing the command when offered

Security Recommendation 5-2: Official use requires certificate chain authentication against a known CA and use DANE-TA Certificate Usage values when deploying DANE.

Security Recommendation 5-3: Do not use OpenPGP for message confidentiality. Instead, use S/MIME with a certificate that is signed by a known CA.

6 Reducing Unsolicited Bulk Email

6.1 Introduction

Unsolicited Bulk Email (UBE) has an analogy with 'beauty', in that it is often in the eye of the beholder. To some senders, it is a low-cost marketing campaign for a valid product or service. To many receivers and administrators, it is a scourge that fills up message inboxes and a vector for criminal activity or malware. Both of these views can be true, as the term Unsolicited Bulk Email (or *spam*, as it is often referred to) comprises a wide variety of email received by an enterprise.

6.2 Why an Organization May Want to Reduce Unsolicited Bulk Email

While some unsolicited email is from legitimate marketing firms and may only rise to the level of nuisance, it can also lead to increased resource usage in the enterprise. UBE can end up filling up user inbox storage, consume bandwidth in receiving and consume end user's time as they sort through and delete unwanted email. However, some UBE may rise to the level of legitimate threat to the organization in the form of fraud, illegal activity, or the distribution of malware.

Depending on the organization's jurisdiction, UBE may include advertisements for goods or services that are illegal. Enterprises or organizations may wish to limit their employees' (and users') exposure to these offers. Other illegitimate UBE are fraud attempts aimed at the users of a given domain and used to obtain money or private information. Lastly, some UBE is simply a Trojan horse aimed at trying to infiltrate the enterprise to install malware.

6.3 Techniques to Reduce Unsolicited Bulk Email

There are a variety of techniques an email administrator can use to reduce the amount of UBE delivered to end user's inboxes. Enterprises can use one or multiple technologies to provide a layered defense against UBE since no solution is completely effective against all UBE. Administrators should consider using a combination of tools for processing incoming, and outgoing email.

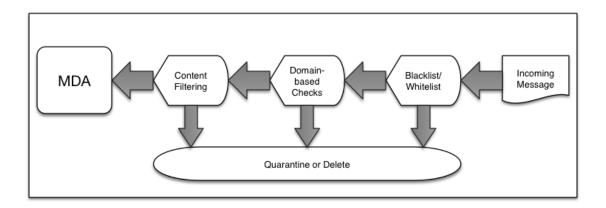


Fig 6-1 Inbound email "pipeline" for UBE filtering

These techniques can be performed in serial as a "pipeline" for both incoming and outgoing email [REFARCH]. Less computationally expensive checks should be done early in the pipeline

to prevent wasted effort later. For example, a UBE/SMTP connection that would be caught and refused by a blacklist filter should be done before more computationally expensive content analysis is performed on an email that will ultimately be rejected or deleted. In Figure 6-1, an example pipeline for incoming email checks is given. Fig 6-2 shows an example outbound pipeline for email checks.

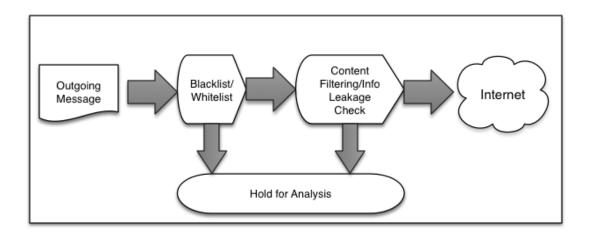


Fig 6-2 Outbound email "pipeline" for UBE filtering

6.3.1 Approved/Non-approved Sender Lists

The most basic technique to reduce UBE is to simply accept or deny messages based on some list of known bad or known trusted senders. This is often the first line of UBE defense utilized by an enterprise because if a message was received from a known bad sender, it could reasonably be dropped without spending resources in further processing. Or email originating from a trusted source could be marked so as not to be subject to other anti-UBE checks and inadvertently deleted or thrown out.

A non-approved sender list can be composed of individual IP address, IP block, or sending domain basis [RFC5782]. For example, it is normal for enterprises to refuse email from senders using a source address that has not be allocated, or part of a block reserved for private use (such as 192.168/16). Or an administrator could choose to not accept email from a given domain if the have a reason to assume that they have no interaction with senders using a given domain. This could be the case where an organization does not do business with certain countries and may refuse mail from senders using those ccTLDs.

Given the changing nature of malicious UBE, static lists are not effective. Instead, a variety of third party services produce dynamic lists of known bad UBE senders that enterprise administrators can subscribe to and use. These lists are typically accessed by DNS queries and include the non-commercial ventures such as the Spamhaus Project²⁶ and the Spam and Open

_

²⁶ https://www.spamhaus.org/

Relay Blocking System (SORBS)²⁷, as well as commercial vendors such as SpamCop.²⁸ An extensive list of DNS-based blacklists can be found at http://www.dnsbl.info. Because an individual service may be unavailable many organizations configure their mailers to use multiple lists. Email administrators should use these services to maintain a dynamic reject list rather than attempting to maintain a static list for a single organization.

An *approved list* is the opposite of a non-approved list. Instead of refusing email from a list of known bad actors, an approved list is composed of known trusted senders. It is often a list of business partners, community members, or similar trusted senders that have an existing relationship with the organization or members of the organization. This does not mean that all email sent by members on an approved list should be accepted without further checks. Email sent by an approved sender may not be subject to other anti-UBE checks but may still be checked for possible malware or malicious links. Email administrators wishing to use approved list should be very stringent about which senders make the list. Frequent reviews of the list should also occur to remove senders when the relationship ends, or add new members when new relationships are formed. Some email tools allow for end users to create their own approved list, so administrators should make sure end users does not approve a known bad sender.

A list of approved/non-approved receivers can also be constructed for outgoing email to identify possible victims of malicious UBE messages or infected hosts sending UBE as part of a botnet. That is, a host or end user sending email to a domain, or setting the message-From: address domain to one listed in a non-approved receiver list. Again since this is a relatively easy (computational-wise) activity, it should be done before any more intensive scanning tools are used.

6.3.2 Domain-based Authentication Techniques

Techniques that use sending policy encoded in the DNS such as Sender Policy Framework (SPF) and DomainKeys Identified Mail (DKIM) and Domain-based Message Authentication and Reporting Conformance (DMARC) can also be used to reduce some UBE. Receiving MTAs use these protocols to see if a message was sent by an authorized sending MTA for the purported domain. These protocols are discussed in Section 4 and should be utilized by email administrators for both sending and receiving email.

These protocols only authenticate that an email was sent by a mail server that is considered a valid email sender by the purported domain and does not authenticated the contents of the email message. Messages that pass these checks should not automatically be assumed to not be UBE, as a malicious bulk email sender can easily set up and use their own sending infrastructure to pass these checks. Likewise, malicious code that uses an end user's legitimate account to send email will also pass domain-based authentication checks.

Domain-based authentication checks require more processing by the receiver MTA and thus should be performed on any mail that has passed the first set of blacklist checks. These checks do

²⁷ http://www.sorbs.net/

²⁸ https://www.spamcop.net/

not require the MTA to have the full message and can be done before any further and more computationally expensive content checks.²⁹

6.3.3 Content Filtering

The third type of UBE filtering measures involves analysis of the actual contents of an email message. These filtering techniques examine the content of a mail message for words, phrases or other elements (images, web links, etc.) that indicate that the message may be UBE.

Examining the textual content of an email message is done using word/phrase filters or Bayesian filters [UBE1] to identify possible UBE. Since these techniques are not foolproof, most tools that use these techniques allow for administrators or end users to set the threshold for UBE identification or allow messages to be marked as possible UBE to prevent false positives and the deletion of valid transactional messages.

Messages that contain URLs or other non-text elements (or attachments) can also be filtered and tested for possible malware, UBE advertisements, etc. This could be done via blacklisting (blocking email containing links to known malicious sites) or by opening the links in a sandboxed browser-like component³⁰ in an automated fashion to record the results. If the activity corresponds to anomalous or known malicious activity the message will be tagged as malicious UBE and deleted before placed into the end-user's in-box.

Content filtering and URL analysis is more computationally expensive than other UBE filtering techniques since the checks are done over the message contents. This means the checks are often done after blacklisting and domain-based authentication checks have completed. This avoids accepting and processing email from a known bad or malicious sender.

Content filtering could also be applied to outgoing email to identify possible botnet infection or malicious code attempting to use systems within the enterprise to send UBE. Some content filters may include organization specific filters or keywords to prevent loss of private or confidential information.

6.4 User Education

The final line of defense against malicious UBE is an educated end user. An email user that is aware of the risks inherent to email should be less likely to fall victim to fraud attempts, social engineering or convinced into clicking links containing malware. While such training may not stop all suspicious email, often times an educated end user can detect and avoid malicious UBE that passes all automated checks.

How to setup a training regime that includes end user education on the risks of UBE to the enterprise is beyond the scope of this document. There are several federal programs to help in

_

²⁹ Messages are transmitted incrementally with SMTP, header by header and then body contents and attachments. This allows for incremental and 'just-in-time' header and content filtering.

³⁰ Sometimes called a "detonation chamber"

end user IT security training such as the "Stop. Think. Connect." program from the Department of Homeland Security (DHS). Individual organizations should tailor available IT security education programs to the needs of their organization.

User education does not fit into the pipeline model in Section 6.3 above as it takes place at the time the end user views the email using their MUA. At this point all of the above techniques have failed to identify the threat that now has been placed in the end user's in-box. For outgoing UBE, the threat is being sent out (possibly using the user's email account) via malicious code installed on the end user's system. User education can help to prevent users from allowing their machines to become infected with malicious code, or teach them to identify and remediate the issue when it arises.

.

³¹ http://www.dhs.gov/stopthinkconnect

7 End User Email Security

7.1 Introduction

In terms of the canonical email processing architecture as described in Section 2, the client may play the role of the MUA. In this section we will discuss clients and their interactions and constraints through POP3, IMAP, and SMTP. The range of an end user's interactions with a mailbox is usually done using one of two classes of clients: webmail clients and standalone clients. These communicate with the mailbox in different ways. Webmail clients use HTTPS. These are discussed in section 7.2. Mail client applications for desktop or mobile may use IMAP or POP3 for receiving and SMTP for sending and these are examined in section 7.3. There is also the case of command line clients, the original email clients, and still used for certain embedded system accesses. However, these represent no significant proportion of the enterprise market and will not be discussed in this document.

7.2 Webmail Clients

Many enterprises permit email access while away from the workplace or the corporate LAN. The mechanisms for this are access via VPN or a web interface through a browser. In the latter case the security posture is determined at the web server. Actual communication between client and server is conducted over HTTP or HTTPS. Federal agencies implementing a web-based solution should refer to NIST SP 800-95 [SP800-95] and adhere to other federal policies regarding web-based services. Federal agencies are required to provide a certificate that can be authenticated through PKIX to a well-known trust-anchor. An enterprise may choose to retain control of its own trusted roots. In this case, DANE can be used to configure a TLSA record and authenticate the certificate using the DNS (see Section 5.2.5).

7.3 Standalone Clients

For the purposes of this guide, *standalone client* refers to a software component used by an end user to send and/or receive email. Examples of such clients include Mozilla Thunderbird and Microsoft Outlook. These components are typically found on a host computer, laptop or mobile device. These components may have many features beyond basic email processing but these are beyond the scope of this document.

Sending requires connecting to an MSA or an MTA using SMTP. This is discussed in Section 7.3.2. Receiving is typically done via POP3 and IMAP,³² and mailbox management differs in each case.

7.3.1 Sending via SMTP

Email message submission occurs between a client and a server using the Simple Mail Transfer Protocol (SMTP) [RFC5321], either using port 25 or 993. The client is operated by an end-user

³² Other protocols (MAPI/RPC or proprietary protocols will not be discussed.

and the server is hosted by a public or corporate mail service. Clients should authenticate using client authentication schemes such as usernames and passwords or PKI-based authentication as provided by the protocol.

It is further recommend that the connection between the client and MSA is secured using TLS [RFC5246], associated with the full range of protective measures described in Section 5.2.

7.3.2 Receiving via IMAP

Email message receiving and management occurs between a client and a server using the Internet Message Access Protocol (IMAP) protocol [RFC3501] over port 143. A client may be located anywhere on the Internet, establish a transport connection with the server, authenticate itself, and manipulate the remote mailbox with a variety of commands. Depending on the server implementation it is feasible to have access to the same mailbox from multiple clients. IMAP has operations for creating, deleting and renaming mailboxes, checking for new messages, permanently removing messages, parsing, searching and selective fetching of message attributes, texts and parts thereof. It is equivalent to local control of a mailbox and its folders.

Establishing a connection with the server over TCP and authenticating to a mailbox with a username and password sent without encryption is not recommended. IMAP clients should connect to servers using TLS [RFC5246], associated with the full range of applicable protective measures described in Section 5.2.

7.3.3 Receiving via POP3

Before IMAP [RFC3501] was invented, the Post Office Protocol (POP3) had been created as a mechanism for remote users of a mailbox to connect to, download mail, and delete it off the server. It was expected at the time that access be from a single, dedicated user, with no conflicts. Provision for encrypted transport was not made.

The protocol went through an evolutionary cycle of upgrade, and the current instance, POP3 [RFC5034] is aligned with the Simple Authentication Security Layer (SASL) [RFC4422] and optionally operated over a secure encrypted transport layer, TLS [RFC5246]. POP3 defines a simpler mailbox access alternative to IMAP, without the same fine control over mailbox file structure and manipulation mechanisms. Users who access their mailboxes from multiple hosts or devices are recommended to use IMAP clients instead, to maintain synchronization of clients with the single, central mailbox.

Clients with POP3 access should configure them to connect over TLS, associated with the full range of protective measures described above in Section 5.2, Email Transmission Security.

Security Recommendation 7-1: IMAP and POP3 clients are recommended to connect to servers using TLS [RFC5246] associated with the full range of protective measures described in section 5.2, Email Transmission Security. Connecting with unencrypted TCP and authenticating with username and password is strongly discouraged.

7.4 Mailbox Security

The security of data in transit is only useful if the security of data at rest can be assured. This means maintaining confidentiality at the sender and receiver endpoints of:

- The user's information (e.g. mailbox contents), and
- Private keys for encrypted data.

Confidentiality and encryption for data in transit is discussed in Section 7.4.1, while confidentiality of data at rest is discussed in Section 7.4.2.

7.4.1 Confidentiality of Data in Transit

A common element for users of TLS for SMTP, IMAP and POP3, as well as for S/MIME and OpenPGP, is the need to maintain current and accessible private keys, as used for decryption of received mail, and signing of authenticated mail. A range of different users require access to these disparate private keys:

- The email server must have use of the private key used for TLS and the private key must be protected.
- The end user (and possibly an enterprise security administrator) must have access to private keys for S/MIME or OpenPGP message signing and decryption.

Special care is needed to ensure that only the relevant parties have access and control over the respective keys. For federal agencies, this means compliance with all relevant policy and best practice on protection of key material [SP800-57pt1].

Security Consideration 7-2: Enterprises should establish a cryptographic key management system (CKMS) for keys associated with protecting email sessions with end users. For federal agencies, this means compliance with all relevant policy and best practice on protection of key material [SP800-57pt1].

7.4.2 Confidentiality of Data at Rest

This publication is about securing email and its associated data. This is one aspect of securing data in motion. To the extent that email comes to rest in persistent storage in mailboxes and file stores, there is some overlap with NIST SP 800-111 [SP800-111].

There is an issue in the tradeoff between accessibility and confidentiality when using mailboxes as persistent storage. End users and their organizations are expected to manage their own private keys, and historical versions of these may remain available to decrypt mail encrypted by communicating partners, and to authenticate (and decrypt) cc: mail sent to partners, but also stored locally. Partners who sign their mail, and decrypt received mail, make their public keys available through certificates, or through DANE records (i.e. TLSA, OPENPGPKEY, SMIMEA) in the DNS. These certificates generally have a listed expiry date and are rolled over and replaces with new certificates containing new keys. Such partners' mail stored persistently in a mailbox beyond the key expiry and rollover date may cease to be readable if the mailbox owner does not maintain a historical inventory of partners' keys and certificates. For people who use their

mailboxes as persistent, large-scale storage, this can create a management problem. If keys cannot be found, historical encrypted messages cannot be read.

We recommend that email keys for S/MIME and OpenPGP only be used for messages in transit. Messages intended for persistent local storage should be decrypted, stored in user controllable file store, and if necessary re-encrypted with user controlled keys. For maximum security all email should be stored encrypted—for example, with a cryptographic file system.

Security Recommendation 7-3: Cryptographic keys used for encrypting data in persistent storage (e.g. in mailboxes) should be different from keys used for transmission of email messages.

7.5 Security Recommendation Summary

Security Recommendation 7-1: IMAP and POP3 clients are recommended to connect to servers using TLS [RFC5246] associated with the full range of protective measures described in section 5.2, Email Transmission Security. Connecting with unencrypted TCP and authenticating with username and password is strongly discouraged.

Security Consideration 7-2: Enterprises should establish a cryptographic key management system (CKMS) for keys associated with protecting email sessions with end users. For federal agencies, this means compliance with all relevant policy and best practice on protection of key material [SP800-57pt1].

Security Recommendation 7-3: Cryptographic keys used for encrypting data in persistent storage (e.g. in mailboxes) should be different from keys used for transmission of email messages.

Appendix A—Acronyms

Selected acronyms and abbreviations used in this paper are defined below.

DHS Department of Homeland Security

DKIM DomainKeys Identified Mail

DMARC Domain-based Message Authentication, Reporting and Conformance

DNS Domain Name System

DNSSEC Domain Name System Security Extensions

FISMA Federal Information Security Management Act

FRN Federal Network Resiliency

IMAP Internet Message Access Protocol

MDA Mail Delivery Agent

MSA Mail Submission Agent
MTA Mail Transport Agent

MUA Mail User Agent

MIME Multipurpose Internet Message Extensions

NIST SP NIST Special Publication

PGP/OpenPGP Pretty Good Privacy

PKI Public Key Infrastructure

POP3 Post Office Protocol, Version 3

RR Resource Record

S/MIME Secure/Multipurpose Internet Mail Extensions

SMTP Simple Mail Transport Protocol

SPF Sender Policy Framework

TLS Transport Layer Security

VM Virtual Machine

VPN Virtual Private Network

Appendix B—References

B.1 NIST Publications

- [FIPS 201] Federal Information Processing Standards Publication 201-2: *Personal Identity Verification (PIV) of Federal Employees and Contractors*. National Institute of Standards and Technology, Gaithersburg, Maryland, August 2013. http://nvlpubs.nist.gov/nistpubs/FIPS/NIST.FIPS.201-2.pdf
- [SP800-45] NIST Special Publication 800-45 version 2. *Guidelines on Electronic Mail Security*. National Institute of Standards and Technology, Gaithersburg, Maryland, Feb. 2007. http://csrc.nist.gov/publications/nistpubs/800-45-version2/SP800-45v2.pdf
- [SP800-52] NIST Special Publication 800-52r1. *Guidelines for the Selection, Configuration, and Use of Transport Layer Security (TLS) Implementations*. National Institute of Standards and Technology, Gaithersburg, Maryland, Aug 2014. http://nvlpubs.nist.gov/nistpubs/SpecialPublications/NIST.SP.800-52r1.pdf
- [SP800-53] NIST Special Publication 800-53r4. Security and Privacy Controls for Federal Information Systems and Organizations. National Institute of Standards and Technology, Gaithersburg, Maryland, Arp 2013. http://nvlpubs.nist.gov/nistpubs/SpecialPublications/NIST.SP.800-53r4.pdf
- [SP800-57pt1] NIST Special Publication 800-57 Part 1 Rev 3. Recommendation for Key

 Management Part 1: General (Revision 3). National Institute of Standards
 and Technology, Gaithersburg, Maryland, July 2012.

 http://csrc.nist.gov/publications/nistpubs/800-57/sp80057_part1_rev3_general.pdf
- [SP800-57pt3] NIST Special Publication 800-57 Part 3 Rev 1. Recommendation for Key Management Part 3: Application-Specific Key Management Guidance. National Institute of Standards and Technology, Gaithersburg, Maryland, Jan 2015. http://nvlpubs.nist.gov/nistpubs/SpecialPublications/NIST.SP.800-57Pt3r1.pdf
- [SP800-81] NIST Special Publication 800-81 Revision 2, Secure Domain Name System (DNS Deployment Guide, National Institute of Standards and Technology, Gaithersburg, Maryland, Sept 2013. http://nvlpubs.nist.gov/nistpubs/SpecialPublications/NIST.SP.800-81-2.pdf.
- [SP800-95] NIST Special Publication 800-95. *Guide to Secure Web Services*. National Institute of Standards and Technology, Gaithersburg, Maryland, Aug 2007. http://csrc.nist.gov/publications/nistpubs/800-95/SP800-95.pdf

[SP800-111] NIST Special Publication 800-111. *Guide to Storage Encryption Technologies for End User Devices*. National Institute of Standards and Technology, Gaithersburg, Maryland, Nov 2007. http://csrc.nist.gov/publications/nistpubs/800-111/SP800-111.pdf

Trustworthy Email

- [SP800-130] NIST Special Publication 800-130. *A Framework for U.S. Federal Cryptographic Key Management Systems (CKMS)*. National Institute of Standards and Technology, Gaithersburg, Maryland, Aug 2013. http://nvlpubs.nist.gov/nistpubs/SpecialPublications/NIST.SP.800-130.pdf
- [SP800-152] NIST Special Publication 800-152. *A Profile for Designing Cryptographic Key Management Systems*. National Institute of Standards and Technology, Gaithersburg, Maryland, Oct 2015. http://nvlpubs.nist.gov/nistpubs/SpecialPublications/NIST.SP.800-152.pdf

B.2 Core Email Protocols

NIST SP 800-177

- [STD35] J. Myers and M. Rose. *Post Office Protocol Version 3*. Internet Engineering Task Force Standard 35. May 1996. https://datatracker.ietf.org/doc/rfc1939/
- [RFC2045] N. Freed and N. Borenstein. *Multipurpose Internet Mail Extensions* (MIME) Part One: Format of Internet Message Bodies. Internet Engineering Task Force Request for Comments 2045, Nov 1996. https://datatracker.ietf.org/doc/rfc2045/
- [RFC2046] N. Freed and N. Borenstein. *Multipurpose Internet Mail Extensions*(MIME) Part Two: Media Types Internet Engineering Task Force Request for Comments 2046, Nov 1996. https://datatracker.ietf.org/doc/rfc2046/
- [RFC2047] N. Freed and N. Borenstein. *Multipurpose Internet Mail Extensions* (MIME) Part Three: Message Headers for Non-ASCII Text Internet Engineering Task Force Request for Comments 2047, Nov 1996. https://datatracker.ietf.org/doc/rfc2047/
- [RFC2822] P. Resnick. *Internet Message Format*. Internet Engineering Task Force Request for Comments 2822, Apr 2001. https://datatracker.ietf.org/doc/rfc2822/
- [RFC3501] M. Crispin. *INTERNET MESSAGE ACCESS PROTOCOL VERSION Arev1*. Internet Engineering Task Force Request for Comments 3501, Mar 2003. https://datatracker.ietf.org/doc/rfc3501/
- [RFC3696] J. Klensin. Application Techniques for Checking and Transformation of Names. Internet Engineering Task Force Request for Comments 3696, Feb

2004. https://datatracker.ietf.org/doc/rfc3696/

[RFC5321] J. Klensin. *Simple Mail Transfer Protocol*. Internet Engineering Task Force Request for Comments 5321, Apr 2008. https://datatracker.ietf.org/doc/rfc5321/

[RFC5322] P. Resnick. *Internet Message Format*. Internet Engineering Task Force Request for Comments 5322, Oct 2008. https://datatracker.ietf.org/doc/rfc5322/

[RFC7601] M. Kucherawy. Message Header Field for Indicating Message
Authentication Status. Internet Engineering Task Force Request for
Comments 7601, Aug 2015. https://datatracker.ietf.org/doc/rfc7601/

B.3 Sender Policy Framework (SPF)

[HERZBERG Amir Herzberg. 2009. DNS-based email sender authentication mechanisms: A critical review. *Computer. Security.* 28, 8 (November 2009), 731-742. DOI=10.1016/j.cose.2009.05.002

http://dx.doi.org/10.1016/j.cose.2009.05.002

[RFC7208] S. Kitterman. Sender Policy Framework (SPF) for Authorizing Use of Domains in Email, Version 1. Internet Engineering Task Force Request for Comments 7208, Apr 2014. https://datatracker.ietf.org/doc/rfc7208/

[SPF1] Considerations and Lessons Learned for Federal Agency Implementation of DNS Security Extensions and E-mail Authentication. Federal CIO Council Report. Nov. 2011. https://cio.gov/wp-content/uploads/downloads/2013/05/DNSSEC-and-E-Mail-Authentication-Considerations-and-Lessons-Learned.pdf

B.4 DomainKeys Identified Mail (DKIM)

[RFC4686] J. Fenton. *Analysis of Threats Motivating DomainKeys Identified Mail* (DKIM). Internet Engineering Task Force Request for Comments 4686, Sept 2006. https://www.ietf.org/rfc/rfc4686.txt

[RFC5863] T. Hansen, E. Siegel, P. Hallam-Baker and D. Crocker. *DomainKeys Identified Mail (DKIM) Development, Deployment, and Operations*.

Internet Engineering Task Force Request for Comments 5863, May 2010. https://datatracker.ietf.org/doc/rfc5863/

[RFC6376]	D. Cocker, T. Hansen, M. Kucherawy. DomainKeys Identified Mail
	(DKIM) Signatures. Internet Engineering Task Force Request for
	Comments 6376, Sept 2011. https://datatracker.ietf.org/doc/rfc6376/

[RFC6377] M. Kucherawy. *DomainKeys Identified Mail (DKIM) and Mailing Lists*.

Internet Engineering Task Force Request for Comments 6377, Sept 2011.

https://datatracker.ietf.org/doc/rfc6377/

B.5 Domain-based Message Authentication, Reporting and Conformance (DMARC)

- [RFC6591] H. Fontana. Authentication Failure Reporting Using the Abuse Reporting Format. Internet Engineering Task Force Request for Comments 6591, Nov 2007. https://datatracker.ietf.org/doc/rfc6591/
- [RFC7489] M. Kucherawy and E. Zwicky. *Domain-based Message Authentication, Reporting, and Conformance (DMARC)*. Internet Engineering Task Force Request for Comments 7489, March 2015. https://datatracker.ietf.org/doc/rfc7489/

B.6 Cryptography and Public Key Infrastructure (PKI)

- [RFC3207] P. Hoffman. SMTP Service Extension for Secure SMTP over Transport Layer Security. Internet Engineering Task Force Request for Comments 3207, Feb 2002. https://datatracker.ietf.org/doc/rfc3207/
- [RFC3156] M. Elkins, D. Del Torto, R. Levien and T. Roessler. *MIME Security with OpenPGP*. Internet Engineering Task Force Request for Comments 3156, Aug 2001. https://datatracker.ietf.org/doc/rfc3156/
- [RFC4422] A. Melnikov and K. Zeilenga. *Simple Authentication and Security Layer* (SASL). Internet Engineering Task Force Request for Comments 4422, June 2006. https://datatracker.ietf.org/doc/rfc4422/
- [RFC4880] J. Callas, L. Donnerhacke, H. Finney, D. Shaw and R. Thayer. *OpenPGP Message Format*. Internet Engineering Task Force Request for Comments 4880, Nov 2007. https://datatracker.ietf.org/doc/rfc4880/
- [RFC5034] R. Siemborski and A. Menon-Sen. *The Post Office Protocol (POP3) Simple Authentication and Security Layer (SASL) Authentication Mechanism*. Internet Engineering Task Force Request for Comments 5034, July 2007. https://datatracker.ietf.org/doc/rfc5034/

[RFC5091]	X. Boyen and L. Martin. <i>Identity-Based Cryptography Standard (IBCS) #1</i> :
	Supersingular Curve Implementations of the BF and BB1 Cryptosystems
	Internet Engineering Task Force Request for Comments 5091, Dec 2007.
	https://datatracker.ietf.org/doc/rfc5091/

- [RFC5246] T. Dierks and E. Rescorla. *The Transport Layer Security (TLS) Protocol Version 1.2*. Internet Engineering Task Force Request for Comments 5246, Aug 2008. https://datatracker.ietf.org/doc/rfc5246/
- [RFC5280] D. Cooper, S. Santesson, S. Farrell, S. Boeyen, R. Housley, and W. Polk. Internet X.509 Public Key Infrastructure Certificate and Certificate Revocation List (CRL) Profile. Internet Engineering Task Force Request for Comments 5280, May 2008. https://datatracker.ietf.org/doc/rfc5280/
- [RFC5408] G. Appenzeller, L. Martin, and M. Schertler. *Identity-Based Encryption Architecture and Supporting Data Structures*. Internet Engineering Task Force Request for Comments 5408, Jan 2009. https://datatracker.ietf.org/doc/rfc5408/
- [RFC5409] L. Martin and M. Schertler. *Using the Boneh-Franklin and Boneh-Boyen Identity-Based Encryption Algorithms with the Cryptographic Message Syntax (CMS)*. Internet Engineering Task Force Request for Comments 5409, Jan 2009. https://datatracker.ietf.org/doc/rfc5409/
- [RFC5750] B. Ramsdell and S. Turner. Secure/Multipurpose Internet Mail Extensions (S/MIME) Version 3.2 Certificate Handling. Internet Engineering Task Force Request for Comments 5750, Jan 2010. https://datatracker.ietf.org/doc/rfc5750/
- [RFC5751] B. Ramsdell et. al. Secure/Multipurpose Internet Mail Extensions (S/MIME) Version 3.2 Message Specification. Internet Engineering Task Force Request for Comments 5751, Jan 2010. https://datatracker.ietf.org/doc/rfc5751/
- [RFC6066] D. Eastlake 3rd. *Transport Layer Security (TLS) Extensions: Extension Definitions*. Internet Engineering Task Force Request for Comments 6066, Jan 2011. https://datatracker.ietf.org/doc/rfc6066/
- [RFC6698] P. Hoffman and J. Schlyter. *The DNS-Based Authentication of Named Entities (DANE) Transport Layer Security (TLS) Protocol: TLSA*. Internet Engineering Task Force Request for Comments 6698, Aug 2012. https://datatracker.ietf.org/doc/rfc6698/
- [RFC6960] S. Santesson, M. Myers, R. Ankney, A. Malpani, S. Galperin and C. Adams. *X.509 Internet Public Key Infrastructure Online Certificate Status Protocol OCSP*. Internet Engineering Task Force Request for Comments 6960, June 2013. https://datatracker.ietf.org/doc/rfc6960/

[RFC7218] O. Gudmundsson, Adding Acronyms to Simplify Conversations about DNS-Based Authentication of Named Entities (DANE), Internet Engineering Task Force Request for Comments 7218, April 2014, https://datatracker.ietf.org/doc/rfc7218

- [RFC7671] V. Dukhovni, W. Hardaker, *The DNS-Based Authentication of Named Entities (DANE) Protocol: Updates and Operational Guidance*. Internet Engineering Task Force Request for Comments 7671, October 2015. https://datatracker.ietf.org/doc/rfc7671/
- [RFC7672] V. Dukhovni, W. Hardaker, SMTP Security via Opportunistic DNS-Based Authentication of Named Entities (DANE) Transport Layer Security (TLS). Internet Engineering Task Force Request for Comments 7672, October 2015, https://datatracker.ietf.org/doc/rfc7672/
- [RFC7929] P. Wouters. *DNS-Based Authentication of Named Entities (DANE) Bindings for OpenPGP*. Internet Engineering Task Force Request for Comments 7929, August 2016. https://datatracker.ietf.org/doc/rfc7929/

B.7 Other

[FISMAMET] FY15 CIO Annual FISMA Metrics. Dept. of Homeland Security Federal Network Resiliency. Version 1.2 July 2015. http://www.dhs.gov/publication/fy15-fisma-documents

[GAR2005] Simson L. Garfinkel and Robert C. Miller. 2005. Johnny 2: a user test of key continuity management with S/MIME and Outlook Express. In *Proceedings of the 2005 symposium on Usable privacy and security* (SOUPS '05). ACM, New York, NY, USA, 13-24. DOI=10.1145/1073001.1073003 http://doi.acm.org/10.1145/1073001.1073003

- [DOD2009] "Digital Signatures on Email Now a DoD Requirement," Press Release, Naval Network Warfare Command, February 2, 2009.
- [M3AAWG] *M3AAWG Policy Issues for Receiving Email in a World with IPv6 Hosts.* Messaging, Malware and Mobile Anti-Abuse Working Group. Sept 2014. https://www.m3aawg.org/sites/default/files/document/M3AAWG_Inbound IPv6 Policy Issues-2014-09.pdf
- [REFARCH] Electronic Mail (Email) Gateway Reference Architecture. Dept. of Homeland Security Federal Network Resiliency Federal Interagency Technical Reference Architectures. DRAFT Version 1.3, June 2015. https://community.max.gov/display/DHS/Email+Gateway

NIST SP 800-177

[RFC1034]	P. Mockapetris. <i>DOMAIN NAMES - CONCEPTS AND FACILITIES</i> . Internet Engineering Task Force Request for Comments 1034. Nov 1987. https://datatracker.ietf.org/doc/rfc1034/
[RFC1035]	P. Mockapetris. <i>DOMAIN NAMES - IMPLEMENTATION AND SPECIFICATION</i> . Internet Engineering Task Force Request for Comments 1035. Nov 1987. https://datatracker.ietf.org/doc/rfc1035/
[RFC2505]	G. Lindberg. <i>Anti-Spam Recommendations for SMTP MTAs</i> . Internet Engineering Task Force Request for Comments 2505. Feb 1999. https://datatracker.ietf.org/doc/rfc2505/
[RFC4033]	R. Arends, R. Austein, M. Larson, D. Massey and S. Rose. <i>DNS Security Introduction and Requirements</i> . Internet Engineering Task Force Request for Comments 4033. Mar 2005. https://datatracker.ietf.org/doc/rfc4033/
[RFC4034]	R. Arends, et. al. <i>Resource Records for the DNS Security Extensions</i> . Internet Engineering Task Force Request for Comments 4034, Mar 2005. https://datatracker.ietf.org/doc/rfc4034/
[RFC4035]	R. Arends, et. al. <i>Protocol Modifications for the DNS Security Extensions</i> . Internet Engineering Task Force Request for Comments 4035, Mar 2005. https://datatracker.ietf.org/doc/rfc4035/
[RFC5782]	J. Levine. <i>DNS Blacklists and Whitelists</i> . Internet Engineering Task Force Request for Comments 5872, Feb 2010. https://datatracker.ietf.org/doc/rfc5782/
[RFC5322]	P. Resnick. <i>Internet Message Format</i> . Internet Engineering Task Force Request for Comments 5322, Oct 2008. https://datatracker.ietf.org/doc/rfc5322/
[THREAT1]	R. Oppliger. Secure Messaging on the Internet. Artech House, 2014.
[THREAT2]	C. Pfleeger and S. L. Pfleeger. <i>Analyzing Computer Security: A Threat/Vulnerability/Countermeasure Approach</i> . Prentice Hall, 2011.
[WHITTEN1999]	Alma Whitten and J. D. Tygar. 1999. Why Johnny can't encrypt: a usability evaluation of PGP 5.0. In <i>Proceedings of the 8th conference on USENIX Security Symposium - Volume 8</i> (SSYM'99), Vol. 8. USENIX Association, Berkeley, CA, USA, 14-14.

Trustworthy Email