Withdrawn Draft

Warning Notice

The attached draft document has been withdrawn and is provided solely for historical purposes. It has been superseded by the document identified below.

Withdrawal Date November 16, 2022

Original Release Date June 7, 2022

Superseding Document

Status Final

Series/Number NIST Special Publication (SP) 800-160v1r1

Title Engineering Trustworthy Secure Systems

Publication Date November 2022

DOI https://doi.org/10.6028/NIST.SP.800-160v1r1

CSRC URL https://csrc.nist.gov/publications/detail/sp/800-160/vol-1-rev-1/final

Additional Information



Engineering Trustworthy Secure Systems

Final Public Draft

RON ROSS MARK WINSTEAD MICHAEL McEVILLEY

This publication is available free of charge from: https://doi.org/10.6028/NIST.SP.800-160v1r1.fpd



NIST Special Publication NIST SP 800-160v1r1 fpd

Engineering Trustworthy Secure Systems

Final Public Draft

RON ROSS

Computer Security Division Information Technology Laboratory

MARK WINSTEAD MICHAEL McEVILLEY

The MITRE Corporation

This publication is available free of charge from: https://doi.org/10.6028/NIST.SP.800-160v1r1.fpd

June 2022



U.S. Department of Commerce Gina M. Raimondo, Secretary

National Institute of Standards and Technology
Laurie E. Locascio, NIST Director and Under Secretary of Commerce for Standards and Technology

1 AUTHORITY

This publication has been developed by NIST to further its statutory responsibilities under the Federal Information Security Modernization Act (FISMA), 44 U.S.C. § 3551 et seq., Public Law (P.L.) 113-283. NIST is responsible for developing information security standards and guidelines, including minimum requirements for federal information systems. However, such standards and guidelines shall not apply to national security systems without the express approval of the appropriate federal officials exercising policy authority over such systems. This guideline is consistent with requirements of the Office of Management and Budget (OMB) Circular A-130.

Nothing in this publication should be taken to contradict the standards and guidelines made mandatory and binding on federal agencies by the Secretary of Commerce under statutory authority. Nor should these guidelines be interpreted as altering or superseding the existing authorities of the Secretary of Commerce, OMB Director, or any other federal official. This publication may be used by nongovernmental organizations on a voluntary basis and is not subject to copyright in the United States. Attribution would, however, be appreciated by NIST.

National Institute of Standards and Technology Special Publication 800-160, Vol. 1, Rev. 1
Natl. Inst. Stand. Technol. Spec. Publ. 800-160, Vol. 1, Rev. 1, **207 pages** (June 2022)
Final Public Draft
CODEN: NSPUE2

This publication is available free of charge from: https://doi.org/10.6028/NIST.SP.800-160v1r1.fpd

Certain commercial entities, equipment, or materials may be identified in this document to describe an experimental procedure or concept adequately. Such identification is not intended to imply recommendation or endorsement by NIST, nor is it intended to imply that the entities, materials, or equipment are necessarily the best available for the purpose.

There may be references in this publication to other publications under development by NIST in accordance with its assigned responsibilities. The information contained in this publication, including concepts, practices, and methodologies, may be used by federal agencies before the completion of such companion publications. Therefore, until each publication is completed, current requirements, guidelines, and procedures, where they exist, remain operative. For planning and transition purposes, federal agencies may wish to follow the development of these new publications by NIST.

Organizations are encouraged to review draft publications during the public comment periods and provide feedback to NIST. NIST publications, other than the ones noted above, are available at https://csrc.nist.gov/publications.

Public comment period: June 7, 2022 – July 8, 2022

Submit comments on this publication to: security-engineering@nist.gov

National Institute of Standards and Technology
Attn: Computer Security Division, Information Technology Laboratory
100 Bureau Drive (Mail Stop 8930) Gaithersburg, MD 20899-8930

All comments are subject to release under the Freedom of Information Act (FOIA) [FOIA96].

REPORTS ON COMPUTER SYSTEMS TECHNOLOGY

The National Institute of Standards and Technology (NIST) Information Technology Laboratory (ITL) promotes the U.S. economy and public welfare by providing technical leadership for the Nation's measurement and standards infrastructure. ITL develops tests, test methods, reference data, proof of concept implementations, and technical analyses to advance the development and productive use of information technology (IT). ITL's responsibilities include the development of management, administrative, technical, and physical standards and guidelines for the cost-effective security of other than national security-related information in federal information systems. The Special Publication 800-series reports on ITL's research, guidelines, and outreach efforts in information systems security and privacy and its collaborative activities with industry, government, and academic organizations.

40 ABSTRACT

This publication provides a basis for establishing a discipline for systems security engineering (SSE) as part of systems engineering and does so in terms of its principles, concepts, activities, and tasks. The publication also demonstrates how those SSE principles, concepts, activities, and tasks can be effectively applied to systems engineering efforts to foster a common mindset to deliver security for any system, regardless of its purpose, type, scope, size, complexity, or stage of its system life cycle. Ultimately, the intent of the material is to advance the field of SSE as a discipline that can be applied and studied and to serve as a basis for the development of educational and training programs, including the development of professional certifications and other assessment criteria.

49 KEYWORDS

assurance; developmental engineering; engineering trades; field engineering; implementation; information security; information security policy; inspection; integration; penetration testing; protection needs; requirements analysis; resilience; review; risk assessment; risk management; risk treatment; security architecture; security design; security requirements; specifications; stakeholders; system of systems; system component; system element; system life cycle; systems; systems engineering; systems security engineering; trustworthiness; validation; verification.

ACKNOWLEDGMENTS

The authors gratefully acknowledge and appreciate the significant contributions from individuals and organizations in the public and private sectors whose constructive comments improved the overall quality, thoroughness, and usefulness of this publication. In particular, we wish to thank Jeff Brewer, Ken Cureton, Jordan Denmark, Rick Dove, Holly Dunlap, Jim Foti, Michael Hankins, Daryl Hild, M. Lee, Tom Llanso, Jimmie McEver, Perri Nejib, Cory Ocker, Daniel Patrick Pereira, Victoria Pillitteri, Greg Ritter, Thom Schoeffling, Theresa Soloway, Gary Stoneburner, Gregory Touhill, Isabel Van Wyk, Adam Williams, Drew Wilson, Carol Woody, William Young, and Michael Zisa. The authors also wish to acknowledge members of the International Council for Systems Engineering (INCOSE), including members of the Systems Security Engineering and the Resilient Systems Working Groups, for numerous discussions on the content of the document. Finally, the authors wish to thank the students participating in INCOSE tutorials and MITRE Systems Security Engineering courses whose comments and valuable insights helped to guide and inform many of the proposed changes in this publication.

HISTORICAL CONTRIBUTIONS

The authors gratefully acknowledge the contributions of Janet Carrier Oren, one of the original coauthors of NIST Special Publication 800-160, Volume 1. The authors also wish to acknowledge the following organizations and individuals for their historic contributions to this publication:

Organizations: National Security Agency; Naval Postgraduate School; Department of Defense Office of Acquisition, Technology, and Logistics; Department of Homeland Security Science and Technology Office, Cyber Security Division; International Council on Systems Engineering, United States Air Force; Air Force Institute of Technology; Northrop Grumman Corporation; The MITRE Corporation; Lockheed Martin Corporation.

Individuals: Beth Abramowitz, Max Allway, Kristen Baldwin, Dawn Beyer, Debora Bodeau, Paul Clark, Keesha Crosby, Judith Dahmann, Kelley Dempsey, Holly Dunlap, Jennifer Fabius, Daniel Faigin, Jeanne Firey, Robin Gandhi, Rich Graubart, Kevin Greene, Richard Hale, Daryl Hild, Kesha Hill, Danny Holtzman, Cynthia Irvine, Brett Johnson, Ken Kepchar, Stephen Khou, Alvi Lim, Logan Mailloux, Dennis Mangsen, Doug Maughn, Rosalie McQuaid, Joseph Merkling, John Miller, Thuy Nguyen, Perri Nejib, Lisa Nordman, Dorian Pappas, Paul Popick, Roger Schell, Thom Schoeffling, Matthew Scholl, Peter Sell, Gary Stoneburner, Glenda Turner, Edward Yakabovicz, and William Young.

Finally, the authors respectfully acknowledge the seminal work in computer security that dates to the 1960s. The vision, insights, and dedicated efforts of those early pioneers in computer security serve as the philosophical and technical foundation for the security principles, concepts, methods, and practices employed in this publication to address the critically important problem of engineering trustworthy secure systems.

NOTE TO REVIEWERS

The final public draft of SP 800-160. Volume 1, Revision 1 offers some significant content and design changes that include a renewed emphasis on the importance of *systems engineering* and viewing systems security engineering as a critical subdiscipline necessary to achieve trustworthy secure systems. This perspective treats security as an emergent property of a system. It requires a disciplined, rigorous engineering process to deliver the security capabilities necessary to protect stakeholders' assets from loss while achieving mission and business success.

Bringing security out of its traditional stovepipe and viewing it as an emergent system property helps to ensure that only authorized behaviors and outcomes occur, much like the engineering processes that address safety, reliability, availability, and maintainability in building spacecraft, airplanes, and bridges. Treating security as a subdiscipline of systems engineering also facilitates making comprehensive trade space decisions as stakeholders continually address cost, schedule, and performance issues and the uncertainties associated with system development efforts.

The authors spent a significant amount of time analyzing the comments from a variety of publicand private-sector entities. Many of the comments helped shape the direction of the publication and the specific content and design changes that were undertaken. In particular, the final public draft:

- Provides a renewed focus on the design principles and concepts needed for engineering trustworthy secure systems, distributing the content across several redesigned initial chapters
- Relocates the detailed system life cycle processes and security considerations to separate appendices for ease of use
- Streamlines the design principles for trustworthy secure systems by eliminating the two previous design principle categories
- Includes a new introduction to the [ISO 15288] system life cycle processes and describes key relationships among those processes
- Clarifies key systems engineering and systems security engineering terminology
- Simplifies the structure of the system life cycle processes, activities, tasks, and references
- Provides additional references to international standards and technical guidance to better support the security aspects of the systems engineering process

Thank you for taking the time to review the final draft of this publication. We appreciate your feedback and suggestions for improving the content. Your comments can be sent to security-engineering@nist.gov using the comment template provided on the publication landing page at https://csrc.nist.gov/publications/detail/sp/800-160/vol-1-rev-1/draft.

Ron Ross

Project Leader, Systems Security Engineering

109	This public review includes a call for information on essential patent claims (claims whose us would be required for compliance with the guidance or requirements in this ITL draft publication Such guidance and/or requirements may be directly stated in this ITL Publication or by reference to another publication. This call includes disclosure, where known, of the existence of pendir U.S. or foreign patent applications relating to this ITL draft publication and of any relevant		
110 111 112 113 114 115			
116 117	ITL may require from the patent holder, or a party authorized to make assurances on its behalf, in written or electronic form, either:		
118 119	 a) assurance in the form of a general disclaimer to the effect that such party does not hold and does not currently intend holding any essential patent claim(s); or 		
120 121 122	b) assurance that a license to such essential patent claim(s) will be made available to applicants desiring to utilize the license for the purpose of complying with the guidance or requirements in this ITL draft publication either:		
123 124	 i) under reasonable terms and conditions that are demonstrably free of any unfair discrimination; or 		
125 126	 ii) without compensation and under reasonable terms and conditions that are demonstrably free of any unfair discrimination. 		
127 128 129 130 131 132	Such assurance shall indicate that the patent holder (or third party authorized to make assurance on its behalf) will include in any documents transferring ownership of patents subject to the assurance, provisions sufficient to ensure that the commitments in the assurance are binding or the transferee, and that the transferee will similarly include appropriate provisions in the even of future transfers with the goal of binding each successor-in-interest.		
133 134	The assurance shall also indicate that it is intended to be binding on successors-in-interest regardless of whether such provisions are included in the relevant transfer documents.		
135	Such statements should be addressed to: security-engineering@nist.gov .		

TABLE OF CONTENTS

137	CHAPTER ONE INTRODUCTION	1
138	1.1 PURPOSE AND APPLICABILITY	
139	1.2 TARGET AUDIENCE	
140 141	1.3 HOW TO USE THIS PUBLICATION	
141	CHAPTER TWO SYSTEMS ENGINEERING OVERVIEW	
143	2.1 SYSTEM CONCEPTS	
144	2.2 SYSTEMS ENGINEERING FOUNDATIONS	
145	2.3 TRUST AND TRUSTWORTHINESS	
146	CHAPTER THREE SYSTEM SECURITY CONCEPTS	13
147	3.1 THE CONCEPT OF SECURITY	13
148	3.2 THE CONCEPT OF AN ADEQUATELY SECURE SYSTEM	14
149	3.3 THE NATURE AND CHARACTER OF SYSTEMS	
150	3.4 THE CONCEPT OF ASSETS	
151	3.5 THE CONCEPTS OF LOSS AND LOSS CONTROL	
152 153	3.6 REASONING ABOUT ASSET LOSS	
154	3.8 SYSTEM SECURITY VIEWPOINTS	
155	3.9 DEMONSTRATING SYSTEM SECURITY	
156	3.10 SYSTEMS SECURITY ENGINEERING	
157	CHAPTER FOUR SYSTEM SECURITY ENGINEERING FRAMEWORK	33
158	4.1 THE PROBLEM CONTEXT	35
159	4.2 THE SOLUTION CONTEXT	36
160	4.3 THE TRUSTWORTHINESS CONTEXT	36
161	REFERENCES	38
162	APPENDIX A GLOSSARY	53
163	APPENDIX B ACRONYMS	
164	APPENDIX C SECURITY POLICY AND REQUIREMENTS	
165	C.1 SECURITY POLICY	
166	C.2 SECURITY REQUIREMENTS	
167	C.3 DISTINGUISHING REQUIREMENTS, POLICY, AND MECHANISMS	
168	APPENDIX D TRUSTWORTHY SECURE DESIGN	
169	D.1 DESIGN APPROACH FOR TRUSTWORTHY SYSTEMS	
170 171	D.2 DESIGN FOR BEHAVIORS AND OUTCOMES	
172	D.4 FUNCTIONAL DESIGN CONSIDERATIONS	
173	APPENDIX E PRINCIPLES FOR TRUSTWORTHY SECURE DESIGN	
174	E.1 CLEAR ABSTRACTIONS	
175	E.2 COMMENSURATE RIGOR	
176	E.3 COMMENSURATE TRUSTWORTHINESS	
177	E.4 COMPOSITIONAL TRUSTWORTHINESS	
178	E.5 HIERARCHICAL PROTECTION	
179	E.6 MINIMAL TRUSTED ELEMENTS	
180 181	E.7 REDUCED COMPLEXITY	
101	E.O SELF-KELIANI IKUSIWUKIMINESS	96

182	E.9 STRUCTURED DECOMPOSITION AND COMPOSITION	
183	E.10 SUBSTANTIATED TRUSTWORTHINESS	
184	E.11 TRUSTWORTHY SYSTEM CONTROL	
185	E.12 ANOMALY DETECTION	
186	E.13 COMMENSURATE PROTECTION	
187	E.14 COMMENSURATE RESPONSE	
188	E.15 CONTINUOUS PROTECTION	
189	E.16 DEFENSE IN DEPTH	
190	E.17 DISTRIBUTED PRIVILEGE	
191 192	E.18 DIVERSITY (DYNAMICITY)	
192	E.19 DOMAIN SEPARATION	
193	E.20 LEAST FUNCTIONALITY E.21 LEAST PERSISTENCE	
194	E.22 LEAST PERSISTENCE	
195	E.23 LEAST SHARING	
190	E.24 LOSS MARGINS	
198	E.25 MEDIATED ACCESS	
199	E.26 MINIMIZE DETECTABILITY	
200	E.27 PROTECTIVE DEFAULTS	
201	E.28 PROTECTIVE FAILURE	
202	E.29 PROTECTIVE RECOVERY	
203	E.30 REDUNDANCY	
204	APPENDIX F TRUSTWORTHINESS AND ASSURANCE	
205	F.1 TRUST AND TRUSTWORTHINESS	
206	F.2 ASSURANCE	117
207	APPENDIX G SYSTEM LIFE CYCLE PROCESSES OVERVIEW	124
208	G.1 PROCESS OVERVIEW	124
209	G.2 PROCESS RELATIONSHIPS	128
210	APPENDIX H TECHNICAL PROCESSES	130
211	H.1 BUSINESS OR MISSION ANALYSIS	130
212	H.2 STAKEHOLDER NEEDS AND REQUIREMENTS DEFINITION	
213	H.3 SYSTEM REQUIREMENTS DEFINITION	
214	H.4 SYSTEM ARCHITECTURE DEFINITION	
215	H.5 DESIGN DEFINITION	
216	H.6 SYSTEM ANALYSIS	
217	H.7 IMPLEMENTATION	
218	H.8 INTEGRATION	
219	H.9 VERIFICATION	
220	H.10 TRANSITION	
221	H.11 VALIDATION	152
222	H.12 OPERATION	154
223	H.13 MAINTENANCE	157
224	H.14 DISPOSAL	160
225	APPENDIX I TECHNICAL MANAGEMENT PROCESSES	163
226	I.1 PROJECT PLANNING	163
227	I.2 PROJECT ASSESSMENT AND CONTROL	
228	I.3 DECISION MANAGEMENT	
229	I.4 RISK MANAGEMENT	
230	I.5 CONFIGURATION MANAGEMENT	171
231	I.6 INFORMATION MANAGEMENT	173

232	I.7 MEASUREMENT	175
233	I.8 QUALITY ASSURANCE	176
234	APPENDIX J ORGANIZATIONAL PROJECT-ENABLING PROCESSES	179
235	J.1 LIFE CYCLE MODEL MANAGEMENT	
236	J.2 INFRASTRUCTURE MANAGEMENT	181
237	J.3 PORTFOLIO MANAGEMENT	
238	J.4 HUMAN RESOURCE MANAGEMENT	183
239	J.5 QUALITY MANAGEMENT	184
240	J.6 KNOWLEDGE MANAGEMENT	186
241	APPENDIX K AGREEMENT PROCESSES	188
242	K.1 ACQUISITION	188
243	K.2 SUPPLY	
244		

DISCLAIMER

This publication is intended to be used in conjunction with and as a supplement to **International Standard ISO/IEC/IEEE 15288** and other supporting international standards and guidance. It is highly recommended that organizations using this publication obtain the appropriate standards to understand the context of the material in Appendices G through K. Content from ISO/IEC/IEEE 15288 that is referenced in this publication is used with permission from the Institute of Electrical and Electronics Engineers. It is noted as follows: *Reprinted with permission from IEEE, Copyright IEEE 2015, All rights reserved.*

The reprinted material has been updated to reflect any changes in the international standard.

246

249

250

247 ERRATA

This table contains changes that have been incorporated into Special Publication 800-160, Volume 1, Revision 1. Errata updates can include corrections, clarifications, or other minor changes in the publication that are either *editorial* or *substantive* in nature.

DATE	TVDE	DEVICION	DACE
DATE	TYPE	REVISION	PAGE

251 **PROLOGUE** 252 "Providing satisfactory security controls in a computer system is in itself a system design problem. A 253 combination of hardware, software, communications, physical, personnel and administrative-254 procedural safequards is required for comprehensive security. In particular, software safequards 255 alone are not sufficient." 256 "Security Controls for Computer Systems," (The Ware Report), Rand Corporation 257 Defense Science Board Task Force on Computer Security, February 1970 258 "Mission assurance requires systems that behave with predictability and proportionality." 259 General Michael Hayden 260 Former National Security Agency (NSA) and Central Intelligence Agency (CIA) Director 261 Syracuse University, October 2009 262 "In the past, it has been assumed that to show that a system is safe, it is sufficient to provide 263 assurance that the process for identifying the hazards has been as comprehensive as possible, and 264 that each identified hazard has one or more associated controls. While historically this approach has 265 been used reasonably effectively to ensure that known risks are controlled, it has become increasingly 266 apparent that evolution to a more holistic approach is needed as systems become more complex and 267 the cost of designing, building, and operating them become more of an issue." 268 Preface, National Aeronautics and Space Administration (NASA) System Safety Handbook, Volume 1 269 November 2011 270 "This whole economic boom in cybersecurity seems largely to be a consequence of poor engineering." 271 Carl Landwehr 272 Communications of the Association for Computing Machinery (ACM) 273 February 2015 274 "Cybersecurity requires more than government action. Protecting our Nation from malicious cyber 275 actors requires the Federal Government to partner with the private sector. The private sector must 276 adapt to the continuously changing threat environment, ensure its products are built and operate 277 securely, and partner with the Federal Government to foster a more secure cyberspace." 278 "Incremental improvements will not give us the security we need; instead, the Federal Government 279 needs to make bold changes and significant investments in order to defend the vital institutions that 280 underpin the American way of life." 281 Executive Order (EO) on Improving the Nation's Cybersecurity 282 May 2021 283 "[Systems] security engineering must be fundamental to systems engineering, not just a specialty 284 discipline. Security concepts must be fundamental to [an] engineering education, and security 285 proficiency must be fundamental in development teams. Security fundamentals must be clearly 286 understood by stakeholders and effectively evaluated in a way that considers broad goals with security 287 functions and outcomes." 288 Security in the Future of Systems Engineering [FUSE21]

293

294

295

296

297

298

299

300

301

302

303

304

305

311

312

313

314

315

316

317

318

319

320

321

322

323

324

325

326

327

328

289 **FOREWORD**

290 On May 12, 2021, the President signed an Executive Order (EO) on Improving the Nation's 291 Cybersecurity [EO 14028]. The Executive Order stated—

> "The United States faces persistent and increasingly sophisticated malicious cyber campaigns that threaten the public sector, the private sector, and ultimately the American people's security and privacy. The Federal Government must improve its efforts to identify, deter, protect against, detect, and respond to these actions and actors."

The Executive Order further described the holistic nature of the cybersecurity challenges confronting the Nation with computing technology embedded in every type of system from general-purpose computing systems supporting businesses to cyber-physical systems controlling the operations in power plants that provide electricity to the American people. The Federal Government must bring to bear the full scope of its authorities and resources to protect and secure its computer systems, whether the systems are cloud-based, on-premises, or hybrid. The scope of protection and security must include systems that process data (information technology [IT]) and those that run the vital machinery that ensures our safety (operational technology [OT]).

- In response to the EO, there is a need to:
- Identify stakeholder assets and protection needs
- 306 Provide protection commensurate with the criticality of stakeholder assets, needs, and the 307 consequences of asset loss, and correlated with the modern threat and adversary capability
- 308 Develop scenarios and model the complexity of systems to provide a rigorous basis to reason 309 about, manage, and address the uncertainty associated with that complexity
- 310 Adopt an engineering-based approach that addresses the principles of trustworthy secure design and apply those principles throughout the system life cycle

Building trustworthy, secure systems cannot occur in a vacuum with stovepipes for cyberspace, software, hardware, and information technology. Rather, it requires a transdisciplinary approach to protection, a determination across all assets where loss could occur, and an understanding of adversity, including how adversaries attack and compromise systems. As such, this publication addresses considerations for the engineering-driven actions necessary to develop defensible and survivable systems, including the components that compose and the services that depend on those systems. The overall objective is to address security issues from a stakeholder requirements and protection needs perspective and to use established engineering processes to ensure that such requirements and needs are addressed with appropriate fidelity and rigor across the entire life cycle of the system.

Engineering trustworthy, secure systems is a significant undertaking that requires a substantial investment in the requirements, architecture, and design of systems, components, applications, and networks. A trustworthy system is a system that provides compelling evidence to support claims that it meets its requirements to deliver the protection and performance needed by stakeholders. Introducing a disciplined, structured, and standards-based set of systems security engineering activities and tasks provides an important starting point and forcing function to initiate needed change.

SECURITY – AN EMERGENT PROPERTY OF AN ENGINEERING PROCESS

A system is engineered to achieve a capability driven by stakeholder mission and business needs. Security is an emergent property of a system that is achieved through a principled engineering process that reflects the stakeholder's protection needs and concerns. The engineered security capability contributes to the overall system capability that satisfies the stakeholder mission and business needs.

No system can provide *absolute* security due to the limits of human certainty, the uncertainty that exists in the life cycle of every system, and the constraints of cost, schedule, performance, feasibility, and practicality. As such, trade-offs made routinely across contradictory, competing, and conflicting needs and constraints are optimized to achieve *adequate* security, which reflects a decision made by stakeholders.

THE POWER OF SCIENCE AND ENGINEERING

When crossing a bridge, we have a reasonable *expectation* that the bridge will not collapse and will get us to our destination without incident. For bridge builders, the focus is on equilibrium, static and dynamic loads, vibrations, and resonance. The science of *physics* combines with civil engineering principles and concepts to produce a product that we deem *trustworthy*, giving us a level of confidence that the bridge is fit-for-purpose.

For system developers, there are also fundamental principles and concepts that can be found in *mathematics, computer science, computer and electrical engineering, systems engineering,* and *software engineering* that when properly employed, provide the necessary trustworthiness to engender that same level of confidence. Trustworthy secure systems are achieved by making a significant and substantial investment in strengthening the underlying systems and system components by employing transdisciplinary systems engineering efforts guided and informed by well-defined security requirements and secure architectures and designs. Such efforts have been proven over time to produce sound engineering-based solutions to complex and challenging systems security problems. Only under those circumstances can we build systems that are adequately secure and exhibit a level of trustworthiness that is sufficient for the purpose for which the system was built.

This publication does not focus exclusively on cybersecurity but rather addresses **security** more broadly. Given the scope of this publication, the following observations are relevant and worth noting:

"For the first few decades as a burgeoning discipline, cybersecurity has been dominated by the development of widgets to address some aspect of the problem. Systems have become increasingly complex and interconnected, creating even more attack opportunities, which in turn creates even more opportunities to create defensive widgets that will bring some value in detecting or preventing an aspect of the attack space. Eventually, this becomes a game of whack-a-mole in which a simulated mole pops up from one of many holes and the objective is to whack the mole before it pops back in its hole. The moles represent new attacks, and the holes represent a huge array of potential vulnerabilities – both known and as-yet-undiscovered."

"Underlying [the discipline of] engineering is science. Sometimes engineering gets ahead of science, such as in bridge building, where the fundamentals of material science were not well understood. Many bridges were built; many fell down; some stayed up; designs of the ones that stayed up were copied. Eventually, for engineering to advance beyond some point, science must catch up with engineering. The science underlying cybersecurity [and more generally, security] engineering is complex and difficult. On the other hand, there is no time like the present to start, because it is both urgent and important to the future..."

-- O. Sami Saydjari

Engineering Trustworthy Systems [Saydjari18]

CHAPTER ONE

INTRODUCTION

THE NEED FOR SYSTEMS ENGINEERING-BASED TRUSTWORTHY SECURE SYSTEMS

Today's systems¹ are inherently complex reflecting a growth in the size, number, and types of components and technologies² that compose those systems. There is also a dependence on systems resulting in a range of consequences from inconvenience to catastrophic loss due to adversity³ within the operating environment. Managing the complexity of systems and being able to claim that those systems are trustworthy secure means that, first and foremost, there must be a level of confidence in the feasibility, correctness-in-concept, philosophy, and design regarding the ability of a system to produce only the intended behaviors and outcomes. That basis provides the foundation to address stakeholder protection needs and security concerns with sufficient confidence that the system functions only as intended while subjected to a spectrum of adversity and to realistically bound those expectations with respect to constraints and uncertainty. The failure to address complexity and security will continue to leave the Nation susceptible to the consequences of adversity with the potential for causing serious, severe, or even catastrophic consequences.

Security is freedom from the conditions that can cause a loss of assets with unacceptable consequences.⁴ Stakeholders must define the scope of security in terms of the assets to which security applies and the consequences against which security is assessed.⁵ Systems engineering provides a necessary foundation for a disciplined and structured approach to building assured, trustworthy secure systems. Trustworthiness⁶ is defined in [Neumann04] as follows:

By trustworthiness, we mean simply worthy of being trusted to fulfill whatever critical requirements may be needed for a particular component, subsystem, system, network, application, mission, enterprise, or other entity. Trustworthiness requirements might typically involve (for example) attributes of security, reliability, performance, and survivability under a wide range of potential adversities. Measures of trustworthiness are meaningful only to the extent that the requirements are sufficiently complete and well defined, and can be accurately evaluated.

CHAPTER ONE PAGE 1

¹ A *system* is an arrangement of parts or elements that exhibit a behavior or meaning that the individual constituents do not [INCOSE19]. The elements that compose a system include hardware, software, data, humans, processes, procedures, facilities, materials, and naturally occurring entities [ISO 15288]. See Section 2.1.

² The term *technology* is used in the broadest context in this publication to include computing, communications, and information technologies, as well as any mechanical, hydraulic, pneumatic, or structural components in systems that contain or are enabled by such technologies. This view of technology provides an increased recognition of the digital, computational, and electronic machine-based foundation of modern complex systems and the growing importance of an assured trustworthiness of that foundation in providing the system's functional capability and explicit interaction with its physical machine and human system elements.

³ The term *adversity* refers to those conditions that can cause a loss of assets (e.g., threats, attacks, vulnerabilities, hazards, disruptions, and exposures).

⁴ The phrasing used in this definition of *security* is intentional. [Anderson20] noted that "now that everything's acquiring connectivity, you can't have safety without security, and these ecosystems are emerging." Reflecting this observation, the security definition was chosen to achieve alignment with a prevailing *safety* definition.

⁵ Adapted from [NASA11].

⁶ Trustworthiness is not only about demonstrably meeting a set of requirements, but the requirements must also be complete, consistent, and correct. From a security perspective, a trustworthy system is a system that meets a set of well-defined requirements including security requirements.

361 Systems security engineering, as a systems engineering subdiscipline, addresses security-relevant 362 considerations intended to produce security outcomes. The engineering efforts are conducted at 363 the appropriate level of fidelity and rigor needed to achieve trustworthiness and assurance 364 objectives. Systems security engineering provides the complementary engineering capability that 365 extends the concept of trustworthiness to deliver trustworthy secure systems. Trustworthy 366 secure systems, through evidence and expert judgment, are deemed to be capable of limiting and 367 preventing the effects of modern adversities. Such adversities come in malicious and non-368 malicious forms and can emanate from a variety of sources including physical and electronic. 369 Adversities can include attacks from determined and capable adversaries, human errors of 370 omission and commission, accidents and incidents, component faults and failures, abuses and 371 misuses, and natural and human-made disasters.

"Security is embedded in systems. Rather than two engineering groups designing two systems, one intended to protect the other, systems engineering specifies and designs a single system with security embedded in the system and its components."

-- An Objective of Security in the Future of Systems Engineering [FUSE21]

373374

375

372

1.1 PURPOSE AND APPLICABILITY

- 376 The purpose of this publication is:
- To provide a basis to establish a discipline for systems security engineering, as part of systems engineering, in terms of its principles, concepts, activities, and tasks
- To foster a common mindset to deliver security for any system, regardless of its purpose, type, scope, size, complexity, or stage of the system life cycle
- To demonstrate how selected systems security engineering principles, concepts, activities, and tasks can be effectively applied to systems engineering activities
 - To advance the field of systems security engineering as a discipline that can be applied and studied
 - To serve as a basis for the development of educational and training programs, including the development of individual certifications and other professional assessment criteria

The considerations set forth in this publication are applicable to all federal systems other than those systems designated as national security systems as defined in 44 U.S.C., Section 3542.⁷ These considerations have been broadly developed from a technical and technical management perspective to complement similar considerations for national security systems and may be used for such systems with the approval of federal officials exercising policy authority over such systems. State, local, and tribal governments, as well as private sector entities, are encouraged to consider using the material in this publication, as appropriate.

CHAPTER ONE PAGE 2

37

383

384

385

386

387

388

389

390

391

392

393

⁷ [OMB M-19-03] states that increasing the trustworthiness of systems is a significant undertaking that requires a substantial investment in the requirements, architecture, design, and development of systems, system components, applications, and networks. The policy requires federal agencies to implement the systems security engineering principles, concepts, techniques, and system life cycle processes in this publication for all high value assets (HVA).

The applicability statement is not meant to limit the technical and management application of these considerations. That is, the security design principles, concepts, and techniques described in this publication are part of a *trustworthy secure design* approach as described in Appendix D and can be applied to any type of system, including:

New Systems

The engineering effort includes such activities as concept exploration, preliminary or applied research to refine the concepts and/or feasibility of technologies employed in a new system, and an assessment of alternative solutions. This effort is initiated during the concept and development stages of the system life cycle.

Dedicated or Special-Purpose Systems

- Security-dedicated or security-purposed systems: The engineering effort delivers a system
 that satisfies a security-dedicated need or provides a security-oriented purpose and does
 so as a stand-alone system that may monitor or interact with other systems. Such systems
 can include surveillance systems, physical protection systems, monitoring systems, and
 security service provisioning systems.
- High-confidence, dedicated-purpose systems: The engineering effort delivers a system
 that satisfies the need for real-time control of vehicles, industrial or utility processes,
 weapons, nuclear power plants, and other special-purpose needs. Such systems may
 include multiple operational states or modes with varying forms of manual, semi-manual,
 automated, or autonomous modes. These systems have highly deterministic properties,
 strict timing constraints, functional interlocks, and severe or catastrophic consequences
 of failure.

System of Systems

The engineering effort occurs across a set of constituent systems, each system with its own stakeholders, primary purpose, and planned evolution. The composition of the constituent systems into a *system of systems* [Maier98] produces a capability that would otherwise be difficult or impractical to achieve. This effort can occur across a variety of system of systems from a relatively informal, unplanned system of systems concept and evolution that emerges over time via voluntary participation to a more formal execution with the most formal being a system of systems concept that is directed, structured, and planned, and achieved via a centrally managed engineering effort. Any resulting emergent behavior often introduces opportunities and additional challenges for systems security engineering.

The design principles, concepts, and techniques can also be applied at any stage in the system life cycle when an engineered approach is needed to achieve any of the following objectives:

System Modifications

- Reactive modifications to fielded systems: The engineering effort occurs in response to
 adversity that diminishes or prevents the system from achieving the design intent. This
 effort can occur during the production, utilization, or support stages of the system life
 cycle and may be performed concurrently with or independent of day-to-day system
 operations.
- Planned upgrades to fielded systems while continuing to sustain day-to-day operations:

 The planned system upgrades may enhance an existing system capability, provide a new

CHAPTER ONE PAGE 3

capability, or constitute a technology refresh of an existing capability. This effort occurs during the production, utilization, or support stages of the system life cycle.

- Planned upgrades to fielded systems that result in new systems: The engineering effort is conducted as if developing a new system with a system life cycle that is distinct from the life cycle of a fielded system. The upgrades are performed in a development environment that is independent of the fielded system.

System Evolution

438

439

440

441

442

443

444

445

446

447

448

449

450

451

458

459

463

464

465

The engineering effort involves migrating or adapting a system or system implementation from one operational environment or set of operating conditions to another operational environment or set of operating conditions.⁸

System Retirement

The engineering effort removes system functions or services and system elements from operation, including removal of the entire system, and may also include the transition of system functions and services to another system. The effort occurs during the retirement stage of the system life cycle and may be conducted while sustaining day-to-day operations.

1.2 TARGET AUDIENCE

- This publication is intended for systems engineers, security engineers, and other engineering professionals. The term <u>systems security engineer</u> is used to include systems engineers and security professionals who apply the concepts and principles and perform the activities and tasks described in this publication.⁹ This publication can also be used by professionals who perform other system life cycle activities or tasks. These include:
- Individuals with security governance, risk management, and oversight responsibilities
 - Individuals with security verification, validation, testing, evaluation, auditing, assessment, inspection, and monitoring responsibilities
- Individuals with acquisition, budgeting, and project management responsibilities
- Individuals with system security administration, operations, maintenance, sustainment, logistics, and support responsibilities
 - Providers of technology-related products, systems, or services
 - Educators in academic institutions offering systems engineering, computer engineering, computer science, software engineering, and computer security programs

CHAPTER ONE PAGE 4

⁸ Increasingly, there is a need to reuse or leverage system implementation successes within operational environments that are different from how they were originally designed and developed. This type of reuse or reimplementation of systems within other operational environments is more efficient and represents potential advantages in maximizing interoperability between various system implementations. It should be noted that reuse may violate the assumptions used to determine a system or system component was trustworthy.

⁹ Systems security engineering activities and tasks can be applied to a mechanism, component, system element, system, system of systems, processes, or organizations. Regardless of the size or complexity of the entity, there is need for a transdisciplinary systems engineering team to deliver systems that are trustworthy and that satisfy the protection needs and concerns of stakeholders. The processes are intended to be tailored to facilitate effectiveness.

467

468

469

470

471

472

473

474

475

476

477

478

479

480

481

482

483

485

486

487

489

490

491

492

1.3 HOW TO USE THIS PUBLICATION

This publication is intended to serve as a reference and educational resource for engineers and engineering specialties, architects, designers, and any individuals involved in the development of trustworthy secure systems and system components. It is meant to be flexible in its application to meet the diverse needs of organizations. There is no expectation that all of the technical content in this publication will be used as part of a systems engineering effort. Rather, the concepts and principles for trustworthy secure design in Appendices D through F as well as the systems life cycle processes and security-relevant activities and tasks in Appendices G through K can be selectively employed by organizations – relying on the experience and expertise of the engineering teams to determine what is correct for their purpose. Applying the content of this publication provides an approach for achieving the security outcomes of a systems engineering perspective on system life cycle processes with the ultimate objective of improving the security and trustworthiness of systems and system components.

The system life cycle processes described in this publication can take advantage of any system or software development methodology. It is equally applicable to waterfall, spiral, DevOps, and agile approaches in addition to other approaches. The processes can be applied recursively, iteratively, concurrently, sequentially, or in parallel and to any system regardless of its size, complexity, purpose, scope, environment of operation, or special nature. The full extent of the application of 484 the content in this publication is guided and informed by stakeholder capability needs, protection needs, and concerns with particular attention paid to considerations of cost, schedule, and performance.

1.4 ORGANIZATION OF THIS PUBLICATION

- 488 The remainder of this publication is organized as follows:
 - Chapter Two presents an overview of systems engineering and the fundamental concepts associated with engineering trustworthy secure systems. This includes basic concepts that address the structure and types of systems; systems engineering foundations; and the concepts of trust and trustworthiness of systems and systems components.
- 493 Chapter Three describes foundational system security concepts and an engineering 494 perspective to building trustworthy secure systems. This includes the concepts of security and 495 system security; the nature and character of systems; the concepts of assets and asset loss; 496 reasoning about asset loss; defining protection needs; system security viewpoints; 497 demonstrating system security; and an introduction to systems security engineering.
- 498 Chapter Four provides a Systems Security Engineering Framework that includes a problem 499 context, solution context, and trustworthiness context.
- 500 The following sections provide information to support the engineering of trustworthy secure 501 systems:
- 502 References
- 503 **Appendix A:** Glossary
- 504 **Appendix B:** Acronyms
- 505 **Appendix C**: Security Policy and Requirements

CHAPTER ONE PAGE 5 506 Appendix D: Trustworthy Secure Design 507 Appendix E: Principles for Trustworthy Secure Design 508 **Appendix F**: Trustworthiness and Assurance 509 Appendix G: System Life Cycle Processes Overview 510 **Appendix H:** Technical Processes 511 **Appendix I:** Technical Management Processes 512 **Appendix J**: Organizational Project-Enabling Processes 513 **Appendix K**: Agreement Processes 514

ENGINEERING-DRIVEN SOLUTIONS

The effectiveness of any engineering discipline first requires a thorough understanding of the problem and consideration of all feasible solutions before acting to solve the identified problem. To maximize the effectiveness of systems security engineering, the security requirements for the protection against asset loss must be driven by business, mission, and all other stakeholder asset loss concerns. The security requirements are defined and managed as a well-defined set of engineering requirements and cannot be addressed independently or after the fact.

In the context of systems security engineering, the term *protection* has a broad scope and is primarily focused on the concept of assets and asset loss. The protection capability provided by a system goes beyond prevention and aims to control the events, conditions, and consequences that constitute asset loss. It is achieved in the form of the specific capability and constraints on system architecture, design, function, implementation, construction, selection of technology, methods, and tools and must be "engineered in" as part of the system life cycle process.

Understanding stakeholder asset protection needs (including assets that they own and assets that they do not own but must protect) and expressing those needs through a set of well-defined security requirements is an investment in the organization's mission and business success in the modern age of global commerce, powerful computing systems, and network connectivity.

515

CHAPTER ONE PAGE 6

CHAPTER TWO

516

517

521

525

526

527

528

529

530

531

532

533

534

SYSTEMS ENGINEERING OVERVIEW

- 518 THE CONCEPTS ASSOCIATED WITH SYSTEMS AND SYSTEMS ENGINEERING
- This chapter presents system, systems engineering, trust, and trustworthiness concepts that provide the foundation for engineering trustworthy secure systems.

2.1 SYSTEM CONCEPTS

- Many system concepts are important to inform engineering trustworthy secure systems. This includes what constitutes a system, the structure of a system, categories of systems, and the
- 524 concept of a system of systems.

2.1.1 Systems and System Structure

A *system*¹⁰ is an arrangement of parts or elements that together exhibit a behavior or meaning that the individual constituents do not. The properties of a system (i.e., attributes, qualities, or characteristics) emerge from the system's parts or elements and their individual properties, as well as the relationships and interactions between and among the parts or elements, the system, and its environment [INCOSE19]. An *engineered system* is a system designed or adapted to interact with an anticipated operational environment to achieve one or more intended purposes while complying with applicable constraints [INCOSE19]. Figure 1 shows the basic structure of a system including its constituent system elements.¹¹ ¹²

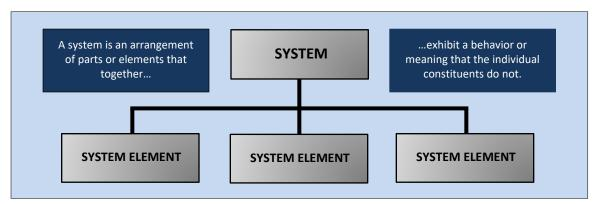


FIGURE 1: BASIC SYSTEM AND SYSTEM ELEMENT RELATIONSHIP

CHAPTER TWO PAGE 7

535 536

¹⁰ Examples of systems include information systems, communications systems, financial systems, manufacturing systems, transportation systems, logistics systems, medical systems, weapons systems, mechanical systems, space systems, industrial control systems (ICS), Building Management and Building Automation Systems (BMS)/(BAS), optical systems, or electrical systems. Systems may be physical or conceptual; use information technology (IT) or operational technology (OT); include humans; be cyber-physical; and leverage Internet of Things (IoT) or other technologies.

¹¹ A system element can be a discrete component, product, service, subsystem, system, human, organization, infrastructure, or enterprise. System elements are implemented by hardware, software, and firmware that perform operations on information or data; physical structures, devices, and components in the environment of operation; and the people, processes, and procedures for operating, sustaining, and supporting the system elements.

¹² Systems with few or no active functions (e.g., physical infrastructure) may also exhibit assured trustworthiness. For example, the interstate highway system employs safety barriers such as Jersey walls (a system element) that contribute to the transportation system's trustworthiness.

The purpose of a system is to deliver a capability. The capability may directly or indirectly interact with, control, or monitor physical, mechanical, hydraulic, or pneumatic devices or other systems or capabilities, or it may provide the ability to create, manipulate, access, transmit, store, or share resources, such as data and information.

Figure 2 is a general model for the representation of a hierarchical system. Not all systems, such as networks, are hierarchical in nature. Non-hierarchical systems have models that more accurately reflect the relationships of their constituent elements. A system element may itself be considered a system (i.e., comprised of other system elements). Realizing a system of interest involves recursively resolving its structure to the point where understandable and manageable system elements can be implemented (i.e., developed, bought, or reused) and subsequently integrating those elements into the system.

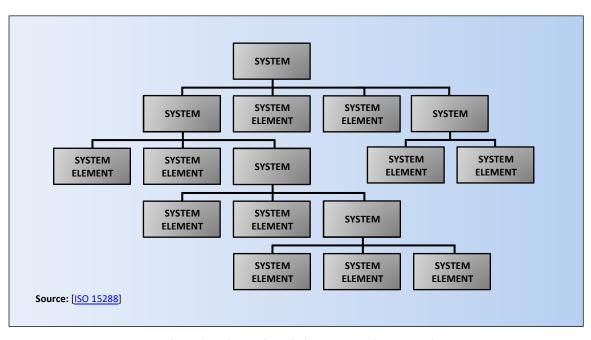


FIGURE 2: MODEL FOR A SYSTEM AND ITS ELEMENTS

A *system of systems* is a set of systems and system elements interacting to provide a unique capability that none of the constituent systems can accomplish on its own. The elements of a system of systems are, by definition, systems themselves. A system of systems consists of several constituent systems plus any inter-system infrastructure, facilities, and processes necessary to enable the constituent systems to integrate or interoperate [ISO 21841].

2.1.2 Interfacing, Enabling, and Interoperating Systems

Interfacing systems are systems that interact with the system of interest. Interfacing systems have an interface for exchanging data, energy, or other resources with the system of interest. An interfacing system exchanges resources with the system of interest during one or more system life cycle stages, such as a system that interfaces for maintenance purposes or a system used to develop the system of interest. The relationships with interfacing systems can be either bidirectional or one way. Interfacing systems have two specific subsets: *enabling systems* and *interoperating systems*.

• **Enabling systems** provide essential services required to create and sustain the system of interest. Examples of enabling systems include software development environments, production systems, training systems, maintenance systems.

• **Interoperating systems** interact with the system of interest for the purpose of jointly performing a function.

Figure 3 illustrates the relationship between the system of interest and its interfacing systems in both the environment of operation and non-operational (external) environment.

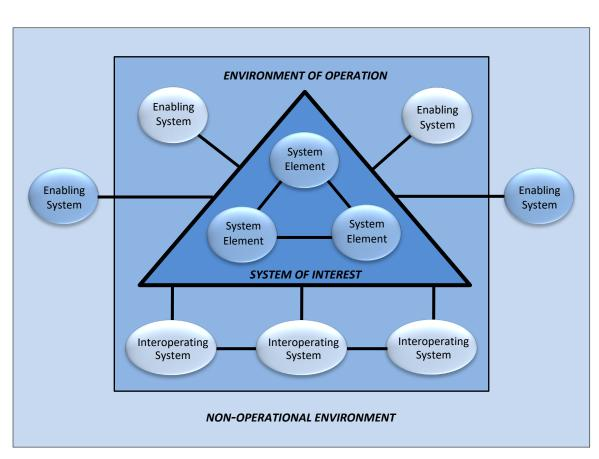


FIGURE 3: SYSTEM OF INTEREST AND INTERFACING SYSTEMS

2.2 SYSTEMS ENGINEERING FOUNDATIONS

Systems engineering is a transdisciplinary and integrative approach to enabling the successful realization, use, and retirement of engineered systems. It employs systems principles and concepts, as well as scientific, technological, and management methods to achieve such systems [INCOSE]. Systems engineering is system-holistic in nature, whereby the contributions across multiple engineering and specialty disciplines are evaluated and balanced to produce a coherent system capability. Systems engineering applies systems science and systems thinking ¹³ to solve problems and balances the often-conflicting needs, priorities, and constraints of performance,

¹³ Systems science is an interdisciplinary field that studies complex systems in nature, society, and science. It aims to develop interdisciplinary foundations that are applicable in a variety of areas, such as social sciences, engineering, biology, and medicine. Systems thinking is a discipline of examining wholes, interrelationships, and patterns [SEBOK].

cost, schedule, and effectiveness to optimize the objectives for the solution with an acceptable level of uncertainty. Systems engineering is *outcome-oriented* and leverages engineering processes to realize a system while effectively managing complexity and serving as the principal integrating mechanism for the technical, management, and support activities related to the engineering effort. Finally, systems engineering is *data-* and *analytics-driven* to ensure that all decisions and trades are guided and informed by data produced by analyses conducted with an appropriate level of fidelity and rigor.

Systems engineering efforts are complex, requiring close coordination between the *engineering team* and stakeholders throughout the system life cycle stages. ¹⁴ While systems engineering is typically considered in terms of its developmental role as part of capability acquisition, systems engineering efforts and responsibilities do not end once a system completes development and is transitioned to the environment of operation for day-to-day operational use. Stakeholders responsible for the system's utilization, support, and retirement provide data to the systems engineering team on an ongoing basis. This data captures experiences, problems, and issues associated with system operation, maintenance, and sustainment. Stakeholders also advise on enhancements and improvements made or desired. In addition, field engineering (also known as sustainment engineering) provides on-site, full system life cycle engineering support for operations, maintenance, and sustainment organizations. Field engineering teams coexist with or are dispatched to operational sites and maintenance depots to provide continuous systems engineering support.

Systems engineering efforts are system specific and context dependent in application. The context includes stakeholders, operating environment, system purpose, and the relationships of the system to other systems, its users, and the owning organization. Systems engineering is concerned with defining and combining a system's multiple subsystems of various physical and logic types to accomplish the system purpose. This necessitates the integration of relevant engineering and science disciplines in a transdisciplinary role. Systems engineering influences and is influenced by organizational structure, budget, schedule, government/corporate/company policy, regulations, law, and culture. Therefore, every project has constraints beyond the physical, logical, and environmental contexts of the system of interest. Additionally, the system design choices may influence all these factors (e.g., government policy and law may be based on the understanding of legislators on which systems can achieve intent).

There are many additional resources available that provide a more in-depth examination of systems engineering. ¹⁵ Such discussions are beyond the scope of this publication.

¹⁴ Nomenclature for stages of the system life cycle varies but often includes concept analysis; solution analysis; technology maturation; system design and development; engineering and manufacturing development; production and deployment; training, operations, and support; and retirement and disposal.

¹⁵ The International Council on Systems Engineering (INCOSE) is a not-for-profit organization founded to promote systems engineering and connect its practitioners. INCOSE offers a systems engineering handbook [INCOSE14] and Systems Engineering Book of Knowledge [SEBoK] as general resources, periodicals such as INCOSE INSIGHT, and other resources through their website (www.incose.org). These resources address specific processes and practices within systems engineering, many referenced within this publication.

¹⁶ The National Aeronautical and Space Administration (NASA) has published a significant amount of material on systems engineering as it is applied to the NASA community. Publications include the NASA Systems Engineering Handbook [NASA07] and two volumes of expanded guidance. Volume 1 discusses systems engineering practices [NASA16]. Volume 2 addresses crosscutting and special topics [NASA18].

CRITICAL SYSTEM BEHAVIORS OF THE FUTURE

"To deliver system behavior, the systems engineer must define a group of subsystems and precisely how those subsystems are to interact with each other. It is the subsystems and their interactions which produce the system-level *behavior*. Many of us recognize a vehicle that can take a 60-degree curve at 200 miles per hour as possessing a valuable system behavior. Would we as quickly recognize safe, private, trusted, and available as system behaviors? These behaviors require the same careful system-level design and trades to achieve optimal solutions as the performance system behavior I mentioned above. And there is a clear need — investors want the system to keep their data private, to be safe, and to be trustworthy so that their control is not compromised by a cyber threat, and to be highly available.

If we systems engineers are willing to recognize these behaviors as system behaviors, then we are accountable for delivering them as part of our job. If we choose to view these behaviors as attributes of the parts of our system but not the system as a whole, then we are likely to consider them as jobs for the "specialty engineers." I've looked back into past behaviors of our system engineering community. What I find are examples of systems engineers giving our "specialty engineering" colleagues these challenges by way of the requirements-allocation process. I think we have been wrong to do this. Our "specialty" colleagues are likely to take these allocated requirements and focus on building safe, private, trusted, available parts of a system—rather than in delivering safe, private, trusted, and available system behaviors. It is true you can build a safer system by building safe parts. However, you can't build a truly safe system without having safe parts interacting with each other in a safe manner. The same can be said for other system behaviors (private, trusted, available, and so on)." [INCOSE13]

-- **John A. Thomas**President, INCOSE

2.3 TRUST AND TRUSTWORTHINESS

The concepts of *trust* and *trustworthiness* are foundational to engineering trustworthy secure systems, to the decisions made to grant trust, and to the extent which trust is granted based on *demonstrated* trustworthiness. Trust is a belief that an entity meets certain expectations, and therefore, can be relied upon. The terms *belief* and *can* imply that trust may be granted to an entity whether the entity is trustworthy or not. A trustworthy entity is one for which sufficient evidence exists to support its claimed trustworthiness. Thus, trustworthiness is the demonstrated ability and, therefore, the worthiness of an entity to be trusted to satisfy expectations, including satisfying expectations in the face of adversity. Trustworthiness, being something demonstrated, is based on evidence that supports a claim or judgment of an entity being worthy to be trusted [Schroeder77] [Neumann04] [Levin07].

Since trust is not necessarily based on a judgment of trustworthiness, the decision to trust an entity should consider the consequences, effects, and impacts of expectations not being fulfilled because of non-performance, whether due to failure, deficiency, or incompetence. Trust that is granted without establishing the required trustworthiness is a significant contributor to risk. The concepts of trust and trustworthiness are discussed in greater detail in Appendix F.

ENGINEERING FOR TRUST

In January 2022, INCOSE released the Systems Engineering Vision 2035 [INCOSE22]. It is intended to inspire and guide the strategic direction for the global systems engineering community. A core element identified for the future state of systems engineering is increased confidence in systems to improve the practice of engineering trusted systems.

[FUSE21] noted that a key problem to address in realizing Vision 2035 is that "Systems security has moved from its traditional focus on trust to a more singular focus on risk." The need is to prove a level of system security through evidence-based assurance.

635

CHAPTER THREE

636

637

648

SYSTEM SECURITY CONCEPTS

- 638 ENGINEERING PERSPECTIVE TO ENGINEER TRUSTWORTHY SECURE SYSTEMS
- This chapter describes the aspects necessary for a systems engineering perspective on security. A
- systems engineering perspective on security requires an understanding of the concepts of security
- 641 (Section 3.4) and system security (Section 3.5), as well as the nature and characteristics of systems
- 642 (Section 3.1). It also requires an understanding of the concepts of assets (Section 3.2) and loss
- 643 (Section 3.3) in order to reason about asset loss (Section 3.6) and determine protection needs
- 644 (Section 3.7). In satisfying such needs, specific viewpoints (Section 3.8) and how security is
- demonstrated are considered, including what is adequate (Section 3.9). Holistically, the systems
- engineering subdiscipline that encompasses these considerations is referred to as systems
- security engineering (Section 3.10).

3.1 THE CONCEPT OF SECURITY

- A system with freedom from those conditions that can cause a loss of assets with unacceptable
- consequences must provide the intended behaviors and outcomes (e.g., the intended system
- functionality) and avoid any unintended behaviors and outcomes that constitute a loss. The term
- *intended* has two cases, both of which must be satisfied:
- **Design intent:** As intended by the design
- **User intent:** As intended by the user
- 655 A system delivering a capability per the design intent but inconsistent with the user intent 656 constitutes a loss. For example, vehicle control loss might result from a failure in the vehicle's 657 steering control function (i.e., failure to meet the design intent) or through an attack that takes 658 control away from the driver (i.e., failure to meet the user intent). The primary security objective 659 is to ensure only the intended behaviors and outcomes occur, both with the system and within 660 the system. ¹⁷ Every security need and concern derive from this objective, which is based on the 661 concept of authorization for what is and is not allowed. 18 As such, the primary security control 662 objective is enforcing constraints in the form of rules for allowed and disallowed behaviors and 663 outcomes. This control objective – and a foundational principle of trustworthy secure design – is Mediated Access. If access is not mediated (i.e., controlled though enforcing constraints) following
- Mediated Access. If access is not mediated (i.e., controlled though enforcing constraints) following
 a set of non-conflicting rules, then no basis exists upon which to claim security is achieved.
- The rules for mediated access are stated in a set of security policies¹⁹ that reflect or are derived from laws, directives, regulations, life cycle concepts, requirements, or other specifically stated stakeholder objectives. A security policy includes a *scope of control* that establishes bounds within

CHAPTER THREE PAGE 13

¹⁷ Intended behaviors include interactions. Relevant interactions include human-to-machine and machine-to-machine interactions. Human-to-machine interactions are typically transformed into machine-to-machine interactions, whereby a machine element operates on behalf of the human.

¹⁸ An attacker seeks to produce unauthorized behaviors or outcomes. Attackers attempt to accomplish something that they are not authorized to accomplish, even if that behavior or outcome is authorized for some other entity.

¹⁹ A *security policy* is a set of rules governing security-relevant system and system element behavior. See <u>Appendix C</u>.

²⁰ Life cycle concepts include operation, sustainment, evolution, maintenance, training, startup, and shutdown.

686

687

688

689

690

691

692

693

694

695

696

697

698

699

700

701 702 _____

- which the policy applies. Security policy rules are stated in terms of subjects (active entities), objects (passive entities), and the operations the subject can perform or invoke on the object.²¹
- The rules govern *subject-to-object* and *subject-to-subject* behaviors and outcomes. Each security
- 672 policy rule must be accurate, consistent, compatible, and complete with respect to stakeholder
- objectives for the defined scope of control.²² Inconsistency, incompatibility, or incompleteness in
- the security policy rules leads to protection gaps. Equally important is that the security protection capabilities of the system are aligned with and can achieve the expectations of the policy.
- 676 Privileges²³ define the set of allowed and disallowed behavior and outcomes granted to a subject.
 677 Privileges are the basis for making mediated access decisions. A restrictive default practice for
 678 security policy enforcement is to design the enforcement mechanism to allow only what the policy
 679 explicitly allows and to deny everything else. For a system to be deemed trustworthy secure, there
- must be sufficient confidence that the system is capable of enforcing security policy on a continuous basis for the duration of the time that the security policy is in effect (Appendix F).

3.2 THE CONCEPT OF AN ADEQUATELY SECURE SYSTEM

- Adequate security is a concept that enables meaningful judgments about the idealistic nature of security objectives. The definition of security expresses an ideal that encapsulates three essential characteristics of a secure system. A secure system:
 - Enables the delivery of the required system capability despite intentional and unintentional forms of adversity
 - Enforces constraints to ensure that only the desired behaviors and outcomes associated with the required system capability are realized while satisfying the first aspect
 - Enforces constraints based on a set of rules to ensure that only authorized human-to-machine and machine-to-machine interactions and operations are allowed to occur while satisfying the second aspect
 - These characteristics are to be achieved to the extent practicable, therefore resulting in a gap between the ideal secure system and the security performance that the system can dependably achieve.²⁴ The judgment that a system is *adequately secure*²⁵ requires an evidence-based determination that security performance is optimized against all other performance objectives and constraints. The scope of conditions relevant to security and the acceptable level of security are specific to the stakeholder needs. To be adequately secure, the system:
 - Is assessed to meet minimum tolerable levels²⁶ of security, as determined by experience, analysis, or a combination of both
 - Is as secure as reasonably practicable (ASARP), (i.e., an incremental improvement in security would require a disproportionate deterioration of meeting other system cost, schedule, or

CHAPTER THREE PAGE 14

²¹ Active entities exhibit behavior (e.g., a process in execution) while passive entities do not (e.g., data, file).

²² At the highest level of assurance, security policies are formally specified and verified.

²³ Privileges are also referred to as authorizations or rights.

²⁴ Because system security is asymmetric – that is, things can be observed to be insecure, but no observation allows one to declare an arbitrary system secure [Herley16] – the ideal cannot be achieved without some uncertainty.

²⁵ The concept of *adequately secure* is an adaptation of the concept of *adequately safe* from [NASA14].

²⁶ Below such levels, the system is considered insecure.

performance objectives, would violate system constraints, or would require unacceptable concessions such as an unacceptable change in the way operations are performed)

An adequately secure system does not necessarily preclude all of the conditions that can lead to undesirable consequences. The minimum tolerable levels of security and interpretations of "as secure as reasonably practicable" may not be fixed over the life of a system. The information gathered while the system is in use and the lessons learned may inform candidate modifications that raise the bar on either or both.

The concept of adequately secure is therefore, inherently context-dependent, and subjective in nature. It is based on the assertions and expectations about the system security objectives and determining those objectives have been achieved. Figure 4 illustrates the tradeoffs between system security and the cost, schedule, and technical performance of the system.

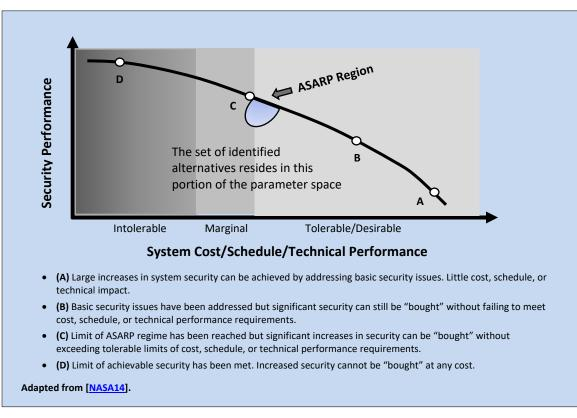


FIGURE 4: SYSTEM SECURITY AND COST/SCHEDULE/TECHNICAL PERFORMANCE

All systems operate in and transition between a set of states. These states and transitions may correspond to or be defined by characteristics of the system, such as how the system functions (e.g., start, run, idle, recovery), how the system is used (e.g., operational, training, maintenance, peacetime, wartime), and by environment conditions (e.g., temperature ranges, under fire or not). There are security characteristics that determine whether each state or transition is secure, insecure, or indeterminate (unknown whether secure or insecure). Adequate security depends on being able to distinguish among secure, insecure, and indeterminate states and to keep the system operating in secure states by applying the principles of <u>Protective Failure</u> and <u>Protective Recovery</u>.

CHAPTER THREE PAGE 15

System states may be secure states (i.e., what states are desired and allowed) and insecure states (i.e., what states are not desired nor allowed). Ideally, a secure system is a system that begins execution in a secure state and does not transition to an insecure state. That is, every state transition results in the same or another secure state. Each state transition must also be secure. Figure 5 illustrates a subset of these "idealized" secure system state transitions.

Protective failure requires the ability to: (1) detect that the system is in an insecure state, and (2) detect a transition that will place the system into an insecure state for the purposes of responding to avoid the propagation of new failure. Protective failure calls for responsive and corrective actions, including (when needed) transitioning to a secure halt state with a protected recovery to allow for the continuation of operations in a reconstituted, reconfigured, or alternative secure operational mode. Other stakeholder objectives may necessitate the continuation of operations in a less-than-fully-secure state and should be reflected as necessary in such things as policy and requirements (Appendix C.3).

Protective recovery requires the ability to take reactive, responsive, or corrective action to securely transition from an insecure state to a secure state (or a less insecure state). The secure state achieved after completing protective recovery actions includes those actions that limit or prevent any further state transition and those that constitute a type of degraded capability, mode, or operation.

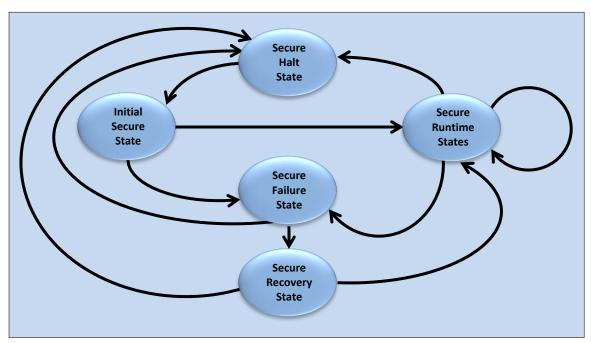


FIGURE 5: IDEALIZED NOTIONAL SECURE SYSTEM STATE TRANSITIONS

3.3 THE NATURE AND CHARACTER OF SYSTEMS

The nature and characteristics of systems, their interrelationships with other systems, and their role as part of a system of systems all impact security (including determining adequate security) and efforts to achieve a trustworthy secure system of interest. The system characteristics that impact system security and trustworthiness vary and can include:

CHAPTER THREE PAGE 16

- System type, function, and primary purpose
- System technological, mechanical, physical, and human element characteristics
- System states and modes of operation
- Criticality or importance of the system
- Ramifications of the system's failure to meet its performance expectations, to function
 correctly, to produce only the intended behaviors and outcomes, and to provide for its own
 protection (i.e., self-protection)²⁷
- System concept for the delivery of capability
- Approach to acquisition of the system
- Approach to managerial and operational governance
- Value, sensitivity, and criticality of assets entrusted to and used by the system
- The system's interfaces and those interfacing systems that interact through those interfaces
- Role as a constituent system in one or more system of systems

3.4 THE CONCEPT OF ASSETS

An asset is an item of value. There are many different types of assets. Assets are broadly categorized as either *tangible* or *intangible*. Tangible assets include physical items, such as hardware, computing platforms, or other technology components. Intangible assets include humans, firmware, software, capabilities, functions, services, trademarks, intellectual property, data, copyrights, patents, image, or reputation.²⁸ Within asset categories, assets can be further identified and described in terms of common asset classes as illustrated in Table 1.

Assets may also be considered as individual items or as an aggregate or group of items that spans asset types or asset classes (e.g., personnel data, fire control function, environmental sensor capability). This publication uses the term *asset of interest* to emphasize and establish bounds on the scope of reasoning for a specific asset, asset type, or asset class.

TABLE 1: COMMON ASSET CLASSES

ASSET CLASS	DESCRIPTION	LOSS PROTECTION CRITERIA
MATERIAL RESOURCES AND INFRASTRUCTURE	This asset class includes physical property (e.g., buildings, facilities, equipment) and physical resources (e.g., water, fuel). It also includes the basic physical and organizational structures and facilities (i.e., infrastructure) needed for an activity or the operation of an enterprise or society. ²⁹ An infrastructure may be comprised of assets in other classes. For example, the National Airspace System	Material resources are protected from loss if they are not stolen, damaged, or destroyed or are able to function or be used as intended, as needed, and when needed. Infrastructure is protected from loss if it meets performance expectations while delivering only

²⁷ To the extent feasible, *self-protection* is a required capability that enables the system to deliver the required stakeholder capabilities while also protecting their assets against loss and the consequences of loss.

CHAPTER THREE PAGE 17

-

765

766

767

768

769

770

771

772

773

774

775

776

²⁸ Humans are perhaps the most important and valuable of all intangible assets. Safety explicitly considers the human asset, and that same consideration is equally applicable to security.

²⁹ Adapted from the Merriam Webster and Oxford definitions of *infrastructure*.

ASSET CLASS	DESCRIPTION	LOSS PROTECTION CRITERIA
	(NAS) may be considered infrastructure that itself is a system and contains other elements that are forms of systems and infrastructures, such as Air Traffic Control, navigational aids, weather aids, airports, and the aircraft that maneuver within the NAS.	the authorized and intended capability and producing only the authorized and intended outcomes.
SYSTEM CAPABILITY	This asset class is the set of capabilities or services provided by the system. Generally, system capability is determined by: (1) the nature of the system (e.g., entertainment, vehicular, medical, financial, industrial, or recreational), and (2) the use of the system to achieve mission or business objectives.	System capability is protected from loss if the system meets its performance expectations while delivering only the authorized and intended capability and producing only the authorized and intended outcomes.
HUMAN RESOURCES	This asset class includes personnel who are part of the system and personnel who are directly or indirectly involved with or affected by the system. The consequences of loss associated with the system may significantly change the importance of this asset class (e.g., the effect on personnel due to a failure of a guidance system in an aircraft is significantly different from the effect on personnel due to the breach of a system that compromises individual credit card information).	Human resources are protected from loss if they are not injured, suffer illness, or killed.
INTELLECTUAL PROPERTY ³⁰	This asset class includes trade secrets, recipes, technology, 31 and other items that constitute an advantage over competitors. The advantage is domain-specific and may be referred to as a competitive advantage, technological advantage, or combative advantage.	Intellectual property is protected from loss if it is not stolen, corrupted, destroyed, copied, substituted in an unauthorized manner, or reverse-engineered in an unauthorized manner.
DATA AND INFORMATION	This asset class includes all types of data and information (aggregations of data) and all encodings and representations of data and information (e.g., digital, optical, audio, visual). There are general sensitivity classes of data and information that do not fall within the above categories, such as classified information, Controlled Unclassified Information (CUI), and unclassified data and information.	Data and information are protected from loss due to unauthorized alteration, exfiltration, infiltration, and destruction.
DERIVATIVE NON- TANGIBLES	This asset class is comprised of derivative, non-tangible assets, such as image, reputation, and trust. These assets are defined, assessed, and affected – positively and negatively – by the success or failure to provide adequate protection for assets in the other classes.	Non-tangible assets are protected from loss by ensuring the adequate protection of assets in the other classes.

CHAPTER THREE PAGE 18

³⁰ The term *intellectual property* is defined as an output of a creative human thought process that has some intellectual or informational value [ISO 24765]. Examples include microcomputer design and computer programs.

³¹ The term *technology* is defined as the application of scientific knowledge, tools, techniques, crafts, systems, or methods of organization to solve a problem or achieve an objective [ISO 16290].

779 The valuation of an asset is a key input in decision-making about investments to protect an asset. 780 Stakeholders determine valuation. For those cases where an asset is associated with multiple 781 stakeholders, there may be differing, contradictory, competing, or conflicting concerns about the 782 valuation of the asset. These differences are addressed as part of discussions that resolve 783 differences associated with agreements on needs, expectations, and requirements. An asset's 784 valuation may be influenced by a variety of factors that include the cost (i.e., monetary, time, 785 material, human resources) to develop or acquire, the cost to maintain, the cost to repair or 786 replace, the cost if the asset is not repairable or replaceable, and the importance of completing 787 an objective.

3.5 THE CONCEPTS OF LOSS AND LOSS CONTROL

Loss is the experience of having an asset taken away or destroyed or the failure to keep or to continue to have an asset in a desired state or form. ³² A loss typically results from an adverse event or condition that causes unacceptable ramifications, consequences, or impacts. A specific loss is determined and assessed independent of the causal events and conditions necessary to produce the loss (i.e., the triggering event, such as an error of omission, or the exploitation event, such as an attack). Examples of resultant adverse events or conditions and their ramifications, impacts, or consequences include:

- 1. **Adverse event or condition:** Data is stolen or inadvertently disclosed on a public website; it is no longer solely in the possession of the owner or entities authorized by the owner.
- Ramification, impact, or consequence: Market share and competitive advantage is taken away because the data that was lost or stolen provided detailed instructions for a precision machining method that no other company possessed.
- 801 2. Adverse event or condition: Flat tire on a vehicle; it no longer supports the vehicle weight.
- Ramification, impact, or consequence: One cannot drive the vehicle and needs alternate transportation to get to work, the store, or go on vacation.
- 3. **Adverse event or condition:** Confidence in the system of interest operating correctly is lost or questioned.
- Ramification, impact, or consequence: A loss of trust in the system and its outputs, whether the loss of confidence is justified or not.
 - While the loss condition or event is negative relative to the intended norm, the effect of the loss can be either neutral/inconsequential or negative/consequential. For example, a flat tire on a vehicle that is used only for off-road excursion is neutral /inconsequential if no such excursion is planned or affected.
- Loss may occur because of a single or combination of intentional and unintentional causes, events, and conditions. These may include the authorized or unauthorized use of the system; intentional acts of disruption or subversion; human and machine faults, errors, and failures; human acts of misuse and abuse; and the by-product of emergence, side effects, and feature interaction. These losses may be inconsequential to the mission or business objectives that the system supports the objectives may still be achieved despite suffering an immediate or eventual loss that impacts other stakeholder objectives.

CHAPTER THREE PAGE 19

788

789

790

791

792

793

794

795

796

797

808

809

810

811

³² Adapted from the Merriam Webster definition of loss.

The potential to experience loss suggests the need for *loss control objectives* which serve as the basis for judgments about effectively addressing the prevention and limiting of loss. This includes the resultant adverse events and conditions and their ramifications. The loss control objectives also serve as the basis to acquire evidence of assurance that the system as designed, built, used, and sustained will adequately protect against loss while achieving its design intent. The loss control objectives reflect an ideal to preserve the assets' characteristics (i.e., state, condition, form, utility) to the extent practicable despite the potential for those characteristics to be changed. The objectives accept uncertainty in the form of limits to what can be done (i.e., not all losses can be avoided) and limits to the effectiveness of what is done (i.e., anything done has its scope of effectiveness and set of potential failure modes).

Due to uncertainty, it is not possible to guarantee that some form of loss will not occur. There is a need to place an emphasis on protection against the effects of loss, including cascading or ripple events (i.e., the immediate effect of a loss causes some additional unintended or undesired effect or causes additional losses to occur). Thus, holistically protecting against loss and the unintended or undesired effects of loss considers the full spectrum of possible loss across types of losses and loss effects associated with each asset class. This is important considering that all forms of adversity are not knowable. Therefore, it is prudent to ensure there is focus on the effect to be controlled rather than on the cause when protecting against loss. A focus on cause is important, but that focus should have a basis in the effect to be controlled.

The loss control objectives in Table 2 address the possibilities to control the potential for loss and the effects of loss given the limits of certainty, feasibility, and practicality. Collectively, the loss control objectives include the concerns attributed to security and to system safety, survivability, and resilience. Note that satisfying loss control objectives may require trade-offs. Avoiding or limiting the loss of one asset may come at the expense of not avoiding or limiting the loss of another asset, as well as having trade-offs with other objectives (e.g., cost and schedule).

844 TABLE 2: LOSS CONTROL OBJECTIVES

LOSS CONTROL OBJECTIVE	DISCUSSION
LOSS PREVENTION (Prevent the loss from occurring)	 This is the case where a loss is totally avoided. That is, despite the presence of adversity: The system continues to provide only the intended behavior and produces only the intended outcomes The desired properties of the system and assets used by the system are retained The assets continue to exist Loss avoidance may be achieved by any combination of: Preventing or removing the event or events that cause the loss Preventing or removing the condition or conditions that allow the loss to occur Not suffering an adverse effect despite the events or conditions Terms such as avoid, continue, delay, divert, eliminate, harden, prevent, redirect, remove, tolerate, and withstand are typically used to characterize approaches to achieve this objective such that a loss does not occur despite the system being subjected to adversity The term tolerate refers to the objective of fault/failure tolerance, whereby adversity in the form of faults, errors, and failures is rendered inconsequential and does not alter or prevent the realization of authorized and intended system behavior and outcomes (i.e., the faults, efforts, and failures are tolerated)

LOSS CONTROL DISCUSSION **OBJECTIVE** • This covers cases where a loss can or has occurred, and the extent of loss is to be limited LOSS LIMITATION (Limit the extent of • The extent of loss can be limited in terms of any combination of the following: the loss) - Limited dispersion (e.g., migration, propagation, spreading, ripple, domino, or cascading effects) - Limited duration (e.g., milliseconds, minutes, hours, days) - Limited capacity (e.g., diminished utility, delivery of function, service, or capability) - Limited volume (e.g., bits or bytes of data/information) • Decisions to limit the extent of loss may require prioritizing what constitutes acceptable loss across a set of losses, whereby the objective to limit the loss for one asset requires accepting a loss of some other asset • The extreme case of loss limitation is to avoid destruction of the asset • Terms such as tolerate, withstand, remove, continue, constrain, stop/halt, and restart fall into this category in the case where the loss occurs and the system can, or enables the ability to, limit the effect of the loss • Loss recovery and loss delay are two means to limit loss: - Loss Recovery: Action is taken by the system or enabled by the system to recover (or allow the recovery of) some or all of its ability to function (i.e., behave, interact, produce outcomes) and to recover assets used by the system (e.g., re-imaging, reloading, or recreating data and information, including software in the system). The restoration of the asset, fully or partially, can limit the dispersion, duration, capacity, or volume of the loss. - Loss Delay: The loss event is avoided until the adverse effect is lessened or when a delay enables a more robust response or quicker recovery. • System and environmental conditions may be assumed to result in loss, but measures are taken to limit impacts Terms such as contain, recover, restore, reconstitute, reconfigure, and restart are typically used to characterize approaches to achieving this objective

845

846

847

848

849

850

851

852

853

854

855

856

857

858

3.6 REASONING ABOUT ASSET LOSS

As shown in Figure 6, the elements of a structured approach to reason about asset loss include: (1) context of loss, (2) confidence in addressing loss, (3) significance of loss, (4) addressing loss, and (5) cause of loss. The elements provide an asset-protection basis to determine the objectives for a secure system, optimize the system protection capability, and judge the overall suitability and effectiveness of the implemented protections.³³ The elements are also grouped into two objectives to facilitate reasoning about the *asset of interest*:

- OBJECTIVE 1: Determine asset protection needs
 - Context of Loss: The scope and criteria that bounds reasoning about asset loss
 - Significance of Loss: The effect of asset loss (or adverse impact) based upon its valuation
 - Confidence in Addressing Loss: The assurance to be achieved based on claims-driven and evidence-based arguments about the effectiveness of what is done to address potential and actual loss

³³ Applying the asset reasoning approach works equally to reason about assets in terms of mission (i.e., mission-driven asset reasoning), organization (i.e., organization-driven asset reasoning), and enterprise (i.e., enterprise-driven asset reasoning).

859

860

861

862

863

864

865

866

868 869

870

871

872

873

874

875

876

877

878

- OBJECTIVE 2: Satisfy asset protection needs
 - Cause of Loss: The events, conditions, or circumstances that describe what has happened before and what can happen in the future and that constitute the potential for loss to occur
 - Addressing Loss: The various actions taken to exercise control over loss to the extent practicable. The control objectives are to prevent loss from occurring and to limit the extent and duration for those losses that do occur. Limiting loss includes recovery from loss to the extent practicable.
- 867 Each of these elements is discussed in greater detail below.

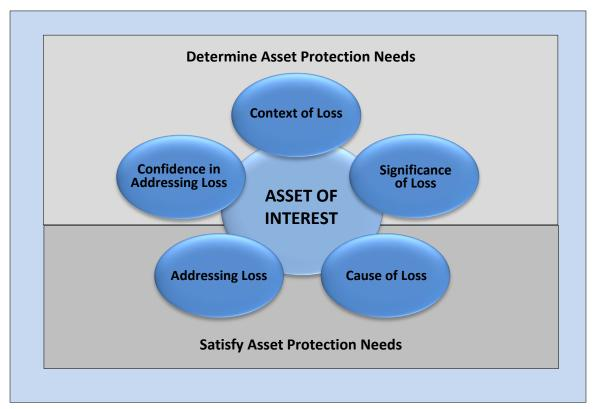


FIGURE 6: REASONING ABOUT ASSET PROTECTION

The asset of interest is the asset class, asset type, or individual asset being addressed. Reasoning about loss is based on the asset of interest. Distinguishing the asset of interest from all other assets provides clarity in the interpretation of loss for the asset of interest and the associated judgments of suitability and effectiveness of protections employed. A focus on a specific asset class, type, or discrete element also enables precise traceability to requirements that support the analysis needed to determine the protection-relevant impact of changes to requirements.

The context of loss establishes the boundary, scope, and time frame for the reasoning, analyses, assessments, and conclusions about the asset of interest. The context of loss also provides a basis to relate and trace asset dependencies and interactions and to group assets for protection. The

context of loss time frame is particularly important because the asset of interest has a life cycle³⁴ that is different from the system of interest.³⁵ For example, the asset of interest may be created, configured, or modified outside of the scope of control of the system of interest yet be within the scope of the engineering effort. The asset of interest, once within the scope of control of the system of interest, may have differing protection needs associated with the state or mode of the system (e.g., the system operational mode protection may differ from the system training mode). Additionally, system life cycle assets (Section 3.8) may exist only within a development or production system and their associated supporting environments. The effect of the loss for these assets may transfer to a loss associated with the system of interest. Therefore, the context of loss includes the life cycle of the asset, the state and mode of the system, and other time-based periods or characteristics during which loss is addressed.

TIMEFRAME OF LOSS – AN EXAMPLE

A financial portfolio (an asset or collection of assets) with specific investment objectives and risk acceptance considerations may be created by a financial advisor for a client, funded by the client, and subsequently managed using multiple systems across one or more institutional investment firms throughout the portfolio's life cycle. Each asset of interest within the portfolio may have differing protection needs at different times depending on the type of asset, market conditions, regulatory jurisdiction, risk position, and other asset management factors that are imposed on the system.

The significance of loss is the adverse effect on the asset of interest or the resultant adverse effect associated with the asset. The significance of loss is best described as an experience that is to be avoided, thereby warranting an investment to protect against it occurring and to minimize the extent of the adverse effect should it occur. The significance of loss is determined and assessed as an effects-based judgment. That is, it is determined without any consideration of how or why the loss occurs, the probability or likelihood of the loss occurring, and any intent or the absence of intent related to the loss.³⁶

The consequence of loss simply answers the following question: "What are the ramifications, effects, and problems that result from suffering a loss of the asset of interest?" The significance of loss requires clarity in what loss means for the asset of interest. Examples of terms used to describe asset loss include ability, accessibility, accuracy, assurance, advantage (technological, competitive, combatant), capability, control, correctness, existence, investment, ownership, performance, possession, precision, quality, satisfaction, and time.

³⁴ The lifetime of an asset may be different from the lifetime of the system. Assets may predate the system and may persist after the system's retirement from use. The significance of the loss of an asset can have ramifications that are independent of the system, system function, and business and mission objectives.

³⁵ The asset life cycle is the same as the system life cycle when the asset of interest is the system of interest. The asset life cycle may be the same or shorter than the system life cycle for those assets created by the system of interest and only required while the system of interest is operating.

³⁶ Determining the consequence of loss is not a determination of risk.

Confidence in addressing loss ensures that protections have a body of objective evidence that demonstrates the effectiveness, sufficiency, and suitability of protective measures to satisfy asset protection needs. Confidence in addressing loss is cumulative. It begins with determining the loss concerns for the asset of interest and continuously builds as those concerns are better understood and addressed across the context of loss, the consequence of loss, the causes of loss, and how loss is addressed. The evidence basis that provides confidence is informed by verification and validation activities that occur throughout the life cycles of the assets and the system, including requirements elicitation and analysis. A key informing element to those activities is to ensure that the results contribute to the confidence sought.

The cause of loss³⁷ is the individual or combination of events, conditions, and circumstances that result in some form of loss of an asset. The causes of asset loss constitute a continuum that includes intentional, unintentional, accidental, incidental, misuse, abuse, error, defect, fault, weakness, and failure events and conditions. This continuum spans all human-based, machine-based, physical-based, and nature-based drivers of loss. The following considerations apply to reasoning about the causes of loss:

- Single events and conditions that alone can produce the loss
- Combinations, sequences, and aggregate events and conditions
 - Events and conditions that are desirable, intended, and even planned yet produce unanticipated, unforeseen, and unpredictable results
 - Cascading and ripple events and conditions

SIGNIFICANCE OF LOSS – AN EXAMPLE

The significance of loss due to a flat tire is determined and assessed without consideration of how or why the tire became flat (e.g., puncture, manufacturing defect, impact with curb or other object) and without any consideration of malicious intent (e.g., tire cut, valve stem loosened). Regardless of how or why the tire became flat, the significance of loss remains the same (e.g., loss of control if the vehicle is moving, inability to drive if the vehicle is stationary, time lost to replace or repair the tire to make the vehicle operable). The significance of loss due to a flat tire includes the inability to steer the vehicle, and the resultant adverse effect may be to impact some other object (i.e., a crash). The adverse effect of the loss of steering (loss of control) is specific, while the adverse effect of a crash is general (many other circumstances may result in a crash without any loss of the ability to steer the vehicle).

³⁷ Many terms are used to describe the cause of asset loss. Some of these terms are specific to a community of interest or specialty field, while others span communities and specialties. There are also cases where the same term may be used differently across communities and specialty fields (e.g., the term *threat* has varying interpretations across communities, such as physical security, cybersecurity, commerce, law enforcement, industry, military combat operations, and military intelligence). The terms typically used as a synonym for the cause of asset loss include attack, breach, compromise, hazard, mishap, threat, violation, and vulnerability.

Finally, the causes of asset loss answer the following questions: "How can loss occur?" and "How has loss occurred in the past?" However, determining how loss can occur does not require asking or answering the question "What is likely or probable to happen?" 38

- Addressing loss occurs through the protective measures that enforce constraints to ensure that only authorized and intended behaviors and outcomes of the system occur. These include:
 - Protective measures that are provided by the *machine* portion of the system (i.e., the system architecture and design, the use of engineered features and devices within the architecture and design)
 - Protective measures that are provided by the human in the system (i.e., personnel, practices, procedures, the use of tools to support the human as a system element, and the human role in designing and building the machine part of the system)
 - Protective measures that are provided by the *physical environment* (i.e., controlled access areas, facility access points, physical monitoring, environmental controls, fire suppression)

The terminology used to describe means and methods includes mechanisms, configurations, controls, safeguards, countermeasures, features, techniques, overrides, practices, procedures, processes, and inhibits. These may be applied in accordance with governing policies, regulations, laws, practices, standards, and techniques.

ASSET-BASED PROTECTION – ENGINEERING FOR SUCCESS

Don't focus on what is *likely* to happen. Instead, focus on what *can* happen, and be prepared. That is what systems security engineering means by adopting a proactive and reactive strategy (Section D.2) in the form of a *concept of secure function* that addresses the spectrum of asset loss and associated consequences. This means proactively planning and designing to prevent the loss of an asset that you are not willing to accept, to be able to minimize the consequences should such a loss occur, and to be in an informed position to reactively recover from the loss when it does happen.

948

3.7 PROTECTION NEEDS

Stakeholders have a need to achieve their mission or business objectives in a secure manner that preserves assets and limits the extent of asset loss. Asset protection must be continuous, thereby making it possible for stakeholders to have a realistic expectation of continuous success in the ability of their systems to support and achieve their objectives.

The scope and expectations for the protection of assets is foundational to achieving the design intent for a trustworthy secure system. Protection needs typically correlate to the severity of consequences associated with the loss of an asset. The protection needs are determined from all needs, concerns, priorities, and constraints to protect and preserve stakeholder and system

CHAPTER THREE PAGE 25

947

949

950

951

952

953

934

935

936

937

938

939

940

941

942

943

944

945

946

954 955

956

957

³⁸ This point distinguishes analysis of what can happen from a risk assessment that determines probability greater than zero and less than one that the adverse event will happen.

958959960

assets. There are three perspectives for protection needs: (1) the *stakeholder* perspective, (2) the *system* perspective, and (3) the *trades* perspective. Figure 7 illustrates the key input sources used to define protection needs and the outputs derived from the specification of those needs.

961

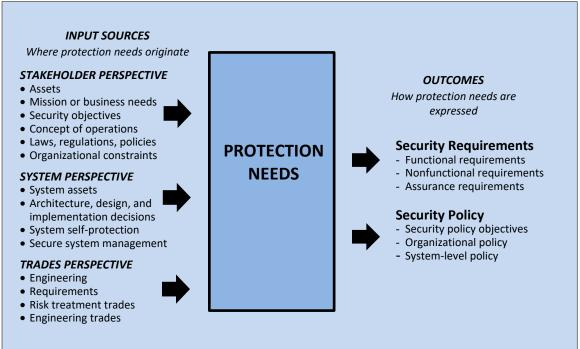


FIGURE 7: DEFINING PROTECTION NEEDS

The purpose of establishing the *need for protection* is to decide what assets to protect and to determine the priority given to such protection. This can be accomplished without considering a cause or condition against which to protect. As shown in Figure 8, the need for protection is derived from the relationship among the asset of interest, context of loss, type of loss, and the consequences of loss. This approach establishes the need for protection that, once validated by stakeholders across all assets of interest, provides the basis for developing security objectives and requirements.³⁹

971

962963

964

965

966

967

968

969

970

No system can provide **absolute** security due to the limits of human certainty, the uncertainty that exists in the life cycle of every system, and the constraints of cost, schedule, performance, feasibility, and practicality. As such, trade-offs made routinely across contradictory, competing, and conflicting needs and constraints are optimized to achieve **adequate** security, which reflects a decision made by stakeholders.

972 973

³⁹ Requirements provide a formal and clear expression of the needs, concerns, priorities, and constraints to be satisfied for system function, operation, and maintenance. Each requirement is accompanied by verification methods for demonstrating that the requirement is satisfied. Requirements must be accurate, unambiguous, comprehensive, evaluatable, and achievable.

975976

977

978

979

980

981

982

983

984

985

986

988

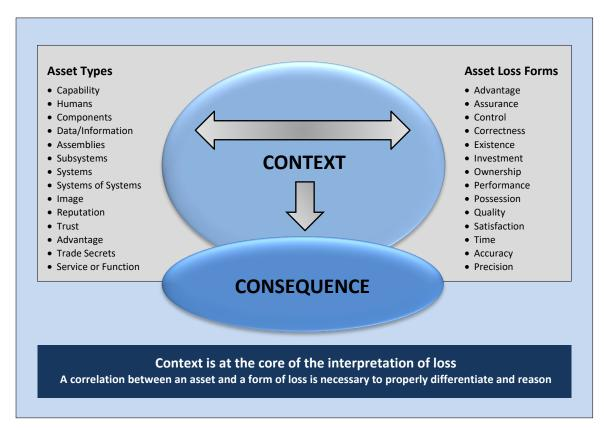


FIGURE 8: RELATIONSHIP AMONG ASSET, LOSS, AND CONSEQUENCE

Summarizing, the following considerations impact the identification of protection needs:

- Assets have different classes and types
- Assets are associated with stakeholders and the system
 - Some assets are associated with stakeholders (i.e., stakeholder assets) and have a purpose, use, and existence that is independent of the system being designed
 - Some assets are associated with the system, are dependent on characteristics of the system design and behavior, and are typically unknown to stakeholders
- Loss interpretation is dual-faceted
 - The effect on the asset of interest
- The effect on those who value the asset of interest
- Loss interpretation is temporal and state-based
 - Spans a continuum within and across asset types and classes
- 989 May change across the life cycle of the asset and the state in which the asset exists or is utilized
- Asset-based judgments are subjective
- 992 Asset valuation

993 - Asset loss ramifications

Asset protection suitability, effectiveness, and dependability

The stakeholder perspective is based on the assets that belong to stakeholders. Therefore, those stakeholders determine the protection needs. The system perspective is based on the assets necessary for the system to function. These assets are determined by system design decisions and the criticality and priority⁴⁰ of the asset in providing or supporting the functions of the system. Stakeholders are typically unaware of the existence of system assets and are not able to make decisions about the protection needs for system assets. The protection of system assets is an element of trustworthy secure system design.

Protection needs are continuously reassessed and adjusted as variances, changes, and trades occur throughout the system life cycle. These include the maturation of the system design and life cycle concepts, improved understanding of the operational environment (e.g., a more thorough understanding of adversities), and changes in understanding the consequences of asset loss. Revisiting protection needs is a necessary part of the iterative nature of systems engineering and with it, systems security engineering — necessary to ensure completeness in understanding the problem space, exploring all feasible solutions, and engineering a trustworthy secure system.

3.8 SYSTEM SECURITY VIEWPOINTS

Three predominant viewpoints of system security include *system function*, *security function*, and *life cycle assets*. These viewpoints shape the considerations that are used as trustworthy secure design considerations for any system type, intended use, and consequence of system failure.

Every system is delivered to satisfy stakeholder capability needs. These needs constitute the *system function* – the system's purpose or role as fulfilled by the totality of the capability it delivers combined with its intended use. The system function is the predominant viewpoint and establishes the context for the security function and the associated system life cycle assets.

The stakeholder capability needs include the protection capability needs. The protection needs parallel the concept of stakeholder capability needs and constitute the system's security function — the totality of the system's purpose or role to securely satisfy stakeholder capability needs. The security function enforces security-driven constraints as part of the overall system design. The constraints have the purpose to avoid, reduce, and tolerate susceptibilities, defects, weaknesses, and flaws in the system that may constitute a vulnerability that can be exploited or triggered. These vulnerabilities can reside within the system's structure or behaviors and can have the effect to counter, defeat, or minimize the ability of the system to effectively satisfy its design intent to deliver the required capability. Thus, the constraints also enable the synthesis of the security function within the system function in a non-conflicting manner.

The security function of the system has both passive and active aspects:

• Passive aspects of the security function do not exhibit behavior (i.e., are non-functional in nature). They include the system architecture and design elements. The passive aspects are

⁴⁰ Criticality and priority based on asset valuation is typically used in decisions on protection needs. An asset with higher criticality and priority would take precedence in providing protection should there be constraints that require choosing between the overall protection needs.

part of the system structure and are therefore embodied in the architecture of the system. For example, the functional architecture may segment system functions (including security functions) into different subsystems, reducing the possibility of interference among functions as well as limiting the propagation of erroneous behavior. Passive aspects inherently reduce the susceptibility of the system to exposure, hazard, and vulnerability, thereby limiting if not eliminating the potential for loss scenarios. The employment of passive aspects generally enables greater confidence in the protection capability of the system.

- Active aspects of the security function exhibit behavior (i.e., are functional in nature). They
 include engineered features and devices, referred to as controls, countermeasures, features,
 inhibits, mechanisms, overrides, safeguards, or services. The active aspects are employed or
 allocated within the system architecture, have a specific design, and have capabilities and
 limitations that affect their suitability and effectiveness relative to their intended use.
- Passive and active aspects of security function factor into trades, as discussed in Section <u>D.4.4</u>.

 Active aspects may also require additional hardware or loads on existing hardware, increasing demands for size, weight, and power (SWaP) and making active aspects a challenge for SWaP-restricted systems (e.g., satellites).
- 1046 Life cycle assets are assets associated with the system but are not engineered into or delivered with the system. Their association with the system means that they can be the direct cause of loss or a conduit/means through which a loss can occur. Life cycle assets have several types:
- Systems that interact with the system of interest, including conceptual systems (Section 2.1.1)
- 1050 Intellectual property in various forms, including proprietary algorithms, technologies, and technology solutions
- Data and information associated with the system
- Developmental, manufacturing, fabrication, and production capabilities, systems, and environment systems and capabilities used to utilize, operate, and sustain the system⁴¹

3.9 DEMONSTRATING SYSTEM SECURITY

- Demonstrating that a system is *adequately secure* (Section 3.2) has the objective of providing stakeholders with confidence that their objectives, needs, concerns, and associated constraints have been addressed. Such demonstration must consider the system as an emergent 42 whole that consists of:
- The required capability it delivers
- The protection capability

CHAPTER THREE PAGE 29

1037

1038

1039

1040

1041

1055

1056

1057

1058

1059

1060

⁴¹ Examples include software and hardware development tools and suites; modeling and simulation environments and tools; maintenance and diagnostics devices, components, and suites; simulators and test-case scenario generators; and training systems. While these assets are not necessarily within the scope of engineering the system of interest, behaviors and outcomes of these systems have security implications that must be addressed in the secure design of the system of interest. The behaviors and outcomes to consider include how they might directly or indirectly enable, interface, interact, and interoperate with the system of interest.

⁴² An *emergent property* is a property exhibited by entities meaningful only when attributed to the whole [ISO 21840], not any individual constituent element. Emergent properties of systems include its capability, safety, security, reliability, resilience, agility, survivability, maintainability, and availability. <u>Appendix D</u> discusses emergence in more detail.

• The limits of certainty⁴³

In particular, the limits of certainty apply to requirements and accepting the potential errors, inconsistencies, or gaps in the completeness and coverage of those requirements. Therefore, the requirements and associated verification and validation methods, while a necessary aspect of demonstrating adequate security, are not sufficient to deem a system as adequately secure. The level of confidence provided must be commensurate with the asset loss consequences addressed. The evidence basis for demonstrating confidence must be recorded, traced, maintained, and evolved as variances that are relevant to demonstrating adequate security occur throughout the system life cycle. Additionally, the evidence basis must be meaningful to reasoning by subject-matter experts across the subjective, competing, and often contradicting needs and beliefs of stakeholders.

Demonstrating this justified confidence, or *assurance*, is achieved by an evidentiary basis provided by systems analyses and other evidence-producing activities. ⁴⁴ The evidentiary basis is used within an approach for structured reasoning, as demonstrated in assurance cases (<u>Section 4.3</u>). The reasoning considers the system needs and capabilities, contributing system quantitative and qualitative factors, and how these capabilities and factors compose in the context of system security to produce an evidentiary base upon which further analyses are conducted. In turn, these analyses support substantiated and reasoned conclusions that serve as the basis for consensus among stakeholders that the system is adequately secure (<u>Appendix F</u>).

ENGINEERING THE RIGHT SOLUTIONS FOR THE RIGHT REASONS

NASCAR is an organization that governs competition among race teams that engineer, operate, and sustain high-performance racecars designed to be extremely fast, able to operate in hostile racing environments, and able to protect the teams' most critical asset – the driver. These racecars are very different from the typical family car that carries your kids to school or makes the trip to the grocery store. Bigger, more powerful engines, larger tires, and additional safety features such as the head and neck safety (HANS) device are just a few items that result from the automobile engineering effort. In this example, the NASCAR team owner (key stakeholder) wants to win races while also providing the safest possible vehicle for the driver in accordance with the rules, expectations, and constraints established by NASCAR.

Based on those stakeholder objectives, NASCAR rules, the specific conditions anticipated on the racetrack, and the strategy for how the racing team decides to compete, the requirements that include performance and safety considerations are defined as part of the systems engineering process and subsequently, appropriate investments are made to produce a racecar that meets those requirements. While the typical race car is more expensive than a family car, the additional expense is justified by the stakeholder mission and business objectives, strategy for competing, and willingness to preserve (i.e., engineer against loss) their most critical asset – the driver.

⁴³ An individual function or mechanism can be verified and validated for correctness and its quality and performance attributes. Those results help inform the determination of system security but are insufficient alone.

⁴⁴ While the evidence obtained through demonstrating compliance to a set of expectations or criteria may support judgments of adequate security, such evidence alone does not support a claim of adequate security.

1083

1084

1085

1086

1087

1088

1089

1090

1091

1094

1095

1096

1106

1107

1108

1109

1110

1111

1112

1113

1114

1115

1116

1117

1118

3.10 SYSTEMS SECURITY ENGINEERING

Systems security engineering is a transdisciplinary and integrative approach to enabling the successful realization, use, and retirement of engineered trustworthy secure systems. Systems security engineering employs systems, security, and other principles and concepts, as well as scientific, technological, and management methods. Systems security engineering ensures that these principles, concepts, methods, and practices are applied during the entire system life cycle to achieve stakeholder objectives for assured trustworthiness and asset protection despite adversity. It also helps to reduce system defects that can lead to vulnerability and, as a result, reduces the effect adversity can have on the system.

1092 As part of a transdisciplinary systems engineering effort to deliver a trustworthy secure system, systems security engineering:

- Works with stakeholders to ensure security objectives, protection needs/concerns, assurance needs, security requirements (including associated measures of effectiveness (MOEs) and measures of performance (MOPs)), and associated validation methods are defined
- Defines system security requirements⁴⁵ and associated verification methods
- 1098 Develops security views and viewpoints of the system architecture and design
- Identifies and assesses susceptibilities and vulnerabilities to life cycle hazards and adversities
- Designs proactive and reactive features and functions included within a balanced strategy to control asset loss and associated loss consequences
- Provides security considerations to inform systems engineering efforts with the objective to reduce errors, flaws, and weaknesses that may constitute a security vulnerability
- Performs system security analyses and interprets the results of other system analyses in support of decision-making for engineering trades and risk management
 - Identifies, quantifies, and evaluates the costs and benefits of security features and functions and considerations to inform assessments of alternative solutions, engineering trade-offs, and risk treatment⁴⁶ decisions
 - Demonstrates through evidence-based reasoning that security and trustworthiness claims for the system have been satisfied to the desired level of assurance
 - Leverages multiple security and other specialties to address all feasible solutions

Systems security engineering is a systems engineering subdiscipline that overlaps with other subdisciplines and leverages multiple *specialties* to accomplish systems security engineering activities and tasks. These specialties include computer security; communications security; transmission security; electronic emissions security; anti-tamper protection; physical security; information, software, hardware, and supply chain assurance; and technology specialties such as biometrics and cryptography. Figure 9 illustrates the relationship among systems engineering, systems security engineering, and contributing security and other specialty engineering areas.

⁴⁵ It is important to understand the context in which the term *system security requirement* is being used in this publication. For example, due to the complexity of system security, there are several types and purposes of system security requirements. See <u>Section 3.8</u> and <u>Appendix C</u>.

⁴⁶ The term *risk treatment* is used in [ISO 15288] and defined in [ISO 73].

1120 1121

1122

1123

1124

1125

1126

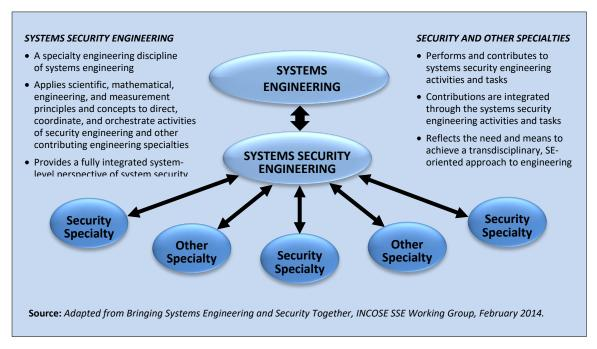


FIGURE 9: SYSTEMS ENGINEERING AND OTHER SPECIALITY ENGINEERING DISCIPLINES

Systems security engineering also leverages contributions from other enabling engineering disciplines and specialties to analyze and manage complexity, interconnectedness, dynamicity, and susceptibility associated with hardware, software, and firmware-based technologies. ⁴⁷ This includes the development, manufacturing, handling, and distribution of technologies throughout the system life cycle. ⁴⁸

⁴⁷ Enabling engineering disciplines and specialties include reliability, availability, maintainability (RAM) engineering, software engineering, resilience engineering, and human factors engineering (ergonomics).

⁴⁸ This includes assessing potential supply chain assurance deficiencies when third parties and reuse are considered in planning the system and its realization.

CHAPTER FOUR

1127

1128

1130

1131

1132

1133

1134

1135

1136

1137

1138

1139

1140

1141

1142

1143

1144

1145

1146

1147

1148

1149

1150

1151

1152

1153

1154

1155

1156

1157

1158

1159

1160

1161

1162

1163

1164

SYSTEM SECURITY ENGINEERING FRAMEWORK

1129 CONCEPTUAL VIEW OF KEY CONTEXTS OF ACTIVITIES AND TASKS

The systems security engineering framework [McEvilley15] provides a conceptual view of the key contexts within which systems security engineering activities are conducted. It defines, bounds, and focuses activities and tasks toward achieving stakeholder security objectives and presents a coherent, well-formed, evidence-based case to support judgements about achievement of the objectives. ⁴⁹ The framework is independent of system type and engineering or acquisition process model and is not to be interpreted as a sequence of flows or steps but rather as a set of interacting contexts, each with its own checks and balances. The systems security engineering framework emphasizes an integrated, holistic security perspective across all system life cycle stages and is applied to satisfy the milestone objectives of each life cycle stage.

The framework defines three contexts for conducting activities and tasks: (1) the problem context, (2) the solution context, (3) and the trustworthiness context. Establishing the three contexts helps to ensure that the engineering is driven by a sufficiently complete understanding of the problem. This understanding is described in a set of stakeholder security objectives that reflect protection needs and security concerns instead of by security solutions brought forth without considering the entire problem space and its associated constraints. Moreover, there is explicit focus and a set of activities to demonstrate the worthiness of the solution in providing adequate security across competing and often conflicting constraints. While the framework appears to follow a sequential execution across the three contexts, it is actually implemented in an iterative manner within the system life cycle stages and guided and informed by system analyses (Section H.6). Decision gates control the transitions between life cycle stages. Iteration facilitates refining the problem statement, proposed solutions, and trustworthiness objectives.

The three framework contexts share a common foundational base of system security analyses, including system analyses with security interpretations of the analyses results. System security analyses produce data to support engineering and stakeholder decision-making. Such analyses are differentiated for application within the problem, solution, and trustworthiness contexts and employ a variety of concepts, principles, techniques, means, methods, processes, practices, and tools. System security analyses:

- Provide relevant data and technical interpretations of system issues from the system security perspective
- Are differentiated in their application to align with the scope and objectives of where they are applied within the systems security engineering framework
- Are performed with a level of fidelity, rigor, and formality to produce data with a level of confidence that matches the assurance required by the stakeholders and engineering team (Appendix F)

⁴⁹ Adapted from [NASA11].

validation.

Figure 10 illustrates the systems security engineering framework and its key components.

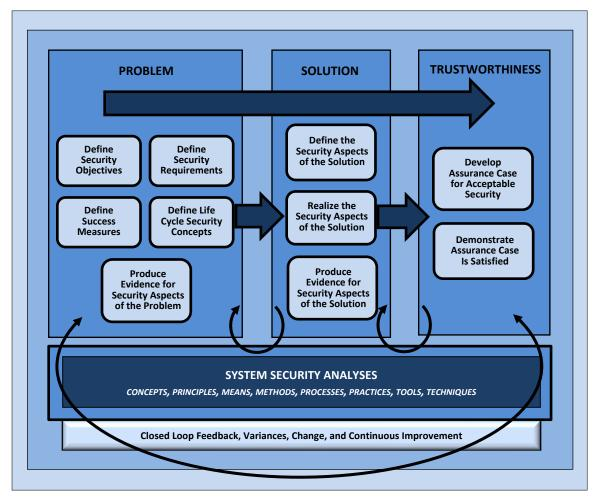


FIGURE 10: SYSTEMS SECURITY ENGINEERING FRAMEWORK

System security analyses address important topic areas related to systems security engineering. These areas include architecture, assurance, behavior, cost, criticality, design, effectiveness, emergence, exposure, fit-for-purpose, life cycle concepts, penetration resistance, performance (including security performance), protection needs, security objectives, privacy, requirements, resilience, risk, strength of function, threats, trades, uncertainty, vulnerability, verification, and

The systems security engineering framework includes a *closed loop feedback* for interactions among and between the three framework contexts and the requisite system security analyses to continuously identify and address variances as the variances are introduced into the engineering effort. The feedback loop also helps to achieve continuous process improvement for the system, including viewing the outputs of one life cycle phase (i.e., the "solution" to the phase) as the inputs to the next phase (i.e., the "problem" for the next phase).

4.1 THE PROBLEM CONTEXT

The problem context defines the basis for an acceptably and adequately secure system. It focuses on stakeholders' concerns about unacceptable losses given their mission, operational capability, and performance needs and concerns, as well as all associated cost, schedule, performance, and risk-driven constraints. The problem context enables the engineering team to focus on acquiring as complete an understanding of the stakeholder problem as practical, to explore all feasible solution class options, and to select the solution class option or options to be pursued. The problem context includes:

- Determining life cycle security concepts⁵⁰
- 1190 Defining security objectives

- Defining security requirements
- Determining measures of success

The security objectives are foundational, establishing and scoping what it means to be *adequately secure* in terms of protection against asset loss and the consequences of such loss. The security objectives have associated measures of success. These measures constitute specific and measurable criteria relative to operational performance measures and stakeholder concerns. Measures of success include both strength of protection and level of assurance in the protection capability that has been engineered. These measures influence developing security requirements and assurance claims.

Life cycle security concepts are the processes, methods, and procedures associated with the system throughout its life cycle and provide distinct contexts for interpretation of system security. These concepts also serve to scope and bound attention in addressing protection needs and for broader security-informing considerations and constraints. Protection needs are determined based on the security objectives, life cycle concepts, and stakeholder concerns. The protection needs are subsequently transformed into stakeholder security requirements and associated constraints, and the measures needed to validate that all requirements have been met. A well-defined and stakeholder-validated problem definition and context provides the foundation for all systems engineering and systems security engineering and supporting activities.

The problem context may be interpreted within a life cycle phase as being informed by solutions from earlier life cycle stages, thereby providing a more accurate statement of the problem and its associated constraints. For example, the stakeholder requirements may be the "solution" of an early life cycle phase which then constrains activities completed in later life cycle stages.

⁵⁰ The term *life cycle security concept* refers to the processes and activities associated with the system throughout the life cycle (from concept development through retirement) with specific security considerations. It is an extension of the *concept of operation* and includes the processes and activities related to development, prototyping, assessment of alternative solutions, training, logistics, maintenance, sustainment, evolution, modernization, refurbishment and disposal. Each life cycle concept has one or more security considerations and constraints that must be fully integrated into the life cycle to ensure that the system security objectives can be met. Life cycle security concepts include those applied during acquisition and program management. Life cycle security concepts can affect such things as Requests for Information, Requests for Proposal, Statements of Work, source selections, development and test environments, operating environments, supply chains, supporting infrastructures, distribution, logistics, maintenance, training, clearances, and background checks.

1213 **4.2 THE SOLUTION CONTEXT**

- 1214 The *solution context* establishes the security aspects and constraints for the architecture and
- design of the system that: (1) satisfies the requirements and objectives of the problem context,
- 1216 (2) realizes the design for the system, and (3) produces sufficient evidence to demonstrate that
- the requirements and objectives of the problem context have been satisfied.⁵¹ The solution
- 1218 context is based on a balanced proactive and reactive system security protection strategy⁵² that
- exercises control over events, conditions, asset loss, and the consequence of loss to the degree
- 1220 possible, practicable, and acceptable to stakeholders. The solution context includes:
- Defining the security aspects of the solution
- Realizing the security aspects of the solution
- Producing evidence for the security aspects of the solution
- The security aspects of the solution include the development of a system protection strategy;
- allocated and derived security requirements; security architecture views and viewpoints; security
- design; security aspects, capabilities, and limitations in the system life cycle procedures; and
- security performance verification measures. The security aspects of the solution are realized
- during the implementation of the system design in accordance with the system architecture and
- in satisfaction of the security requirements. The evidence associated with the security aspects of
- 1230 the solution is obtained with a fidelity and rigor influenced by the level of assurance 53 targeted by
- 1231 the security objectives. Assurance evidence is obtained from standard systems engineering
- verification methods (e.g., analysis, demonstration, inspection, testing, and evaluation) and
- 1233 complementary validation methods applied against the stakeholder requirements. Application of
- the solution context may be interpreted to provide a part of the solution, constraining the next
- iteration of the problem context.

1236

4.3 THE TRUSTWORTHINESS CONTEXT

- 1237 The *trustworthiness context* is a decision-making context that provides an evidence-based
- demonstration through reasoning that the system of interest is deemed trustworthy (or not)
- based on a set of claims derived from security objectives. This context consists of:
- Developing and maintaining the assurance case
- Demonstrating that the assurance case is satisfied
- 1242 The trustworthiness context is grounded in the concept of an assurance case. An assurance case
- 1243 is a well-defined and structured set of arguments and a body of evidence showing that a system
- satisfies specific claims. 54 Assurance cases provide reasoned, auditable artifacts that support the

⁵¹ Security constraints are transformed and incorporated into system design requirements with metadata-tagging to identify security relevance.

⁵² The system security protection strategy is consistent with the overall *concept of secure function*. The concept of secure function, defined during the problem context, constitutes a strategy for a proactive and reactive protection capability throughout the system life cycle (Section D.2). The strategy has the objective to provide freedom from specific concerns associated with asset loss and loss consequences.

⁵³ Assurance is the measure of confidence associated with a given requirement. As the level of assurance increases, so does the scope, depth, and rigor associated with the methods and analyses conducted (Appendix F).

⁵⁴ Software Engineering Institute, Carnegie Mellon University.

contention that a top-level claim or set of claims is satisfied, including systematic argumentation and underlying evidence and explicit assumptions that support the claims [ISO 15026-2]. The claims may build from subclaims. For a given life cycle stage, an outcome may sufficiently satisfy a subclaim or set of subclaims, such as a subclaim that stakeholder requirements are sufficiently comprehensive to support an overall claim that the realized system is adequately secure.

Assurance cases are used to demonstrate that a system exhibits some complex emergent property, such as safety, security, resilience, reliability, or survivability. An effective security assurance case contains foundational security claims derived from security objectives, credible and relevant evidence that substantiates the claims, and valid arguments that relate the various evidence to the supported security claims. The result provides a compelling statement that adequate security has been achieved and driven by stakeholder needs and expectations.

Assurance cases typically include supporting information, such as assumptions, constraints, and inferences that affect the reasoning process. As part of assurance case development, subject-matter expert analyses determine all security claims are substantiated by the evidence and the arguments relating the evidence to the claims. Assurance cases must be maintained in response to variances throughout the engineering effort.

An assurance case's specific form and the level of rigor and formality in acquiring the evidence required is a trade space consideration. It involves the target (desired) level of assurance, the nature of the consequences for which assurance is sought, and the size and complexity of the dimensions that factor into determining trustworthiness. The assurance case is an *engineering construct* and must be managed accordingly to ensure that the expended effort is justified by the need for the evidence in determining trustworthiness. The assurance claims are the key trustworthiness factor and are developed from the security objectives and associated measures of success independent of the system realization and its supporting evidence. Trustworthiness and assurance are discussed further in Appendix F.

SYSTEMS SECURITY ENGINEERING FRAMEWORK – WHY IT MATTERS

Establishing the problem, solution, and trustworthiness contexts as key components of a systems security engineering framework helps ensure that the **security** of a system is based on achieving a sufficiently complete understanding of the problem as defined by a set of stakeholder security objectives, security concerns, protection needs, and security requirements. This understanding is essential to develop effective security solutions — that is, a system that is sufficiently trustworthy and adequately secure to protect stakeholder's assets in terms of loss and the associated consequences.

REFERENCES

1272 1273

KEY REFERENCES RELATED TO SYSTEMS SECURITY ENGINEERING

LAWS AND EXECUTIVE ORDERS	
[EGOV]	E-Government Act [incl. FISMA] (P.L. 107-347), December 2002. https://www.govinfo.gov/app/details/PLAW-107publ347
[EO 14028]	Executive Order 14028 (2021), <i>Improving the Nation's Cybersecurity</i> . (The White House, Washington, DC), May 12, 2021. https://www.federalregister.gov/d/2021-10460
[FISMA]	Federal Information Security Modernization Act (P.L. 113-283), December 2014. https://www.govinfo.gov/app/details/PLAW-113publ283
[FOIA96]	Freedom of Information Act (FOIA), 5 U.S.C. § 552, As Amended by Public Law No. 104-231, 110 Stat. 3048, Electronic Freedom of Information Act Amendments of 1996. https://www.govinfo.gov/app/details/PLAW-104publ231
	POLICIES, DIRECTIVES, AND INSTRUCTIONS
[CNSSI 4009]	Committee on National Security Systems Instruction (CNSSI) No. 4009, Committee on National Security Systems (CNSS) Glossary, April 2015. https://www.cnss.gov/CNSS/issuances/Instructions.cfm
[DODD 8140.01]	Department of Defense (DoD) Directive 8140.01, Cyberspace Workforce Management, October 2020. https://www.esd.whs.mil/Portals/54/Documents/DD/issuances/dodd/814001p. PDF?ver=si7QmZONMCW2tStUt4ws3Q%3D%3D
[OMB A-130]	Office of Management and Budget (2016) Managing Information as a Strategic Resource. (The White House, Washington, DC), OMB Circular A-130, July 2016. https://www.whitehouse.gov/wp-content/uploads/legacy_drupal_files/omb/circulars/A130/a130revised.pdf
[OMB M-19-03]	Office of Management and Budget (2018) Strengthening the Cybersecurity of Federal Agencies by enhancing the High Value Asset Program. (The White House, Washington, DC), OMB Memorandum M-19-03, December 2018. https://www.whitehouse.gov/wp-content/uploads/2018/12/M-19-03.pdf
STANDARDS AND GUIDELINES	
[ANSI G-043B]	American National Standards Institute (ANSI)/American Institute of Aeronautics and Astronautics (AIAA) G-043B-2018, Guide to The Preparation of Operational Concept Documents, April/May 2018. https://webstore.ansi.org/Standards/AIAA/ANSIAIAA043B2018

[EIA 649C]	Electronic Industries Alliance (EIA) 649C, Configuration Management Standard, February 2019. https://www.sae.org/standards/content/eia649c
[GSNCS18]	Goal Structuring Notation Community Standard, Version 2, The Assurance Case Working Group, January 2018. https://scsc.uk/r141B:1?t=1
[IEEE 610.12]	Institute of Electrical and Electronics Engineers (IEEE) Std. 610.12-1990, IEEE Standard Glossary of Software Engineering Terminology, December 1990.
[IEEE 730-2014]	https://standards.ieee.org/standard/610 12-1990.html Institute of Electrical and Electronics Engineers (IEEE) Std. 730-2014, IEEE
[ILLE 730-2014]	Standard for Software Quality Assurance Processes, June 2014. https://standards.ieee.org/ieee/730/5284
[IEEE 828]	Institute of Electrical and Electronics Engineers (IEEE) Std. 828-2012, IEEE Standard for Configuration Management in Systems and Software Engineering, IEEE Computer Society, March 2012. https://standards.ieee.org/standard/828-2012.html
[IEEE 1012]	Institute of Electrical and Electronics Engineers (IEEE) Std. P1012, IEEE Standard for System, Software, and Hardware Verification and Validation, IEEE Computer Society, May 2018. https://standards.ieee.org/ieee/1012/7324
[IEEE 15288-1]	Institute of Electrical and Electronics Engineers (IEEE) Std 15288.1TM-2014, Standard for Application of Systems Engineering on Defense Programs, IEEE Computer Society, December 2014. https://ieeexplore.ieee.org/stamp/stamp.jsp?arnumber=7105318
[ISO 73]	International Organization for Standardization (ISO) Guide 73:2009, Risk management – Vocabulary, November 2009. https://www.iso.org/standard/44651.html
[ISO 7498-2]	International Organization for Standardization (ISO) ISO 7498-2:1989, Information processing systems — Open Systems Interconnection — Basic Reference Model — Part 2: Security Architecture, February 1989. https://www.iso.org/standard/14256.html
[ISO 9000]	International Organization for Standardization (ISO) 9000:2015, Quality management systems – Fundamentals and vocabulary, September 2015. https://www.iso.org/standard/45481.html
[ISO 9001]	International Organization for Standardization (ISO) 9001:2015, Quality management systems – Requirements, September 2015. https://www.iso.org/standard/62085.html
[ISO 9241]	International Organization for Standardization (ISO) 9241-210:2010, Ergonomics of human-system interaction — Part 210: Human-centered design for interactive systems, March 2010. https://www.iso.org/standard/52075.html

[ISO 10004]	International Organization for Standardization (ISO) 10004:2018, Quality management – Customer satisfaction – Guidelines for monitoring and managing, August 2018. https://www.iso.org/standard/71582.html
[ISO 10007]	International Organization for Standardization (ISO) 10007:2017, Quality management systems – Guidelines for configuration management, March 2017. https://www.iso.org/standard/70400.html
[ISO 10746]	International Organization for Standardization/International Electrotechnical Commission (ISO/IEC) 10746-2:2009, Information technology — Open distributed processing — Reference model: Foundations — Part 2, December 2009. https://www.iso.org/standard/55723.html
[ISO 12207]	International Organization for Standardization/International Electrotechnical Commission/Institute of Electrical and Electronics Engineers (ISO/IEC/IEEE) 12207:2017, Systems and software engineering – Software life cycle processes, November 2017. https://www.iso.org/standard/63712.html
[ISO 13008]	International Organization for Standardization (ISO) 13008:2012, Information and documentation — Digital records conversion and migration process, June 2012. https://www.iso.org/standard/52326.html
[ISO 14258]	International Organization for Standardization (ISO) 14258:1998, Industrial automation systems — Concepts and rules for enterprise models, September 1998. https://www.iso.org/standard/24020.html
[ISO 14764]	International Organization for Standardization/International Electrotechnical Commission (ISO/IEC) 14764:2006, Software Engineering — Software Life Cycle Processes — Maintenance, September 2006. https://www.iso.org/standard/39064.html
[ISO 15026-1]	International Organization for Standardization/International Electrotechnical Commission/Institute of Electrical and Electronics Engineers (ISO/IEC/IEEE) 15026-1:2019, Systems and software engineering — Systems and software assurance — Part 1: Concepts and vocabulary, March 2019. https://www.iso.org/standard/73567.html
[ISO 15026-2]	International Organization for Standardization/International Electrotechnical Commission (ISO/IEC) 15026-2:2011, Systems and software engineering Systems and software assurance Part 2: Assurance case, February 2011. https://www.iso.org/standard/80625.html

[ISO 15026-3]	International Organization for Standardization/International Electrotechnical Commission (ISO/IEC) 15026-3:2015, Systems and software engineering Systems and software assurance Part 3: System integrity levels, November 2015. https://www.iso.org/standard/64842.html
[ISO 15026-4]	International Organization for Standardization/International Electrotechnical Commission (ISO/IEC) 15026-4:2012, Systems and software engineering Systems and software assurance Part 4: Assurance in the life cycle, October 2012. https://www.iso.org/standard/59927.html
[ISO 15288]	International Organization for Standardization/International Electrotechnical Commission/Institute of Electrical and Electronics Engineers (ISO/IEC/IEEE) 15288:2015, Systems and software engineering —Systems life cycle processes, May 2015. https://www.iso.org/standard/63711.h1ml
[ISO 15289]	International Organization for Standardization/International Electrotechnical Commission/Institute of Electrical and Electronics Engineers (ISO/IEC/IEEE) 15289:2019, Systems and software engineering — Content of life-cycle information items (documentation), July 2019. https://www.iso.org/standard/74909.html
[ISO 15408-1]	International Organization for Standardization/International Electrotechnical Commission (ISO/IEC) 15408-1:2009, Information technology — Security techniques — Evaluation criteria for IT security — Part 1: Introduction and general model. https://www.iso.org/standard/72891.html
[ISO 15408-2]	International Organization for Standardization/International Electrotechnical Commission (ISO/IEC) 15408-2:2008, Information technology — Security techniques — Evaluation criteria for IT security — Part 2: Security functional requirements. https://www.iso.org/standard/72892.html
[ISO 15408-3]	International Organization for Standardization/International Electrotechnical Commission (ISO/IEC) 15408-3:2008, Information technology — Security techniques — Evaluation criteria for IT security — Part 3: Security assurance requirements. https://www.iso.org/standard/46413.html
[ISO 15939]	International Organization for Standardization/International Electrotechnical Commission/Institute of Electrical and Electronics Engineers (ISO/IEC/IEEE) 15939:2017, Systems and software engineering — Measurement process, May 2017. https://www.iso.org/standard/71197.html
[ISO 16085]	International Organization for Standardization/International Electrotechnical Commission (ISO/IEC) 16085:2021, Systems and software engineering — Life cycle processes — Risk management, January 2021. https://www.iso.org/standard/74371.html

[ISO 16290]	International Organization for Standardization (ISO) 16290:2013, Space systems — Definition of the Technology Readiness Levels (TRLs) and their criteria of assessment, November 2013. https://www.iso.org/standard/56064.html
[ISO 16350]	International Organization for Standardization/International Electrotechnical Commission (ISO/IEC) 16350:2015, Information technology — Systems and software engineering — Application management, August 2015. https://www.iso.org/standard/57922.html
[ISO 17757]	International Organization for Standardization (ISO) 17757:2019, Earthmoving machinery and mining — Autonomous and semi-autonomous machine system safety, July 2019. https://www.iso.org/standard/76126.html
[ISO 18152]	International Organization for Standardization/Technical Specification (ISO/TS) 18152:2010, Ergonomics of human-system interaction — Specification for the process assessment of human-system issues, June 2010. https://www.iso.org/standard/56174.html
[ISO 18307]	International Organization for Standardization/Technical Report (ISO/TR) 18307:2001, Health informatics — Interoperability and compatibility in messaging and communication standards — Key characteristics, December 2001. https://www.iso.org/standard/33396.html
[ISO 19014]	International Organization for Standardization (ISO) 19014:2020, Earthmoving machinery — Functional safety — Part 4: Design and evaluation of software and data transmission for safety-related parts of the control system, July 2020. https://www.iso.org/standard/70718.html
[ISO 19989]	International Organization for Standardization/International Electrotechnical Commission (ISO/IEC) 19989-3:2020(en) Information security — Criteria and methodology for security evaluation of biometric systems — Part 3, Presentation attack detection, 2020. https://www.iso.org/obp/ui/fr/#iso:std:iso-iec:19989:-3:ed-1:v1:en
[ISO 21434]	International Organization for Standardization/Society of Automotive Engineers (ISO/SAE) 21434:2021, Road vehicles — Cybersecurity engineering, August 2021. https://www.iso.org/standard/70918.html
[ISO 21827]	International Organization for Standardization/International Electrotechnical Commission (ISO/IEC) 21827:2008, Information technology — Security techniques — Systems Security Engineering — Capability Maturity Model® (SSE-CMM®), October 2008. https://www.iso.org/standard/44716.html

[ISO 21839] International Organization for Standardization/International Electrotechnical Commission/Institute of Electrical and Electronics Engineers (ISO/IEC/IEEE) 21839:2019, Systems and software engineering — System of systems (SoS) considerations in life cycle stages of a system, July 2019. https://www.iso.org/standard/71955.html [ISO 21840] International Organization for Standardization/International Electrotechnical Commission/Institute of Electrical and Electronics Engineers (ISO/IEC/IEEE) 21840:2019, Systems and software engineering — Guidelines for the utilization of ISO/IEC/IEEE 15288 in the context of system of systems (SoS), December 2019. https://www.iso.org/standard/71956.html [ISO 21841] International Organization for Standardization/International Electrotechnical Commission/Institute of Electrical and Electronics Engineers (ISO/IEC/IEEE) 21841:2019, Systems and software engineering — Taxonomy of systems of systems, July 2019. https://www.iso.org/standard/71957.html [ISO 24748-1] International Organization for Standardization/International Electrotechnical Commission/Institute of Electrical and Electronics Engineers (ISO/IEC/IEEE) 24748-1:2018, Systems and software engineering — Life cycle management — Part 1: Guidelines for life cycle management, November 2018. https://www.iso.org/standard/72896.html [ISO 24748-2] International Organization for Standardization/International Electrotechnical Commission/Institute of Electrical and Electronics Engineers (ISO/IEC/IEEE) 24748-2:2018, Systems and software engineering — Life cycle management — Part 2: Guidelines for the application of ISO/IEC/IEEE 15288 (System life cycle processes), December 2018. https://www.iso.org/standard/70816.html [ISO 24748-6] International Organization for Standardization/International Electrotechnical Commission/Institute of Electrical and Electronics Engineers (ISO/IEC/IEEE) DIS 24748-6 — Systems and Software Engineering -- Life Cycle Management — Part 6: Systems and Software Integration, September 2021. https://www.iso.org/standard/81563.html [ISO 24765] International Organization for Standardization/International Electrotechnical Commission/Institute of Electrical and Electronics

REFERENCES PAGE 43

— Vocabulary, September 2017. https://www.iso.org/standard/71952.html

Engineers (ISO/IEC/IEEE) 24765:2017, Systems and software engineering

[ISO 24774] International Organization for Standardization/International Electrotechnical Commission/Institute of Electrical and Electronics Engineers (ISO/IEC/IEEE) 24774:2021, Systems and software engineering Life cycle management — Specification for process description, May 2021. https://www.iso.org/standard/78981.html [ISO 25010] International Organization for Standardization/International Electrotechnical Commission (ISO/IEC) 25010:2011, Systems and software engineering — Systems and software Quality Requirements and Evaluation (SQuaRE) — System and software quality models, March 2011. https://www.iso.org/standard/35733.html [ISO 25030] International Organization for Standardization/International Electrotechnical Commission (ISO/IEC) 25030:2019, Software Engineering Software product Quality Requirements and Evaluation (SQuaRE) Quality Requirements, August 2019. https://www.iso.org/standard/72116.html [ISO 25060] International Organization for Standardization/International Electrotechnical Commission (ISO/IEC) TR 25060:2010, Systems and software engineering — Systems and software product Quality Requirements and Evaluation (SQuaRE) — Common Industry Format (CIF) for usability: General framework for usability-related information, July 2010. https://www.iso.org/standard/35786.html [ISO 25063] International Organization for Standardization/International Electrotechnical Commission (ISO/IEC) 25063:2014, Systems and software engineering — Systems and software product Quality Requirements and Evaluation (SQuaRE) — Common Industry Format (CIF) for usability: Context of use description, March 2014. https://www.iso.org/standard/35789.html [ISO 26531] International Organization for Standardization/International Electrotechnical Commission/Institute of Electrical and Electronics Engineers (ISO/IEC/IEEE) 26531:2015, Systems and software engineering — Content management for product life-cycle, user and service management documentation, May 2015. https://www.iso.org/standard/43090.html [ISO 27001] International Organization for Standardization/International Electrotechnical Commission (ISO/IEC) 27001:2013, Information technology — Security techniques — Information security management systems -- Requirements, September 2013. https://www.iso.org/standard/54534.html

[ISO 27002]	International Organization for Standardization/International Electrotechnical Commission (ISO/IEC) 27002:2013, Information technology — Security techniques — Code of practice for information security controls, September 2013. https://www.iso.org/standard/54533.html
[ISO 27026]	International Organization for Standardization (ISO) 27026:2011, Space systems — Programme management — Breakdown of project management structures, April 2011. https://www.iso.org/standard/43961.html
[ISO 27034-1]	International Organization for Standardization/International Electrotechnical Commission (ISO/IEC) 27034-1:2011, Information technology — Security techniques — Application security — Part 1: Overview and concepts, November 2011. https://www.iso.org/standard/44378.html
[ISO 27036-1]	International Organization for Standardization/International Electrotechnical Commission (ISO/IEC) 27036-1:2014, Information technology — Security techniques — Information security for supplier relationships — Part 1: Overview and concepts, April 2014. https://www.iso.org/standard/59648.html
[ISO 27036-2]	International Organization for Standardization/International Electrotechnical Commission (ISO/IEC) 27036-2:2014, Information technology — Security techniques — Information security for supplier relationships — Part 2: Requirements, August 2014. https://www.iso.org/standard/82060.html
[ISO 27036-3]	International Organization for Standardization/International Electrotechnical Commission (ISO/IEC) 27036-3:2013, Information technology — Security techniques — Information security for supplier relationships — Part 3: Guidelines for information and communication technology supply chain security, November 2013. https://www.iso.org/standard/59688.html
[ISO 29110-1]	International Organization for Standardization/International Electrotechnical Commission (ISO/IEC) TR 29110-1:2016, Systems and software engineering — Lifecycle profiles for Very Small Entities (VSEs) — Part 1: Overview, June 2016. https://www.iso.org/standard/62711.html
[ISO 29119-1]	International Organization for Standardization/International Electrotechnical Commission (ISO/IEC) 29119-1:2013, Software Testing: Concepts and Definitions, September 2013. https://www.iso.org/standard/45142.html
[ISO 29119-2]	International Organization for Standardization/International Electrotechnical Commission (ISO/IEC) 29119-2:2013, Software Testing: Test Processes, September 2013. https://www.iso.org/standard/56736.html

[ISO 29119-3]	International Organization for Standardization/International Electrotechnical Commission (ISO/IEC) 29119-3:2013, Software Testing: Test Documentation, September 2013. https://www.iso.org/standard/56737.html
[ISO 29119-4]	International Organization for Standardization/International Electrotechnical Commission (ISO/IEC) 29119-4:2014, Software Testing: Test Techniques, December 2015. https://www.iso.org/standard/60245.html
[ISO 29148]	International Organization for Standardization /International Electrotechnical Commission/Institute of Electrical and Electronics Engineers (ISO/IEC/IEEE) 29148:2018, Systems and software engineering — Life cycle processes — Requirements engineering, November 2018. https://www.iso.org/standard/72089.html
[ISO 31000]	International Organization for Standardization (ISO) 31000:2018, Risk management — Guidelines, February 2018. https://www.iso.org/standard/65694.html
[ISO 33002]	International Organization for Standardization/International Electrotechnical Commission (ISO/IEC) 33002:2015, Information technology — Process assessment — Requirements for performing process assessment, March 2015. https://www.iso.org/standard/54176.html
[ISO 42010]	International Organization for Standardization (ISO)/International Electrotechnical Commission (IEC)/Institute of Electrical and Electronics Engineers (IEEE), ISO/IEC/IEEE 42010, Systems and Software Engineering — Architecture description, December 2011. https://www.iso.org/standard/50508.html
[ISO 42020]	International Organization for Standardization (ISO)/International Electrotechnical Commission (IEC)/Institute of Electrical and Electronics Engineers (IEEE), ISO/IEC/IEEE 42020:2019, Software, systems and enterprise — Architecture processes, July 2019. https://www.iso.org/standard/68982.html
[MILSTD-882E]	Department of Defense Standard Practice, System Safety, MIL-STD-882E, May 2012.
[SP 800-30]	Joint Task Force Transformation Initiative (2012) Guide for Conducting Risk Assessments. (National Institute of Standards and Technology, Gaithersburg, MD), NIST Special Publication (SP) 800-30, Revision 1. https://doi.org/10.6028/NIST.SP.800-30r1
[SP 800-160v2]	R. Ross, V. Pillitteri, R. Graubart, D. Bodeau, and R. McQuaid (2021) Developing Cyber Resilient Systems: A Systems Security Engineering Approach. (National Institute of Standards and Technology, Gaithersburg, MD), NIST SP 800-160 Volume 2, Revision 1. https://csrc.nist.gov/publications/detail/sp/800-160/vol-2-rev-1/final

[SP 800-181] R. Petersen, D. Santos, M. C. Smith, K. A. Wetzel G. Witte (2020)

Workforce Framework for Cybersecurity (NICE Framework). (National Institute of Standards and Technology, Gaithersburg, MD), NIST SP 800-

181 Revision 1.

https://csrc.nist.gov/publications/detail/sp/800-181/rev-1/final

[TCSEC85] Department of Defense (DoD) Standard 5200.28-STD, Trusted Computer

System Evaluation Criteria, December 1985.

https://csrc.nist.gov/csrc/media/publications/conference-

paper/1998/10/08/proceedings-of-the-21st-nissc-1998/documents/early-cs-

papers/dod85.pdf

OTHER PUBLICATIONS

[Adcock20] Adcock R, Jackson S, Singer J, Hybertson D, "Principles of Systems

Thinking," Stevens Institute of Technology, May 2020.

https://www.sebokwiki.org/wiki/Principles of Systems Thinking

[Anderson72] Anderson J, Computer Security Technology Planning Study, Technical

Report ESD-TR-73- 51, Air Force Electronic Systems Division, Hanscom

AFB, October 1972.

https://csrc.nist.gov/csrc/media/publications/conference-

paper/1998/10/08/proceedings-of-the-21st-nissc-1998/documents/early-cs-

papers/ande72a.pdf

[Anderson20] Anderson R, Security Engineering: A Guide to Building Dependable

Distributed Systems, 3rd Edition, Wiley, December 2020.

[Ball03] Ball RE, "The Fundamentals of Aircraft Combat Survivability Analysis and

Design", 2nd Edition. AIAA Education Series, 2003.

https://arc.aiaa.org/doi/book/10.2514/4.862519

[Benjamin14] Benjamin A, et al., "Developing Probabilistic Safety Performance Margins

for Unknown and Underappreciated Risks," PSAM-12 International Conf.

on Probabilistic Safety and Management, June 2014.

[Bieder20] Bieder C, The Coupling of Safety and Security - Exploring Interrelations in

Theory and Practice, Springer, 2020.

https://link.springer.com/book/10.1007%2F978-3-030-47229-0

[Bryant20] Bryant WD, Ball RE, "Developing the Fundamentals of Aircraft Cyber

Combat Survivability: Part 2," Joint Aircraft Survivability Program Office,

Aircraft Survivability Journal, Spring 2020

[CISA20] Critical Infrastructure Sectors, Department of Homeland Security,

Cybersecurity and Infrastructure Security Agency. https://www.cisa.gov/critical-infrastructure-sectors

[DOD 2007] Department of Defense, MIL-HDBK-454B, General Guidelines for

Electronic Equipment, April 2007.

https://www.dla.mil/Portals/104/documents/landAndMaritime/v/va/pSMC/doc

uments/IM MIL HDBK 454B 151030.pdf

[DOD 2020]	Department of Defense, MIL-HDBK-454B, Mission Engineering Guide, November 2020. https://ac.cto.mil/wp-content/uploads/2020/12/MEG-v40_20201130_shm.pdf
[DODI 5200]	Department of Defense Instruction (DoDI) 5200.39, "Critical Program Information (CPI) Identification and Protection Within Research, Development, Test, and Evaluation (RDT&E)," October 2020. https://www.esd.whs.mil/Portals/54/Documents/DD/issuances/dodi/520039p.pdf
[DSB 2013]	Department of Defense Science Board Task Force Report, Resilient Military Systems and the Advanced Cyber Threat, January 2013. https://dsb.cto.mil/reports/2010s/ResilientMilitarySystemsCyberThreat.pdf
[DSB 2017]	Department of Defense Science Board, Task Force on Cyber Deterrence, February 2017. https://dsb.cto.mil/reports/2010s/DSB-CyberDeterrenceReport 02-28-17 Final.pdf
[FUSE21]	Dove R, Willett K, McDermott T, Dunlap H, MacNamara DP, Ocker C. "Security in the Future of Systems Engineering (FuSE), a Roadmap of Foundational Concepts" INCOSE International Symposium, July 2021.
[Herley16]	Herley C, Unfalsifiability of Security Claims, Microsoft Research, Proceedings of the National Academy of Sciences, April 2016.
[INCOSE]	International Council On Systems Engineering, What Is Systems Engineering? https://www.incose.org/systems-engineering
[INCOSE05]	Roedler G, Jones C, Technical Measurement, International Council on Systems Engineering, INCOSE TP-2003-020-01, December 2005. https://www.incose.org/docs/default-source/ProductsPublications/technical-measurement-guidedec-2005.pdf?sfvrsn=4&sfvrsn=4
[INCOSE10]	Systems Engineering Measurement Primer, International Council on Systems Engineering INCOSE TP-2010-005-02, November 2010. https://www.incose.org/docs/default-source/ProductsPublications/systems-engineering-measurement-primerdecember-2010.pdf
[INCOSE13]	Thomas J A, "Critical System Behaviors of the Future," INCOSE Insight, Vol. 16, Issue 2, July 2013. https://doi.org/10.1002/inst.20131623
[INCOSE14]	System Engineering Handbook—A Guide for System Engineering Life Cycle Processes and Activities, International Council on Systems Engineering, INCOSE TP-2003-002-04, July 2015.
[INCOSE19]	Sillitto H, Martin J, McKinney D, Griego R, Dori D, Krob D, Godfrey P, Arnold E, Jackson L, INCOSE-TP-2020-002-06, Systems Engineering and System Definitions, July 2019. https://www.incose.org/docs/default-source/default-document-library/incose-se-definitions-tp-2020-002-06.pdf?sfvrsn=b1049bc6_0

[INCOSE20] International Council on Systems Engineering (INCOSE), Guide to Writing Requirements, Revision 3.1, May 2022. https://connect.incose.org/pages/store.aspx [INCOSE22] International Council on Systems Engineering (INCOSE), Systems Engineering Vision 2035, January 2022. https://www.incose.org/about-systems-engineering/se-vision-2035 [INCOSE23] International Council on Systems Engineering (INCOSE), Needs, Requirements, Verification, Validation Lifecycle Manual, January 2022. https://connect.incose.org/pages/store.aspx [INCOSE24] International Council on Systems Engineering (INCOSE), Guide to Needs and Requirements, Version 1.0, May 2022. https://connect.incose.org/pages/store.aspx [INCOSE25] International Council on Systems Engineering (INCOSE), Guide to Verification and Validation, Version 1.0, May 2022. https://connect.incose.org/pages/store.aspx [IATF02] National Security Agency (NSA), Technical Report: Information Assurance Technical Framework (IATF), Release 3.1, September 2002. https://ntrl.ntis.gov/NTRL/dashboard/searchResults/titleDetail/ADA606355.xht ml [Jackson13] Jackson S, Ferris T, "Resilience Principles for Engineered Systems," Systems Engineering, Vol. 16, No. 2, July 2013. https://onlinelibrary.wiley.com/doi/abs/10.1002/sys.21228 Lampson BW, "A Note on the Confinement Problem," Communications [Lampson73] of the ACM 16, 10, pp. 613-615, October 1973. https://dl.acm.org/doi/10.1145/362375.362389 [Leveson11] Leveson NG, "Engineering a Safer World – Systems Thinking Applied to Safety," Chapter 14, MIT Press, ISBN 978-0-262-01662-9, 2011. https://direct.mit.edu/books/book/2908/Engineering-a-Safer-WorldSystems-Thinking-Applied [Maier98] Maier M, "Architecting Principles for Systems-of-Systems," The Aerospace Corporation, 1998. https://onlinelibrary.wiley.com/doi/abs/10.1002/%28SICI%291520-6858%281998%291%3A4%3C267%3A%3AAID-SYS3%3E3.0.CO%3B2-D [McEvilley15] McEvilley M, "Towards a Notional Framework for Systems Security Engineering," The MITRE Corporation, NDIA 18th Annual Systems Engineering Conference, October 2015. [MITRE21] Hild D, McEvilley M, Winstead M, "Principles for Trustworthy Design of Cyber-Physical Systems," MITRE Technical Report, MTR210263, June 2021. [Moller08] Moller N, Hansson SO, "Principles of Engineering Safety: Risk and Uncertainty Reduction," Reliability Engineering & System Safety, Vol. 93, No. 6, June 2008.

[NASA07] National Aeronautics and Space Administration (NASA), Systems

Engineering Handbook, NASA/SP-2007-6105, Revision 1, December 2007. https://www.nasa.gov/sites/default/files/atoms/files/nasa-systems-engineerin

g handbook.pdf

[NASA11] National Aeronautics and Space Administration (NASA), System Safety

Handbook Volume 1: System Safety Framework and Concepts for Implementation, NASA/SP-2010-580, Version 1.0, November 2011. https://ntrs.nasa.gov/api/citations/20120003291/downloads/20120003291.pdf

[NASA14] National Aeronautics and Space Administration (NASA), System Safety

Handbook Volume 2: System Safety Concepts, Guidelines, and

Implementation Examples, NASA/SP-2014-612, Version 1.0, November

2014.

https://ntrs.nasa.gov/api/citations/20150015500/downloads/20150015500.pdf

[NASA16] National Aeronautics and Space Administration (NASA), Expanded

Guidance for NASA Systems Engineering. Volume 1: Systems Engineering

Practices, March 2016.

https://ntrs.nasa.gov/citations/20170007238

[NASA17] Rinehart DJ, Knight JC, and Rowanhill J, "Understanding What it Means

for Assurance Cases to Work," NASA/CR-2017-219582, April 2017.

https://catalog.libraries.psu.edu/catalog/20766348

[NASA18] National Aeronautics and Space Administration (NASA), Expanded

Guidance for NASA Systems Engineering. Volume 2: Crosscutting Topics,

Special Topics, and Appendices, March 2016. https://ntrs.nasa.gov/citations/20170007239

[NASA19] National Aeronautics and Space Administration (NASA), AdvoCATE:

Assurance Case Automation Toolset, January 2019. https://ti.arc.nasa.gov/tech/rse/research/advocate

[Neumann00] Neumann P, "Practical Architectures for Survivable Systems and

Networks," Technical Report, Final Report, Phase Two, Project 1688, SRI

International, Menlo Park, California, June 2000. http://www.csl.sri.com/neumann/survivability.html

[Neumann04] Neumann P, "Principled Assuredly Trustworthy Composable

Architectures," CDRL A001 Final Report, SRI International, Menlo Park,

CA, December 28, 2004.

http://www.csl.sri.com/users/neumann/chats4.pdf

[Neumann17] Neumann P, "Fundamental Trustworthiness Principles," 2017.

[NICE Framework] Cybersecurity and Infrastructure Security Agency (CISA), National

Initiative for Cybersecurity Education (NICE) Cybersecurity Workforce

Framework.

https://niccs.cisa.gov/workforce-development/cyber-security-workforce-

<u>framework</u>

[NICE RC] National Initiative for Cybersecurity Education (NICE) Framework

Resource Center

https://www.nist.gov/itl/applied-cybersecurity/nice/nice-framework-resource-

center

[Levin07] Levin T, Irvine C, Benzel T, Bhaskara G, Clark P, and Nguyen T, Design

Principles and Guidelines for Security, Technical Report NPS-CS-07-014,

Naval Postgraduate School, November 2007.

https://nps.edu/web/c3o/technical-reports

Pagani LP, "On the Quantification of Safety Margins," PhD Dissertation, [Pagani04]

Massachusetts Institute of Technology, September 2004.

[Popek74] Popek G, "The Principle of Kernel Design," in 1974 NCC, AFIPS Cong.

Proc., Vol. 43.

[Saleh14] Saleh JH, Marais KB, and Favaro FM, "System safety principles: A

multidisciplinary engineering perspective," Journal of Loss Prevention in

the Process Industries, Vol. 29, 2014.

[Saltzer75] Saltzer JH, Schroeder MD, "The Protection of Information in Computer

Systems," in Proceedings of the IEEE Vol. 63, No. 9, September 1975.

https://www.cs.virginia.edu/~evans/cs551/saltzer

[Saltzer09] Saltzer JH, Kaashoek MF, "Principles of Computer System Design," 2009.

[Saydjari18] Saydjari OS, Engineering Trustworthy Systems: Get Cybersecurity Design

Right the First Time, McGraw-Hill, August 2018.

https://books.apple.com/us/book/engineering-trustworthy-systems-get-

cybersecurity-design/id1413527360

[Schroeder72] Schroeder MD, "Cooperation of mutually suspicious subsystems in a

computer utility," Ph.D. dissertation, M.I.T., Cambridge, Mass., 1972

https://web.mit.edu/~saltzer/www/publications/TRs+TMs/Multics/TR-104.pdf

Schroeder MD, Clark DD, and Saltzer JH, "The Multics Kernel Design [Schroeder77]

Project," in Proceedings of Sixth ACM Symposium on Operating Systems

Principles, 1977.

https://web.mit.edu/Saltzer/www/publications/rfc/csr-rfc-140.pdf

[SEBoK] BKCASE Editorial Board (2019) The Guide to the Systems Engineering

> Body of Knowledge (SEBoK), v. 2.0, ed Cloutier RJ (The Trustees of the Stevens Institute of Technology, Hoboken, NJ). BKCASE is managed and maintained by the Stevens Institute of Technology Systems Engineering Research Center, the International Council on Systems Engineering, and the Institute of Electrical and Electronics Engineers Computer Society. https://www.sebokwiki.org/wiki/Guide to the Systems Engineering Body of

Knowledge (SEBoK)

[Sheard18] Sheard S, Konrad M, Weinstock C, and Nichols W, "A Complexity

Measure for System Safety Assurance," in INCOSE International

Symposium, Adelaide Australia, 2018.

https://onlinelibrary.wiley.com/doi/abs/10.1002/j.2334-5837.2017.00373.x

[Simovici08] Simovici DA, Djeraba C, "Partially Ordered Sets," Mathematical Tools for

Data Mining: Set Theory, Partial Orders, Combinatorics, Springer, 2008.

[Smith12] Smith RE, "A Contemporary Look at Saltzer and Schroeder's 1975 Design

Principles," IEEE Security & Privacy, Vol. 10, No. 6, November/December

2012.

[Snyder15] Snyder D, Powers JD, Bodine-Baron E, Fox B, Kendrick L, Powell MH,

"Improving the Cybersecurity of U.S. Air Force Military Systems

Throughout Their Life Cycles," Rand Corporation, 2015.

https://www.rand.org/content/dam/rand/pubs/research reports/RR1000/RR10

07/RAND RR1007.pdf

[Uchenick05] Uchenick GM, Vanfleet WM, "Multiple Independent Levels of Safety and

Security: High Assurance Architecture for MSLS/MLS," IEEE Military

Communications Conference, 2005, pp. 610-614 Vol. 1.

[Young14] Young W, Leveson NG, "An Integrated Approach to Safety and Security

based on Systems Theory," Communications of the ACM. Volume 57,

Issue 2, 2014, pp. 31-35.

https://dl.acm.org/doi/10.1145/2556938

1274

APPENDIX A

GLOSSARY 1276

1275

1277 **COMMON TERMS AND DEFINITIONS**

1278 Appendix A provides definitions for the engineering and security terminology used within

1279 Special Publication 800-160, Volume 1.

> abstraction View of an object that focuses on the information relevant to

[ISO 24765] a particular purpose and ignores the remainder of the

information.

acquirer Stakeholder that acquires or procures a product or service

[ISO 15288] from a supplier.

acquisition Process of obtaining a system, product, or service.

[ISO 15288]

activity Set of cohesive tasks of a process.

[ISO 15288]

(systems)

adequate security Meets minimum tolerable levels of security, as determined by

analysis, experience, or a combination of both; and is as

secure as reasonably practicable (i.e., incremental improvement in security would require an intolerable or disproportionate deterioration of meeting other system objectives such as those for system performance, or would

violate system constraints).

adverse consequence

[ISO 15026-1]

[DODI 5200]

An undesirable consequence associated with a loss.

The conditions that can cause a loss of assets (e.g., threats, adversity

attacks, vulnerabilities, hazards, disruptions, and exposures).

Mutual acknowledgement of terms and conditions under agreement

[ISO 15288] which a working relationship is conducted (e.g.,

memorandum of agreement or contract).

anomaly Condition that deviates from expectations, based on [ISO 24765]

requirements specifications, design documents, user

documents, or standards, or from someone's perceptions or

experiences.

anti-tamper Systems engineering activities intended to prevent or delay

> exploitation of critical program information in U.S. defense systems in domestic and export configurations to impede countermeasure development, unintended technology

> transfer, or alteration of a system due to reverse engineering.

See tampering.

APPENDIX A PAGE 53

architecture

[ISO 42010]

Fundamental concepts or properties related to a system in its environment embodied in its elements, relationships, and in the principles of its design and evolution.

Refer to security architecture.

architecture (system)

[ISO 42010]

Fundamental concepts or properties of a system in its environment embodied in its elements, relationships, and in the principles of its design and evolution.

architecture description

[ISO 42010]

A work product used to express an architecture.

architecture framework

[ISO 42010]

Conventions, principles, and practices for the description of architectures established within a specific domain of application and/or community of stakeholders.

architecture view

[ISO 42010]

A work product expressing the architecture of a system from the perspective of specific system concerns.

architecture viewpoint

[ISO 42010]

A work product establishing the conventions for the construction, interpretation, and use of architecture views to frame specific system concerns.

artifact [ISO 19014]

Work products that are produced and used during a project to capture and convey information (e.g., models, source code).

aspect

The parts, features, and characteristics used to describe, consider, interpret, or assess something.

asset

[<u>ISO 24765</u>]

Anything that has value to a person or organization.

Note 1: Assets have interrelated characteristics that include value, criticality, and the degree to which they are relied upon to achieve organizational mission/business objectives. From these characteristics, appropriate protections are to be engineered into solutions employed by the organization.

Note 2: An asset may be tangible (e.g., physical item such as hardware, software, firmware, computing platform, network device, or other technology components) or intangible (e.g., information, data, trademark, copyright, patent, intellectual property, image, or reputation).

assurance

[<u>ISO 15026-1</u>]

Grounds for justified confidence that a claim has been or will be achieved.

Note 1: Assurance is typically obtained relative to a set of specific claims. The scope and focus of such claims may vary (e.g., security claims, safety claims) and the claims themselves may be interrelated.

Note 2: Assurance is obtained through techniques and methods that generate credible evidence to substantiate claims.

APPENDIX A PAGE 54

assurance case

[ISO 15026-1]

A reasoned, auditable artifact created that supports the contention that its top-level claim (or set of claims), is satisfied, including systematic argumentation and its underlying evidence and explicit assumptions that support the claim(s).

assurance evidence

The information upon which decisions regarding assurance, trustworthiness, and risk of the solution are substantiated. *Note:* Assurance evidence is specific to an agreed-to set of claims. The security perspective focuses on assurance evidence for security-relevant claims whereas other engineering disciplines may have their own focus (e.g., safety).

availability

[ISO 7498-2]

Property of being accessible and usable on demand by an authorized entity.

baseline

[IEEE 828]

Formally approved version of a configuration item, regardless of media, formally designated and fixed at a specific time during the configuration item's life cycle.

Note: The engineering process generates many artifacts that are maintained as a baseline over the course of the engineering effort and after its completion. The configuration control processes of the engineering effort manage baselined artifacts. Examples include stakeholder requirements baseline, system requirements baseline, architecture/design baseline, and configuration baseline.

behavior

[<u>ISO 14258</u> adapted]

The way an entity functions as an action, reaction, or

interaction.

How a system element, system, or system of systems acts, reacts, and interacts.

body of evidence

The totality of evidence used to substantiate trust, trustworthiness, and risk relative to the system.

breakdown structure

[ISO 27026]

Framework for efficiently controlling some aspect of the

activities for a program or project.

Note: Examples include work breakdown structure, the decomposition of the defined scope of a project into progressively lower levels consisting of elements of work, and product breakdown structure, decomposition of a product into its components.

claim

[ISO 15026-1]

A true-false statement about the limitations on the values of an unambiguously defined property called the claim's property; and limitations on the uncertainty of the property's values falling within these limitations during the claim's duration of applicability under stated conditions.

APPENDIX A PAGE 55

complex system

[INCOSE19]

A system in which there are non-trivial relationships between cause and effect: each effect may be due to multiple causes; each cause may contribute to multiple effects; causes and effects may be related as feedback loops, both positive and negative; and cause-effect chains are cyclic and highly entangled rather than linear and separable.

component

See *system element*.

concept of operations

[ANSI G043B]

Verbal and graphic statement, in broad outline, of an organization's assumptions or intent in regard to an operation or series of operations of new, modified, or existing organizational systems.

Note 1: The concept of operations frequently is embodied in long-range strategic plans and annual operational plans. In the latter case, the concept of operations in the plan covers a series of connected operations to be conducted simultaneously or in succession to achieve an organizational performance objective.

Note 2: The concept of operations provides the basis for bounding the operating space, system capabilities, interfaces, and operating environment.

concept of secure function

A strategy for achievement of secure system function that embodies proactive and reactive protection capability of the system.

Note 1: This strategy strives to prevent, minimize, or detect the events and conditions that can lead to the loss of an asset and the resultant adverse impact; prevent, minimize, or detect the loss of an asset or adverse asset impact; continuously deliver system capability at some acceptable level despite the impact of threats or uncertainty; and recover from an adverse asset impact to restore full system capability or to recover to some acceptable level of system capability.

Note 2: The concept of secure function is adapted from historical and other secure system concepts such as *Philosophy of Protection*, *Theory of Design and Operation*, and *Theory of Compliance*.

concern

[ISO 42020]

concern (system)

[ISO 42010]

configuration item

[ISO 15288]

Interest in a system relevant to one or more of its stakeholders.

Matter of interest or importance to a stakeholder.

Item or aggregation of hardware, software, or both, that is designated for configuration management and treated as a single entity in the configuration management process.

consequence

[ISO 15026-1]

Effect (change or non-change), usually associated with an event or condition or with the system and usually allowed, facilitated, caused, prevented, changed, or contributed to by the event, condition, or system.

constraints

[ISO 29148]

Limitation on the system, its design, or its implementation or

on the process used to develop or modify a system.

Limitation that restricts the design solution, implementation,

or execution of the system.

Note: A constraint is a factor that is imposed on the solution by force or compulsion and may limit or modify the design.

control Purposeful action on or within a process to meet specified

objectives.

The mechanism that achieves the action.

criticality Degree of impact that a requirement, module, error, fault,

failure, or other item has on the development or operation of

a system.

customer

[ISO 9000]

Organization or person that receives a product.

cyber-physical system

[ISO 21840 adapted]

A system integrating computation with physical processes whose behavior is defined by both the computational (digital and other forms) and the physical parts of the system.

data

[ISO 15939]

Representation of facts, concepts, or instructions in a manner suitable for communication, interpretation, or processing by

humans or by automatic means.

Collection of values assigned to base measures, derived

measures and/or indicators.

derived requirement

[ISO 29148]

A requirement deduced or inferred from the collection and organization of requirements into a particular system

configuration and solution.

Note 1: The next higher-level requirement is referred to as a "parent" requirement while the derived requirement from this

parent is called a "child" requirement.

Note 2: A derived requirement is typically identified during the elicitation of stakeholder requirements, requirements analysis,

trade studies or validation.

design

[ISO 24765]

Process to define the architecture, system elements,

interfaces, and other characteristics of a system or system

element.

[ISO 15288]

Result of the process to be consistent with the selected architecture, system elements, interfaces, and other

characteristics of a system or system element.

Note 1: Information, including specification of system elements and their relationships, which is sufficiently complete to support a

compliant implementation of the architecture.

Note 2: Design provides the detailed implementation-level physical structure, behavior, temporal relationships, and other attributes of

system elements.

design characteristics

[ISO 24765]

design margin

[NASA07]

domain

[ISO 24765 adapted]

emergence

enabling system

[ISO 15288]

engineered system

[INCOSE19]

engineering team

environment

[ISO 42010]

error

event [ISO 73]

*i*ont

Design attributes or distinguishing features that pertain to a measurable description of a product or service.

The margin allocated during design based on assessments of uncertainty and unknowns. This margin is often consumed as the design matures.

A set of elements, data, resources, and functions that share a commonality in combinations of: (1) roles supported, (2) rules governing their use, and (3) protection needs.

Note: Security domains may reflect one or any combination of the following: capability, functional, or service distinctions; data flow and control flow associated with capability, functional, or service distinctions; data and information sensitivity; data and information security; or administrative, management, operational, or jurisdictional authority. Security domains that are defined in the context of one or more of the above items, reflect a protection-focused partitioning of the system that translates to relationships driven by trust concerns.

The behaviors and outcomes that result from how individual system elements compose to form the system as a whole.

Note: The behavior and outcomes produced by the system are not those of the individual system elements that comprise the system. Rather, the emergent system behavior and outcomes, or properties, result from the composition of multiple system elements.

System that supports a system of interest during its life cycle stages but does not necessarily contribute directly to its function during operation.

A system designed or adapted to interact with an anticipated operational environment to achieve one or more intended purposes while complying with applicable constraints.

The individuals on the systems engineering team with security responsibilities, systems security engineers that are part of the systems engineering team, or a combination thereof.

Context determining the setting and circumstances of all influences upon a system.

The difference between desired and actual performance or behavior of a system or system element.

Occurrence or change of a particular set of circumstances.

[EGOV]

evidence Grounds for belief or disbelief; data on which to base proof or

to establish truth or falsehood.

Note 1: Evidence can be objective or subjective. Evidence is obtained through measurement, the results of analyses, experience, and the observation of behavior over time.

Note 2: The security perspective places focus on credible evidence used to obtain assurance, substantiate trustworthiness, and assess

risk.

facility Physical means or equipment for facilitating the performance

[ISO 15288] of an action, e.g., buildings, instruments, tools.

flaw Imperfection or defect.

incident Anomalous or unexpected event, set of events, condition, or

[ISO 15288] situation at any time during the life cycle of a project,

product, service, or system.

information Knowledge that is exchangeable amongst users, about things,

[ISO 10746] facts, concepts, and so on, in a universe of discourse.

> *Note:* Although information will necessarily have a representation form to make it communicable, it is the interpretation of this representation (the meaning) that is relevant in the first place. The

representation form is arguably considered data.

information item Separately identifiable body of information that is produced,

[ISO 24748-6] stored, and delivered for human use.

information system A discrete set of information resources organized for the

collection, processing, maintenance, use, sharing,

dissemination, or disposition of information.

Refer to system.

interface Wherever two or more logical, physical, or both, system [ISO 15288]

elements or software system elements meet and act on or

communicate with each other.

interoperating system System that exchanges information with the system of

[ISO 15288] interest and uses the information that has been exchanged.

integrity Quality of being complete and unaltered.

[ISO 13008]

life cycle Evolution of a system, product, service, project, or other [ISO 15288] human-made entity from conception through retirement.

life cycle model Framework of processes and activities concerned with the life [ISO 15288] cycle that may be organized into stages, which also acts as a

common reference for communication and understanding.

life cycle security concepts

The processes, methods, and procedures associated with the system throughout its life cycle and provides distinct contexts for the interpretation of system security. Life cycle security concepts apply during program management, development, engineering, acquisition, manufacturing, fabrication, production, operations, sustainment, training, and retirement.

likelihood

[ISO 73]

Chance of something happening.

margin
[MITRE21]

A spare amount or measure or degree allowed or given for contingencies or special situations. The allowances carried to account for uncertainties and risks. See also *design margin* and *operational margin*.

mechanism

A process or system that is used to produce a particular result.

The fundamental processes involved in or responsible for an action, reaction, or other natural phenomenon.

A natural or established process by which something takes place or is brought about.

Refer to security mechanism.

Note 1: Generally, a means to an end.

Note 2: A mechanism can be technology- or nontechnology-based (e.g., apparatus, device, instrument, procedure, process, system, operation, method, technique, means, or medium).

module [ISO 24765]

Program unit that is discrete and identifiable with respect to compiling, combining with other units, and loading.

Discrete and identifiable element with a well-defined interface and well-defined purpose or role whose effect is described as relations among inputs, outputs, and retained state.

monitoring [ISO 73]

Continual checking, supervising, critically observing or determining the status in order to identify change from the performance level required or expected.

operational concept

[ANSI G043B]

Verbal and graphic statement of an organization's assumptions or intent in regard to an operation or series of operations of a specific system or a related set of specific new, existing, or modified systems.

Note: The operational concept is designed to give an overall picture of the operations using one or more specific systems, or set of related systems, in the organization's operational environment from the users' and operators' perspectives. See also concept of operations.

operational environment

Context determining the setting and circumstance of all influences upon a delivered system.

Note: Operational environments include physical (e.g., land, air,

maritime, space) and cyberspace contexts.

operational margin

[NASA11] [INCOSE19] The margin that is designed in explicitly to provide space between the worst normal operating condition and the point at which failure occurs (derives from physical design margin).

operator

[ISO 15288]

Individual or organization that performs the operations of a system.

Note 1: The role of operator and the role of user can be vested, simultaneously or sequentially, in the same individual or organization.

Note 2: An individual operator combined with knowledge, skills, and procedures can be considered as an element of the system.

Note 3: An operator may perform operations on a system that is operated, or of a system that is operated, depending on whether or not operating instructions are placed within the system boundary.

organization

[ISO 9000] [ISO 15288] Group of people and facilities with an arrangement of responsibilities, authorities, and relationships.

Note: An identified part of an organization (even as small as a single individual) or an identified group of organizations can be regarded as an organization if it has responsibilities, authorities, and relationships. A body of persons organized for some specific purpose, such as a club, union, corporation, or society, is an organization.

outcome

[ISO 18307]

Result of the performance (or non-performance) of a function

or process(es).

party

[ISO 15288]

Organization entering into an agreement.

penetration testing

[ISO 19989]

Testing used in vulnerability analysis for vulnerability assessment, trying to reveal vulnerabilities of the system based on the information about the system gathered during the relevant evaluation activities.

problem

[ISO 15288]

Difficulty, uncertainty, or otherwise realized and undesirable event, set of events, condition, or situation that requires

investigation and corrective action.

process

[ISO 9000]

Set of interrelated or interacting activities that use inputs to

deliver an intended result.

process purpose

[ISO 15288]

High-level objective of performing the process and the likely outcomes of effective implementation of the process.

Note: The purpose of implementing the process is to provide benefits to the stakeholders.

process outcome

[ISO 12207]

Observable result of the successful achievement of the

process purpose.

product

Result of a process. [ISO 9000]

Note: There are four agreed generic product categories: hardware (e.g., engine mechanical part); software (e.g., computer program);

services (e.g., transport); and processed materials (e.g., lubricant). Hardware and processed materials are generally tangible products,

while software or services are generally intangible.

project Endeavor with defined start and finish criteria undertaken to [ISO 15288]

create a product or service in accordance with specified

resources and requirements.

Note: A project is sometimes viewed as a unique process comprising co-coordinated and controlled activities and composed of activities from the Technical Management and Technical

Processes defined in this document.

protection needs Informal statement or expression of the stakeholder security

> requirements focused on protecting information, systems, and services associated with mission/business functions

throughout the system life cycle.

Note: Requirements elicitation and security analyses transform the protection needs into a formalized statement of stakeholder security requirements that are managed as part of the validated

stakeholder requirements baseline.

qualification Process of demonstrating whether an entity is capable of

[ISO 12207] fulfilling specified requirements.

quality assurance Part of quality management focused on providing confidence

[ISO 9000] that quality requirements will be fulfilled.

quality characteristic Inherent characteristic of a product, process, or system

[ISO 9000] related to a requirement.

> Note: Critical quality characteristics commonly include those related to health, safety, security, assurance, reliability, availability, and

supportability.

quality management Coordinated activities to direct and control an organization

[ISO 9000] with regard to quality.

requirement Statement that translates or expresses a need and its

[ISO 29148] associated constraints and conditions.

A condition or capability that must be met or possessed by a [IEEE 610.12, adapted]

> system or system element to satisfy a contract, standard, specification, or other formally imposed documents.

requirements engineering

[ISO 29148]

An interdisciplinary function that mediates between the domains of the acquirer and supplier to establish and maintain the requirements to be met by the system, software or service of interest.

Note: Requirements engineering is concerned with discovering, eliciting, developing, analyzing, verifying, validating, managing, communicating, and documenting requirements.

resource

[ISO 15288]

Asset used or consumed during the execution of a process.

Note 1: Includes diverse entities such as funding, personnel, facilities, capital equipment, tools, and utilities such as power, water, fuel, and communication infrastructures.

Note 2: Resources include those that are reusable, renewable or consumable.

retirement

[ISO 15288]

Withdrawal of active support by the operation and maintenance organization, partial or total replacement by a new system, or installation of an upgraded system.

risk

[ISO 73]

Effect of uncertainty on objectives.

Note 1: An effect is a deviation from the expected, positive or negative. A positive effect is also known as an opportunity.

Note 2: Objectives can have different aspects (such as financial, health and safety, and environmental goals) and can apply at different levels (such as strategic, organization-wide, project, product and process).

Note 3: Risk is often characterized by reference to potential events and consequences, or a combination of these.

Note 4: Risk is often expressed in terms of a combination of the consequences of an event (including changes in circumstances) and the associated likelihood of occurrence.

Note 5: Uncertainty is the state, even partial, of deficiency of information related to understanding or knowledge of an event, its consequence, or likelihood.

risk analysis

[ISO 73]

Process to comprehend the nature of risk and to determine the level of risk.

risk assessment

[<u>ISO 73</u>]

Overall process of risk identification, risk analysis, and risk $% \left(1\right) =\left(1\right) \left(1\right) \left($

evaluation.

risk criteria

[ISO 73]

Terms of reference against which the significance of a risk is evaluated.

risk evaluation

[ISO 73]

Process of comparing the results of risk analysis with risk criteria to determine whether the risk and/or its magnitude is

acceptable or tolerable.

risk identification

[ISO 73]

Process of finding, recognizing, and describing risks.

risk management

[ISO 73]

Coordinated activities to direct and control an organization

with regard to risk.

risk tolerance

[ISO 73]

The organization or stakeholder's readiness to bear the risk after risk treatment in order to achieve its objectives.

Note: Risk tolerance can be influenced by legal or regulatory

requirements.

risk treatment

[ISO 73]

Process to modify risk.

safety Expectation that a system does not, under defined conditions, lead to a state in which human life, health,

property, or the environment is endangered.

security Freedom from those conditions that can cause loss of assets

with unacceptable consequences.

security architecture A set of physical and logical security-relevant representations

(i.e., views) of system architecture that conveys information about how the system is partitioned into security domains and makes use of security-relevant elements to enforce security policies within and between security domains based

on how data and information must be protected.

Note: The security architecture reflects security domains, the placement of security-relevant elements within the security domains, the interconnections and trust relationships between the security-relevant elements, and the behavior and interactions between the security-relevant elements. The security architecture, similar to the system architecture, may be expressed at various

levels of abstraction and with different scopes.

security domain

[ISO 19989]

Set of assets and resources subject to a common security

policy.

Note: A security domain is defined by rules (policy) for users, processes, systems, and services that apply to activity within the domain and activity with similar entities in other domains.

security function The capability provided by the system or a system element.

The capability may be expressed generally as a concept or

specified precisely in requirements.

security mechanism A device or method for achieving a security-relevant purpose.

security policy

A set of rules that governs all aspects of security-relevant system and system element behavior.

Note 1: System elements include technology, machine, and human, elements.

Note 2: Rules can be stated at high levels of abstraction (e.g., an organizational policy that defines the acceptable behavior of employees in performing their mission/business functions) or at low levels of abstraction (e.g., an operating system policy that defines the acceptable behavior of executing processes and use of resources by those processes).

security relevance

The functions or constraints that are relied upon to, directly or indirectly, to meet protection needs.

Note: the term *security relevance* has been used to differentiate the role of system functions that singularly or in combination, exhibit behavior, produce an outcome, or provide a capability to enforce authorized and intended system behavior or outcomes.

security requirement

A requirement that has security relevance.

security risk
[ISO 73 adapted]

The effect of uncertainty on objectives pertaining to asset loss and the associated consequences.

Note: [ISO 73] defines risk as the effect of uncertainty on objectives. Furthermore, risk can be either positive or negative.

security service

A security capability or function provided by an entity.

security specification

The requirements for the security-relevant portion of the system.

Note: The security specification may be provided as a separate document or may be captured with a broader specification.

self-protection

The protection provided by an entity to ensure its own correct behavior and function despite adversity.

Note: While ideally, an entity would be able to provide all the self-protection necessary, in practice entities are limited in the extent they can provide for their own protection without depending on one or more other entities.

service

Performance of activities, work, or duties.

[ISO 15288]

Note 1: A service is self-contained, coherent, discrete, and can be composed of other services.

Note 2: A service is generally an intangible product.

situational awareness [ISO 17757 adapted]

Perception of elements in the system and/or environment and a comprehension of their meaning, which could include a

projection of the future status of perceived elements and the

uncertainty associated with that status.

specification

[IEEE 610.12]

A document that specifies, in a complete, precise, verifiable manner, the requirements, design, behavior, or other characteristics of a system or component and often the procedures for determining whether these provisions have been satisfied.

Refer to security specification.

stage

[ISO 15288]

Period within the life cycle of an entity that relates to the state of its description or realization.

Note 1: As used in this document, stages relate to major progress and achievement milestones of the entity through its life cycle.

Note 2: Stages often overlap.

stakeholder

[ISO 15288]

Individual or organization having a right, share, claim, or interest in a system or in its possession of characteristics that meet their needs and expectations.

stakeholder (system)

[ISO 42010]

Individual, team, organization, or classes thereof, having an interest in a system.

strength of function

Criterion expressing the minimum efforts assumed necessary to defeat the specified security behavior of an implemented security function by directly attacking its underlying security mechanisms.

Note 1: Strength of function has as a prerequisite that assumes that the underlying security mechanisms are correctly implemented. The concept of strength of functions may be equally applied to services or other capability-based abstraction provided by security mechanisms.

Note 2: The term robustness combines the concepts of assurance of correct implementation with strength of function to provide finer granularity in determining the trustworthiness of a system.

susceptibility

supplier

[ISO 15288]

The inability to avoid adversity.

Organization or an individual that enters into an agreement with the acquirer for the supply of a product or service.

Note 1: Other terms commonly used for supplier are contractor, producer, seller, or vendor.

Note 2: The acquirer and the supplier sometimes are part of the same organization.

system

[INCOSE19] [ISO 15288] An arrangement of parts or elements that together exhibit behavior or meaning that the individual constituents do not. Systems can be *physical* or *conceptual*, or a combination of both.

Note 1: A system is sometimes considered as a product or as the services it provides.

Note 2: In practice, the interpretation of its meaning is frequently clarified by the use of an associative noun (e.g., aircraft system). Alternatively, the word "system" is substituted simply by a context-dependent synonym (e.g., aircraft), though this potentially obscures a system principles perspective).

Note 3: A complete system includes all associated equipment, facilities, material, computer programs, services, firmware, technical documentation, and personnel required for operations and support to the degree necessary for self-sufficient use in its intended environment.

system element

[ISO 15288]

Member of a set of elements that constitute a system.

Note: A system element is a discrete part of a system that can be implemented to fulfill specified requirements.

system of interest

[ISO 15288]

System whose life cycle is under consideration.

system of systems

[INCOSE14]

System of interest whose system elements are themselves systems; typically, these entail large-scale interdisciplinary problems with multiple, heterogeneous, distributed systems.

[ISO 21839]

Set of systems or system elements that interact to provide a unique capability that none of the constituent systems can accomplish on its own.

system context

The specific system elements, boundaries, interconnections, interactions, and environment of operation that define a system.

system life cycle [IEEE 610.12]

The period of time that begins when a system is conceived and ends when the system is no longer available for use.

Refer to *life cycle stages*.

system security requirement

System requirement that has security relevance. System security requirements define the protection capabilities provided by the system, the performance and behavioral characteristics exhibited by the system, and the evidence used to determine that the system security requirements have been satisfied.

Note 1: Due to the complexity of system security, system security requirements have several types and purposes including: (1) structural security requirements that express the passive aspects of the protection capability provided by the system architecture, and (2) functional security requirements that express the active aspects of the protection capability provided by the engineered features and devices (e.g., security mechanisms, inhibits, controls, safeguards, overrides, and countermeasures).

Note 2: Each system security requirement is expressed in a manner that makes verification possible via analysis, observation, test, inspection, measurement, or other defined and achievable means.

systems engineering

[INCOSE19]

A transdisciplinary and integrative approach to enable the successful realization, use, and retirement of engineered systems, using systems principles and concepts, and scientific, technological, and management methods.

[ISO 24765]

Interdisciplinary approach governing the total technical and managerial effort required to transform a set of stakeholder needs, expectations, and constraints into a solution and to support that solution throughout its life.

systems security engineer

Individual that practices the discipline of systems security engineering, regardless of their formal title. Additionally, the term *systems security engineer* refers to multiple individuals operating on the same team or cooperating teams.

systems security engineering

A transdisciplinary and integrative approach to enable the successful secure realization, use, and retirement of engineered systems, using systems, security, and other principles and concepts, as well as scientific, technological, and management methods. Systems security engineering is a subdiscipline of systems engineering.

tampering

[CNSSI 4009]

An intentional but unauthorized act resulting in the modification of a system, components of systems, its intended behavior, or data.

task

[ISO 15288]

Required, recommended, or permissible action, intended to contribute to the achievement of one or more outcomes of a

process.

threat

Potential cause of unacceptable asset loss and the undesirable consequences or impact of such a loss.

Note: The specific causes of asset loss, and for which the consequences of asset loss are assessed, can arise from a variety of conditions and events related to adversity, typically referred to as disruptions, hazards, or threats. Regardless of the specific term used, the basis of asset loss constitutes all forms of intentional, unintentional, accidental, incidental, misuse, abuse, error, weakness, defect, fault, and/or failure events and associated conditions.

traceability

[ISO 29110-1]

Discernible association among two or more logical entities, such as requirements, system elements, verifications, or tasks.

traceability analysis

The analysis of the relationships between two or more products of the development process conducted to determine that objectives have been met or that the effort represented by the products is completed.

Note: A requirements traceability analysis demonstrates that all system security requirements have been traced to and are justified by at least one stakeholder security requirement, and that each stakeholder security requirement is satisfied by at least one system security requirement.

traceability matrix [IEEE 610.12]

A matrix that records the relationship between two or more products of the development process (e.g., a matrix that records the relationship between the requirements and the design of a given software component).

Note 1: A traceability matrix can record the relationship between a set of requirements and one or more products of the development process and can be used to demonstrate completeness and coverage of an activity or analysis based upon the requirements contained in the matrix.

Note 2: A traceability matrix may be conveyed as a set of matrices representing requirements at different levels of decomposition. Such a traceability matrix enables the tracing of requirements stated in their most abstract form (e.g., statement of stakeholder requirements) through decomposition steps that result in the implementation that satisfies the requirements.

trade-off [ISO 15288]

Decision-making actions that select from various requirements and alternative solutions on the basis of net benefit to the stakeholders.

trade-off analysis

Determining the effect of decreasing one or more key factors and simultaneously increasing one or more other key factors in a decision, design, or project.

trust A belief that an entity meets certain expectations and

[MITRE21] therefore can be relied upon.

Note: The term belief implies that trust may be granted to an entity

whether the entity is trustworthy or not.

trust relationship An agreed upon relationship between two or more system

elements that is governed by criteria for secure interaction, behavior, and outcomes relative to the protection of assets.

Note: This refers to trust relationships between system elements

implemented by hardware, firmware, and software.

trustworthiness Worthy of being trusted to fulfill whatever critical

[Neumann04] requirements may be needed for a particular component,

subsystem, system, network, application, mission, enterprise,

or other entity.

Note: From a security perspective, a trustworthy system is a system that meets specific security requirements in addition to meeting

other critical requirements.

trustworthy The degree to which the behavior of a component is

demonstrably compliant with its stated requirements.

user Individual or group that interacts with a system or benefits

[ISO 25010] from a system during its utilization.

Note: The role of user and the role of operator are sometimes vested, simultaneously or sequentially, in the same individual or

organization.

validation Confirmation, through the provision of objective evidence,

that the requirements for a specific intended use or

application have been fulfilled.

Note: A system is able to accomplish its intended use, goals and objectives (i.e., meet stakeholder requirements) in the intended

operational environment. The right system was built.

verification Confirmation, through the provision of objective evidence,

[ISO 9000] that specified requirements have been fulfilled.

Note: Verification is a set of activities that compares a system or system element against the required characteristics. This includes, but is not limited to, specified requirements, design description,

and the system itself. The system was built right.

verification and validation

[IEEE 610.12]

[ISO 9000]

The process of determining whether the requirements for a system or component are complete and correct, the products

of each development phase fulfill the requirements or conditions imposed by the previous phase, and the final system or component complies with specified requirements.

view Representation of a whole system from the perspective of a

[ISO 24774] related set of concerns.

Note: A view can cover the entire system being examined or only a

part of that system.

viewpoint

[ISO 24774]

Specification of the conventions for constructing and using a

view.

vulnerability A weakness that can be exploited or triggered to produce an

adverse effect.

The inability to withstand adversity.

Note: Vulnerability can exist in anywhere throughout the life cycle of a system, such as in the CONOPS, procedures, processes, requirements, design, implementation, utilization, and sustainment

of the system.

weakness Defect or characteristic that may lead to undesirable

behavior.

Note: Examples include missing requirement or specification; architectural or design flaw; implementation weakness including hardware or software defect; use of an outdated or deprecated

function including outdated cryptographic algorithms.

[ISO 21434]

1280

1281 APPENDIX B

1282 **ACRONYMS**

1283 COMMON ABBREVIATIONS

ACM Association for Computing Machinery

AIAA American Institute of Aeronautics and Astronautics

ANSI American National Standards Institute
ASARP As Secure As Reasonably Practicable

CNSS Committee on National Security Systems

DoD Department of Defense

DOD! Department of Defense Instruction

DSB Defense Science Board

EIA Electronic Industries Alliance

EO Executive Order

FISMA Federal Information Security Modernization Act

FOIA Freedom of Information Act

GSNCS Goal Structuring Notation Community Standard

IEC International Electrotechnical Commission

IEEE Institute of Electrical and Electronics Engineers
INCOSE International Council on Systems Engineering
ISO International Organization for Standardization

IT Information Technology

ITL Information Technology Laboratory

NASA National Aeronautics and Space Administration
NICE National Initiative for Cybersecurity Education
NIST National Institute of Standards and Technology

NDIA National Defense Industrial Association

OT Operational Technology

SEBoK Systems Engineering Body of Knowledge
SecDOP Security Design Order of Precedence

SoS System of Systems
SP Special Publication

SSE Systems Security Engineering

TCSEC Trusted Computer System Evaluation Criteria

1284

APPENDIX C

1285

1286

1292

SECURITY POLICY AND REQUIREMENTS

- 1287 FOUNDATIONAL CONCEPTS FOR THE EXPRESSION OF TRUSTWORTHY SECURE SYSTEM CAPABILITY
- 1288 This appendix discusses security requirements and security policy considerations⁵⁵ in support of
- 1289 Appendix D, Appendix E, and Appendix H. Covered topics include the rules and scope of control
- for security policy (Section C.1), stakeholder and system security requirements (Section C.2), and
- the relationship among security requirements, policy, and mechanisms (Section C.3).

C.1 SECURITY POLICY

- 1293 A security policy is a set of rules (Section C.1.1) that governs behavior and outcomes within a
- defined scope of control (Section C.1.2). The policy generally includes a set of policies that reflect
- the needs and expectations established by an authority with a specific scope and purpose (Section
- 1296 C.1.2). The policy rules have a hierarchy, from security policy top-level objectives that are refined
- and allocated to organizational security policies, which in turn are refined and allocated to system
- security policies.

1299 **C.1.1** Rules

- 1300 Security policy rules are stated in terms of authorized relationships that involve subjects (i.e.,
- active entities) and objects (i.e., passive entities). The rules govern the operations that a subject
- can perform or invoke on other subjects (i.e., subject-to-subject operations) and the operations
- that a subject can perform or invoke on objects (i.e., subject-to-object operations). The rules must
- 1304 be accurate, consistent, compatible, and complete with respect to stakeholder security objectives
- within the defined scope of control. Inaccurate, inconsistent, incompatible, or incomplete rule
- sets will allow undesired behavior and outcomes.

1307 C.1.2 Scope of Control

- 1308 Security policies reflect and are derived from laws, directives, regulations, life cycle concepts, 56
- 1309 requirements, or stakeholder objectives. Each includes a scope of control that establishes the
- bounds within which the policy applies. A typical scope of applicability includes:
- **Security Policy (Protection) Objectives:** A set of objectives that captures a preferred state or what is to be achieved. These objectives include assets to be protected, statements of intent
- to protect the assets within the specific scope of stakeholder responsibility, and protection
- scope. Security policy objectives are the basis for deriving all other security policy forms.
- Organizational Security Policy: A set of rules⁵⁷ that regulates how an organization achieves its objectives. The rules provide individuals with a reasonable ability to determine whether
- their actions either violate or comply with the security policy. Organizational security policy defines the individual's behavior in performing their missions and business functions and is
- defines the individual's behavior in performing their missions and business functions and is used for the developing processes and procedures.
 - ____

⁵⁵ This appendix discusses policy in a manner that suggests policy precedes engineering. However, policy may need to be modified to align with the capabilities of the delivered as-is system.

⁵⁶ Life cycle concepts include operation, sustainment, evolution, maintenance, training, startup, and shutdown.

⁵⁷ The rules may be captured in laws and practices.

System Security Policy: A policy that specifies the system security capability. It is the set of
restrictions and properties that specifies how a system enforces or contributes to enforcing
organizational security policy.

• **Personnel Security Policy:** A policy that defines the expectations of personnel. ⁵⁸ These include behaviors of the personnel using or sustaining the system.

Security policy goes through an iterative refinement process that decomposes an abstract statement of security policy into more specific statements of security policy. The refinement occurs in parallel with requirements allocation and decomposition. Figure C-1 illustrates security policy allocation across the organization.

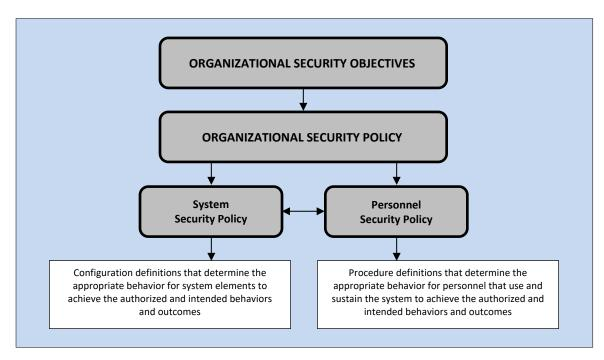


FIGURE C-1: ALLOCATION OF SECURITY POLICY RESPONSIBILITIES

C.2 SECURITY REQUIREMENTS

A requirement is a statement that translates or expresses a specific need and its associated constraints and conditions [ISO 29148]. 59 Security requirements translate or express protection needs (Section 3.7), associated constraints, and associated conditions. The constraints also reflect concerns about the system functions, system architecture, and design to ensure that they are specified in a manner that avoids and reduces susceptibilities, defects, flaws, and weaknesses (Section 3.8) and is consistent with the needs of active security functions.

Requirements can be categorized as: (1) *stakeholder requirements* that address the need to be satisfied in a design-independent manner, and (2) *system requirements* that express the specific

⁵⁸ These expectations often cover personnel actions that may expose them to negative external influences (e.g., certain social media use).

⁵⁹ General requirements and definition processes are described in sources such as [ISO 29148] and [INCOSE20].

1342

1343 1344

1345

1346

1347

1348

1349

1350

1351

solution that will be delivered (design-dependent manner). Figure C-2 illustrates the two types of requirements and their relationship to the verification and validation of the system.

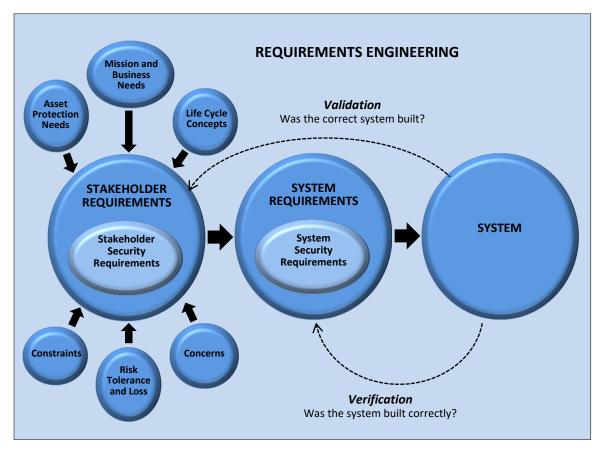


FIGURE C-2: STAKEHOLDER AND SYSTEM REQUIREMENTS

Security requirements and security-relevant constraints and conditions on other requirements are informed by various items, such as those pictured in Figure C-3.

C.2.1 Stakeholder Security Requirements

- Stakeholder security requirements are those stakeholder requirements that are security relevant. Stakeholder security requirements specify:
- The protection needed for the mission or business, data, information, processes, functions, humans, and system assets
- The roles, responsibilities, and security-relevant actions of individuals who perform and support the mission or business processes
- The interactions between the security-relevant solution elements
- The assurance that is to be obtained in the security solution
- Systems security considerations within activities and tasks such as those described in Appendices H, I, J, and K provide the security perspective to ensure that stakeholder security requirements

consistent with all other stakeholder requirements.

are included in the stakeholder requirements and that the stakeholder security requirements are

Needs View Requirements View External Laws and regulations Technology base Concept of Labor pool **Enterprise Enterprise** Operations Standards and (CONOPS **Strategies** specifications Environment Organizational Policies and procedures **Business Needs** Business Standards and **Business** Business **Business** and Requirements Requirement specifications Needs Requirements Managemen Specification **Definition Process** Mission Culture/Guidelines Security Policy Analysis · Domain technologies Objectives Operations Operational processes Stakeholder Needs Stakeholder Stakeholder **Business** Stakeholder Life Cycle Constraints Requirements Requirement and Requirements Needs Operations Concepts Requirements Modes Specification **Definition Process** Policies and rules Organizational Analysis Security Policy Mission structures System System System System System System Life Cycle Needs Requirements Requirements Requirements Requirement **Definition Process** Specification Analysis System Security Policy Subsystem Subsystem Subsystem Subsystem Subsystem Requirements Requirements Needs Subsystem **Definition Process** Analysis Specification Adapted from [INCOSE20].

FIGURE C-3: ENTITIES THAT AFFECT SECURITY REQUIREMENT DEVELOPMENT

C.2.2 System Security Requirements

System requirements specify the technical view of a system or solution that meets the specified stakeholder needs. The system requirements are a transformation of the validated stakeholder requirements. System requirements specify what the system or solution must do to satisfy the stakeholder requirements. System security requirements are those system requirements that are security relevant. These requirements define:

- The protection capabilities provided by the security solution
- The performance and behavioral characteristics exhibited by the security solution
- Assurance processes, procedures, and techniques
- Constraints on the system and the processes, methods, and tools used to realize the system
- The evidence required to determine the system security requirements have been satisfied 60

APPENDIX C PAGE 77

1360 1361

1362

1363

1364

1365

1366

1367

1368

1369

1370

1371

13721373

1358

1359

⁶⁰ Each system security requirement, like any system requirement, is expressed in a manner that makes verification possible via inspection, analysis, demonstration, testing, or other defined and achievable means [ISO 29148].

Due to the complexity of system security, system security requirements have several types and purposes including: (1) *structural security requirements* that express the passive aspects of the protection capability provided primarily by the system architecture, and (2) *functional security requirements* that express the active aspects of the protection capability provided by engineered features and devices (e.g., security mechanisms, controls, safeguards, inhibits, overrides, and countermeasures). Decomposition of the system security requirements is accomplished as part of the system requirements decomposition and is consistent with the different levels of hierarchical abstraction and forms of the system requirements.

SYSTEM STATES, POLICY, AND REQUIREMENTS

Systems operate in secure, insecure, and indeterminant states (Section 3.2). System security policy and system requirements account for these states and the state transitions, including those reflecting the design principles of <u>Protective Failure</u> and <u>Protective Recovery</u>. For example, requirements capture needs to: (1) detect insecure system states, (2) detect a transition that will result in a insecure state, (3) transition to a secure halt state, (4) recover to a reconstituted, reconfigured, or alternative secure operational mode, and (5) if necessary, continue operating in insecure or indeterminant states when other needs override protection needs.

C.3 DISTINGUISHING REQUIREMENTS, POLICY, AND MECHANISMS

The terms *requirements*, *policy*, and *mechanisms* are often used in an abstract manner that allows them to be considered as synonyms. However, when these terms are used in the context of engineering trustworthy secure systems, they are distinct in their meaning and importance to specifying, realizing, utilizing, and sustaining systems.

The security policy states the behavior that is necessary to achieve a secure condition, whereas a security mechanism is a means to achieve the necessary behavior. The distinction between security policy and security mechanism extends to differentiating security requirements from security policy. Security requirements specify the capability, behavior, and quality attributes exhibited and possessed by security mechanisms as well as constraints on each. Security policy specifies how the security mechanisms must behave in an operational context and the constraints on those behaviors. From the system standpoint, a human is a system element and may serve as a security mechanism. Therefore, the human is expected to behave as stated by relevant security policy and security requirements.

Requirements, policies, and mechanisms have an important dependency relationship. System security requirements specify the capabilities and behaviors that a security mechanism can provide. A security policy specifies the aspects that a mechanism must enforce to achieve organizational objectives. This means that a secure system cannot be achieved if the security requirements do not fully specify the minimal capability necessary to enforce the security policy. It also means that the satisfaction of requirements alone does not result in a secure system. Verification and validation activities must be done separately and coordinated to ensure the individual and combined correctness and effectiveness of the requirements and policy.

1408

1409 1410

1411

1412

1413

1414

1415

1416

1417

1418

1419

1420

1421

1422

1423

1424

Figure C-4 illustrates the significance of the consistency relationship that must be maintained across interacting security requirements, security policy, and security mechanisms.

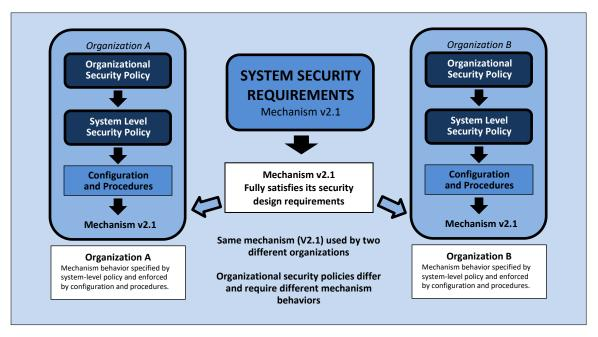


FIGURE C-4: RELATIONSHIP BETWEEN MECHANISMS AND SECURITY POLICY ENFORCEMENT

Any security mechanism that fully satisfies its system security requirements may be deemed capable of enforcing the security policy that is defined for two different organizations. Each organization will use the same mechanism and configure it to behave in a manner that enforces the rules of their organizational security policy. However, if the organizations were to switch mechanisms and keep the same configuration of the mechanism, they would achieve uncertain results (unless their security policy objectives required the exact same configuration of the mechanism). From this, the following conclusions may be drawn:

- Requirements express both the security protections to be provided by security mechanisms and the security-informed constraints to be enforced by security mechanisms.
- Security policy determines the behavior and outcomes that are deemed "secure."
- For a mechanism to be deemed secure, the mechanism's capability requirements must be consistent with security policy enforcement rules; the mechanism must satisfy the security requirements; and the mechanism must be configured to behave in a manner defined by the organizational security policy.

APPENDIX D

1425

1426

TRUSTWORTHY SECURE DESIGN

- 1427 FOUNDATIONAL CONCEPTS FOR THE TRUSTWORTHY SECURE DESIGN OF SYSTEMS
- 1428 This appendix discusses the approach and considerations for applying technical 61 elements of a
- $1429 \qquad \hbox{trustworthy secure system design. This includes the system's authorized and intended behaviors}$
- and outcomes (Section D.2), the security design order of precedence (Section D.3), and the
- functional design and trade space considerations (Section D.4).
- 1432 Trustworthiness must have a principled and effective system design. The principles (Appendix E)
- provide a sound basis for reasoning about a system and enable the demonstration of system
- trustworthiness through assurance based on relevant and credible evidence. Applying principles
- and concepts should be planned for, appropriately scoped, and revisited throughout the system
- 1436 life cycle and engineering effort. Trustworthy secure design concepts described in this appendix
- 1437 provide a balanced and integrated approach that optimally protects against asset loss.
- 1438 Other enablers for trustworthy secure design include elements such as standards, specifications,
- design patterns, security policy models, functional behaviors and interactions, security protocols,
- defined strength of mechanisms, cryptographic algorithms, known adversities, and assumptions
- of uncertainty including with adversity. Appendix F provides a more in-depth discussion of the
- 1442 concepts of trustworthiness and assurance.

TRUSTWORTHY SECURE DESIGN

Trustworthy secure design is a means to optimally provide stakeholders with the confidence that their conflicting capability needs, concerns, priorities, and constraints are satisfied.

1444

14451446

1447

1448

1449 1450

1443

D.1 DESIGN APPROACH FOR TRUSTWORTHY SYSTEMS

The design approach for engineering trustworthy secure systems is intended to establish and maintain the ability to deliver system capabilities at an acceptable level of performance⁶² while minimizing the occurrence and extent of loss. This approach provides a system structure for optimal employment of the tactical engineered features and devices.⁶³ The system design must provide the intended behaviors and outcomes, avoid the unintended behaviors and outcomes,

⁶¹ Note that human factor elements of trust are not discussed. A system may be trustworthy, but a user may not trust it. Similarly, a user may trust an untrustworthy system.

⁶² An acceptable level of performance lies between the minimum threshold of acceptability and the objective of maximum performance. This level may vary across operational or system states and modes (e.g., patrolling in clear weather versus severe weather conditions), may vary across contingency conditions (e.g., normal, degraded), and may be subject to operational priorities (e.g., search and rescue, manhunt).

⁶³ The term *tactics* refers to specific means to accomplish an action. Tactics focus on *how* to accomplish the action (e.g., using engineered features and devices to react to a threat). This contrasts with the term *strategy*, which takes a broader view and focuses on *what* to accomplish (e.g., a design approach for trustworthy secure systems) [Young14].

1452

1453

1454

1455

1456

1457

1458

1459

1461

1462

1463

1464

1465

1466

14671468

14691470

1471

1472

14731474147514761477

1478

1479

1480

prevent loss, and limit loss when it occurs. A trustworthy secure design includes a situational awareness capability and a margin⁶⁴ to account for the unknowns and uncertainty inherent in the system and its operational environment, as well as related adversity. The situational awareness capability should also enable accountability for the actions of all users and entities (i.e., audit) while detecting pending and actual failure (e.g., by crossing the threshold of the margins that have been established). The design principle of *Anomaly Detection* embodies this capability.

- The design approach includes the following elements: 65
 - Define the intended behaviors and outcomes for the system⁶⁶
- Identify the system states and conditions that reflect the intended behaviors and outcomes
- \bullet Identify the system states and conditions that potentially lead to loss in the system
 - Engineer to prevent loss to the extent practicable (preferred) and limit the loss that does occur (where, when, and to the extent necessary and practicable)
 - Iterate the above elements to address how the functions that serve to prevent or limit loss may fail due to intentional or unintentional reasons

Figure D-1 illustrates the steps in the design approach in the context of the *Systems Security Engineering Framework* described in <u>Chapter Four</u>.

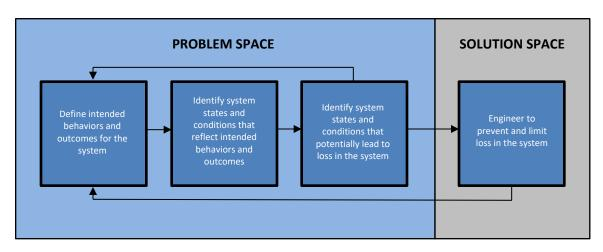


FIGURE D-1: DESIGN APPROACH IN A SYSTEMS SECURITY ENGINEERING FRAMEWORK

D.2 DESIGN FOR BEHAVIORS AND OUTCOMES

A system should deliver the required intended capability at a specified level of performance when authorized. However, a system may also deliver an unauthorized or unintended capability. The

⁶⁴ The term *margin* refers to a spare amount, measure, or degree allowed or given for contingencies or special situations. The allowances are carried to account for uncertainties and risks. Two types of margins are used in systems engineering: *design margin* and *operational margin*. See the design principle of *Loss Margins*.

⁶⁵ These steps are useful in applying a *system control* concept for any loss-relevant emergent property (e.g., safety, resilience).

⁶⁶ This flow iterates through systems engineering as the system is decomposed. Subsequent iterations would apply within the elements that comprise the system of interest (i.e., the subsystems, assemblies, and components).

design goal is to provide only authorized and intended capability, accomplished by achieving only authorized and intended behaviors and outcomes.

One cause of unintended behaviors and outcomes lies with the concept of *emergence*. Emergence refers to the behaviors and outcomes that result from how individual system elements compose to form the system. That is, the behaviors and outcomes produced by the system are not those of the individual system elements that form the system. Rather, the emergent system behaviors and outcomes, or system properties, result from the composition of multiple system elements. This composition is covered in the design principle of *Structured Decomposition and Composition* and illustrated in Figure 2.

Some emergent system properties sought are desired and productive; other emergent properties are not desired or productive. Such properties can produce unknown, unforeseen, or adverse effects. Engineering trustworthy secure systems seeks to deliver only the desired and productive emergent properties. Trustworthiness judgments are based on the expectation that the system can satisfy the stated capability needs. To achieve this, the design must address emergence at all levels of system abstraction in terms of how the system is decomposed into its constituent elements and how those system elements compose to produce the system. This is covered in the design principle of *Compositional Trustworthiness*.

SECURITY AS AN EMERGENT SYSTEM PROPERTY

The objective of security as an emergent system property is to achieve *only* the authorized and intended system behaviors and outcomes. This requires a fundamental understanding of how individual system elements are composed into the system as a whole. Systems are designed from that basis of understanding to limit the emergent behaviors and outcomes that are not specified (including desired unspecified and undesired unspecified behaviors and outcomes).

Both *proactive* and *reactive* aspects are considered in an integrated, comprehensive engineering approach. These mutually reinforcing aspects provide the protection needed to achieve only the authorized and intended behaviors and outcomes. The proactive aspect results in system features and system actions taken to prevent and limit loss before the loss occurs, while the reactive aspect results in system actions to limit loss and its effects once a loss has occurred.

The proactive aspect recognizes the conditions where loss may occur and addresses the scenarios before loss occurs (i.e., what can happen). If the loss does occur, the results are limited due to system features and actions taken in advance. The proactive aspect is independent of any specific knowledge of attacks and attacker objectives, instead focusing on what is possible in the system's life cycle. The reactive aspect recognizes the limits of certainty about what can happen, and that new, unanticipated, and otherwise unforeseen adverse consequences will occur despite the proactive planning and instituting of means and methods to control loss and the extent of its consequences. The reactive aspect promotes informed operational decision-making after the system is in use and a loss condition occurs, proactively giving operations the ability to address the loss condition and handle the loss. The reactive aspect complements the proactive aspect by providing an informed basis and means for an external entity (e.g., a human operator or system)

APPENDIX D PAGE 82

to act when failures occur. Essentially, the reactive aspect is a proactive engineering activity about providing a reactive capability.

An effective design will optimize protection against loss to the extent practical, while recognizing that losses will occur irrespective of the protections put in place. Optimization decisions across proactive and reactive approaches must consider assets, stakeholders, concerns, and objectives. Achieving a proper mix requires establishing security objectives and conducting requirements elicitation and analysis to unambiguously and clearly ascertain the scope of security in terms of addressing failure and the associated consequences in its proactive and reactive aspects. Figure D-2 illustrates a balanced design strategy.

1535 1536

1526

1527

1528

1529

1530

1531

1532

1533

1534

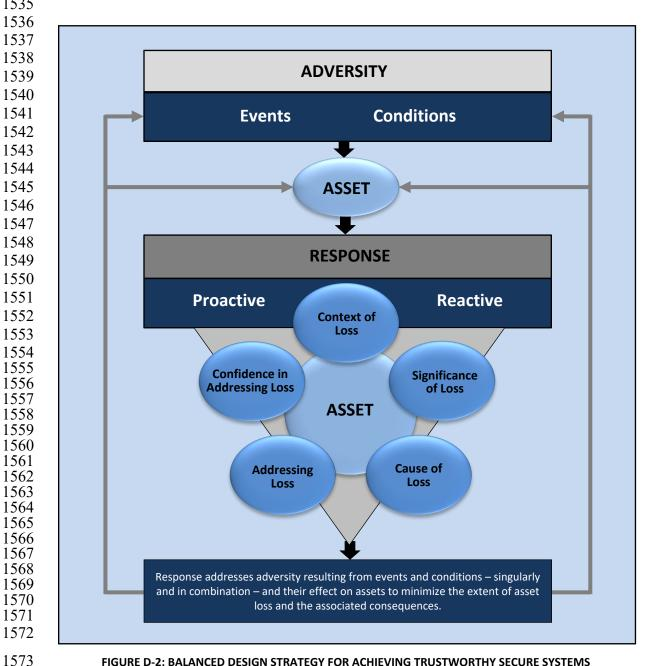


FIGURE D-2: BALANCED DESIGN STRATEGY FOR ACHIEVING TRUSTWORTHY SECURE SYSTEMS

D.3 SECURITY DESIGN ORDER OF PRECEDENCE

The security design order of precedence (SecDOP)⁶⁷ is a design approach with the objective of minimizing the design basis for loss potential. SecDOP emphasizes the use of architectural features to provide the structure for implementing engineered features and devices. Using a principled and assured engineering approach, the SecDOP eliminates susceptibility, hazard, and vulnerability to the extent practicable, thereby eliminating the associated risk. For those cases in which susceptibility, hazard, or vulnerability cannot be eliminated, the SecDOP reduces the loss potential (e.g., occurrence, impact) to the lowest acceptable level within the constraints of cost, schedule, and performance. The SecDOP approach applies design options in order of decreasing effectiveness, thus enabling a maximized return on investment.

The SecDOP options are:

1. Eliminate the potential for loss through design selection.

Susceptibility, hazard, and vulnerability are eliminated by selecting a design or material alternative that completely removes susceptibility, hazard, and vulnerability and thus prevents loss.

Example: The design selected for a system function of interest minimizes the number of interfaces to other systems (i.e., external interfaces) and the number of internal interfaces. The minimization of interfaces (both external and internal) is determined considering the interface needs of all system functions and results in an across-the-board optimization that does not overly constrain the design for the system function of interest. That is, the design results in less susceptibility, hazard, and vulnerability than a design that incorporates additional and unnecessary internal and external interfaces.

Note: The design selection to control loss is accomplished to accommodate the need for mechanisms that provide mediated access and trusted communication as these engineered features and devices are necessary for a secure system.

2. Reduce the potential for loss through design alteration.

If adopting an alternative design or material to eliminate susceptibility, hazard, and vulnerability is not feasible, consider design changes or material selection that would reduce the frequency, potential, severity, and/or extent of loss caused by the susceptibility, hazard, or vulnerability.

Example: The selected design for the system function of interest has susceptibility, hazard, and vulnerability due to the system-level design trades made to satisfy the requirements for all system functions, emergence, and the limits of certainty. In response to these conditions, the design might consider functional domains, defense-in-depth layering, redundancy, and other approaches to further reduce susceptibility, hazard, and vulnerability.

Note: The design alteration to control loss is accomplished to accommodate the need for mechanisms that provide mediated access and trusted communication, as these engineered features and devices are necessary for a secure system.

⁶⁷ The security design order of precedence is inspired by the System Safety Design Order of Precedence, an optimized design approach for system safety described in [MILSTD-882E].

3. Incorporate engineered features or devices to control the potential for loss.

If preventing, limiting, or reducing the potential for loss through design alteration and material selection is not feasible or adequate, employ engineered features and devices to control loss associated with susceptibility, hazard, and vulnerability. In general, engineered features actively disrupt the loss scenario sequence and interactions, and devices reduce the potential, severity, and extent of loss.

Two general types of engineered features and devices employed to address the potential for loss associated with the *system function of interest* are:

- Mandatory security features and devices: Mandatory security features and devices are those that apply foundational security principles for the interfaces. For example, each interface must have mediated access to control access to and use of the capability and data provided by the interface.
- Function-specific features and devices: Function-specific security features and devices protect against a loss associated with the design's ability to meet functional requirements and performance parameters. Engineered features such as redundant data and control flows and redundant system elements can supplement the design selection to achieve the required protection. The system may also have engineered features that enable external entities to intervene into the system to address the potential, severity, or extent of loss.

4. Provide visibility and feedback to external entities.

If design alteration, material selection, and engineered features and devices are not feasible or do not adequately lower the frequency, potential, severity, or extent of loss caused by the susceptibility, hazard, or vulnerability, employ engineered detection and feedback systems and warning devices to alert external entities to the presence of a susceptible, hazardous, or vulnerable condition; the occurrence of an event that will lead to a loss; or an actual loss event. External entities include operational personnel, monitoring systems, or other systems capable of responding.

Example: Anomaly detection features can be used to provide situational awareness data and warnings to system users.

Note: The visibility provided is not of value if the external entities are not able to respond appropriately. For example, personnel should have proper training and standard operating procedures for loss.

5. Incorporate signage, procedures, training, and proper equipment.

Incorporate procedures, training, signage, and proper equipment where design alternatives, design changes, and engineered features and devices are not feasible and warning devices cannot adequately lessen the potential, severity, or extent of loss caused by the hazard, susceptibility, or vulnerability. Procedures and training include proper warnings and cautions and may prescribe the use of equipment. For critical losses, the use of signage, procedures, training, and equipment as the only means to reduce the potential, severity, or extent of loss should be avoided.

1652 Example: Procedures and training address proper use of the system function of interest, as well as the use of mediated access functions, redundant capabilities, and warning systems, including all relevant cautions and warnings.

ON USING SECURITY CONTROLS

[Snyder15] postulates that "poor systems security engineering is very difficult to mitigate by overlaying security controls, whereas security controls overlaid on a sound, secure design can be quite effective."

The Security Design Order of Precedence as part of systems security engineering practice, frames a proper integration of technical controls (SecDOP #3) and operational controls (SecDOP #5).

D.4 FUNCTIONAL DESIGN CONSIDERATIONS

This section describes the functional design considerations for trustworthy secure systems. These considerations include: (1) assured functions that provide control enforcement, control decision, and control infrastructure, (2) design criteria for mechanisms, (3) security function failure analysis, (4) situational awareness, and (5) trade space considerations.

D.4.1 Roles for Security-Relevant Control

All functions have the potential to influence behaviors and outcomes beyond themselves and their host system elements and are relevant to security.⁶⁸ However, some functions are specific to the security capabilities of the system, such as supporting enterprise audit capabilities. A key set that contributes to these capabilities is the *protection control* function.

Protection control functions enforce or contribute to the *control* of or otherwise directly influence system or system element behaviors and outcomes. These functions may be characterized and analyzed by using the following designations:

- **Protection Control Decision Functions:** These functions make authorization decisions or take other actions for protection control enforcement functions. For example, a function that decides to grant or deny access to a resource based on a request (e.g., from a protection control enforcement function).
- **Protection Control Enforcement Functions:** These functions enforce a constraint to ensure that the system or system element exhibits only authorized and intended behaviors or outcomes. For example, a protection control enforcement function enforces a decision to grant or deny access to a resource.
- Protection Control Infrastructure Functions: These functions support and help protection
 control enforcement and control decision functions fulfill their purposes. The functions also
 provide data or services or perform operations upon which protection control enforcement
 and decision functions depend. For example, a protection control infrastructure function
 includes secure storage, secure communication, and anomaly detection mechanisms.

APPENDIX D PAGE 86

⁶⁸ Historically, the term *security relevance* has been used in secure system design and evaluation to differentiate the role of system functions that either singularly or in combination, exhibit a behavior, produce an outcome, or provide a capability to enforce authorized and intended system behaviors or outcomes. However, from the security perspective (Section 3.8) and the possibility of loss due to weaknesses and defects in any system function, all functions have loss-related concerns and, thus, protection concerns.

Other functions, including control functions for other purposes besides protection, can potentially adversely affect the correct operation of the protection control functions. For the purposes of secure design and evaluation, the functions are designated *other system functions*. Ideally, these functions should be non-interfering. This non-interference objective may be achieved through assurance with constraints on the requirements, architecture, design, and use of these functions.

System functions can be mapped to one or more protection control decisions, protection control enforcement, protection control infrastructure, or other for the purpose of secure design and evaluation. The distinction guides and informs a principled design to limit interference among functions with confidence. Such confidence can be achieved by employing <u>Trustworthy System Control</u>, applying the design criteria described in Section D.4.2, and optimally placing a function in the system architecture to limit the side effects and interactions that may interfere with the protection control functions.

System analyses can determine the extent to which functions may interfere with other functions, including identifying any uncertainty that impacts confidence and needed actions for assurance. For example, to satisfy a size or form-factor constraint, a system function may occupy the same privilege domain as control enforcement, control decision, or control infrastructure functions, thereby elevating the privilege of that system function. If the size or form-factor constraint does not exist, it would be prudent to allocate that system function elsewhere to avoid giving the function elevated privilege. This would increase the assurance that the enforcement, decision, and infrastructure functions are isolated from the other parts of the system and would not be adversely impacted by their behavior or provide an avenue for attack.

D.4.2 Essential Design Criteria for Mechanisms

To effectively achieve the objectives of trustworthy secure design, mechanisms (i.e., engineered features and devices) must satisfy four essential design criteria. They must be non-bypassable, evaluatable, always invoked, and tamper-proof [Uchenick05]. Generally, a design for any control function that provides protection should adhere to these criteria. ⁶⁹ Table D-1 briefly describes the essential design criteria.

TABLE D-1: ESSENTIAL DESIGN CRITERIA FOR MECHANISMS

ESSENTIAL DESIGN CRITERIA	DESCRIPTION
NON-BYPASSABLE	The mechanism must not be circumventable.
EVALUATABLE	The mechanism must be sufficiently small and simple enough to be assessed to produce adequate confidence in the protection provided, the constraint (or control objective) enforced, and the correct implementation of the mechanism. The assessment includes the analysis and testing needed.
ALWAYS INVOLKED	The protection provided by a mechanism or feature that is not always invoked is not continuous and therefore, a loss may occur while the mechanism or feature is suspended or turned off.

⁶⁹ The argument that any control function should be non-bypassable, evaluatable, always invoked, and tamper-proof follows from an in-depth examination of Systems Theoretic Process Analysis (STPA) as described in [Leveson11], specifically the discussions on why controls may fail and how to address failure.

ESSENTIAL DESIGN CRITERIA	DESCRIPTION
TAMPER-PROOF	The mechanism or feature and the data that the mechanism or feature depends on cannot be modified in an unauthorized manner.

The design criteria described above are based on the *generalized reference monitor concept*. The reference monitor concept⁷⁰ is an abstract model of the necessary and sufficient properties that must be achieved by any mechanism that performs an access mediation control function [Levin07] [Anderson72]. The reference monitor concept is a foundational access control concept for assured system design. It is defined as a trustworthy abstract machine that mediates all accesses to objects by subjects [TCSEC85]. As a concept for an abstract machine, the reference monitor does not address any specific implementation. A reference validation mechanism, which includes a combination of hardware and software, realizes the reference monitor concept to provide the access mediation foundation for a trustworthy secure system.

The generalized reference monitor concept and the four essential design criteria can be used effectively as the design basis for individual system elements, collections of elements, networks, and systems where intentional and unintentional adversity can prevent the realization of a loss control objective. The reference monitor concept also drives the need for rigor in engineering activities commensurate with the trust to be placed in the system or its constituent system elements. The concept describes an abstract model of the necessary properties that must be realized by any mechanism that claims to achieve a constraint or set of constraints and the basis for determining the extent to which the properties are satisfied. A mechanism that achieves successful constraint has two parts: (1) a means to decide whether to constrain or not constrain; and (2) the enforcement of the decision. Enforcement of the decision must sufficiently:

- Enforce constraints to achieve only the authorized and intended system behaviors and outcomes
- Provide self-protection against targeted attacks on the mechanism enforcing the decision (including applying the essential design criteria)
- Be absent of self-induced emergent, erroneous, unsafe, and non-assured control actions
- The protection characteristics for mechanisms must account for but not be dependent on having detailed knowledge of the capability, means, and methods of an adversary.

D.4.3 Security Function Failure Analysis

The design principle of <u>Protective Failure</u> states that a failure of a particular system element should neither result in an unacceptable loss nor invoke another loss scenario. The failure of a security function is of special concern, given the need for security functions to always be invoked and operating correctly. Consequently, failure analyses must be performed during system design

⁷⁰ The reference monitor concept is described in the <u>Trustworthy System Control</u> principle in <u>Appendix E</u>.

⁷¹ Conceptually, the reference monitor concept can be extended to any control function that is to enforce a system constraint [MITRE21].

to determine the impacts of function failure on the system capabilities, including the protection capability relative to the resulting consequences of such failure and the needed assurance of the protection capability.

Failure analyses consider the assets that may be impacted by security function failure and the associated loss consequences. Failure analyses also consider the function allocation to system elements and the way the system function and element combination interacts with other system function and element combinations, independent of specific events and conditions that might lead to the failure. The principles for trustworthy secure design in Appendix E serve to guide and inform the analyses.

The outcomes of the security function failure analyses also drive assurance levels and objectives, as well as the fidelity and rigor of architecture, design, and implementation methods employed to achieve those objectives. Assurance considerations are discussed in Appendix F.

1756

1747

1748

1749

1750

1751

1752

1753

1754

1755

THE SCIENCE BEHIND THE SECURITY

"Each of these [design] requirements [for mechanisms] is significant, for without them, the mechanism cannot be considered secure. The [need to be tamper-proof] is obvious, since if the reference validation mechanism can be tampered with, its validity is destroyed, as is any hope of achieving security through it. The [third] requirement of always invoking the reference validation mechanism simply states that if the reference validation is (or must be) suspended for some group of programs, then those programs must be considered part of the security apparatus and be [tamper-proof and evaluatable]. The [evaluatable] requirement is equally important. It states that because the reference validation mechanism is the security mechanism in the system, it must be possible to ascertain that it works correctly in all cases and is always invoked. If this cannot be achieved, then there is no way to know that the reference validation correctly takes place in all cases, and therefore there is no basis for certifying a system as secure."

-- James P. Anderson
The Anderson Report [Anderson72]

1757 1758

1759

1762

1763

1764

1765

1766

1767

D.4.4 Situational Awareness

Situational awareness is a foundational security *means* objective. That is, to achieve other security objectives, situational awareness is necessary and must be accounted for in design. For example:

- Mediating access requires situational awareness, including when rules for granting access involve conditions about the system and other recent access
- Ensuring intended behaviors and outcomes and preventing or limiting unintended behaviors and outcomes requires situational awareness
- Preventing and limiting loss is informed by comprehensive information about system states and conditions (*Anomaly Detection*).

Situational awareness requires the ability to accurately detect, capture, record, and analyze the needed characteristics and details of the system's behaviors and actions at a frequency and with the granularity necessary to act and/or inform external entities for subsequent action to be

taken. ⁷² False positives and false negatives (e.g., "blind spots" [Saleh14]) are to be avoided to the extent practicable.

Given the potential consequences due to compromises of situational awareness capabilities and wrongful attribution, the mechanisms used must meet the essential design criteria (Section D.4.2) with the appropriate rigor. The system audit logs and other system records often need stringent protection, such as using <u>Distributed Privilege</u> for access and storing the logs and records in a separate subsystem (<u>Domain Separation</u>).

D.4.5 Trade Space Considerations

System design involves trade space decisions. These decisions may be informed by criticality or priority of an asset, costs, and benefits of an approach. Decision-making about protecting assets include determining the criticality (e.g., assessing the positive effect in achieving objectives and the negative effect for any loss associated with the asset) and priority (i.e., relative ranking of equally critical assets) of each asset. The criticality and priority based on *valuation* are used in investment decisions on the type, rigor, and expected effectiveness of protection.

The *costs* associated with a trustworthy secure design approach include the cost to acquire, develop, integrate, operate, and sustain the security features; the cost of the security features and functions in terms of their system performance impact; the cost of security services used by the system; the cost of developing and managing life cycle documentation and training; and the cost of obtaining and maintaining the target level of assurance.

The cost of analysis to substantiate the trustworthiness claims of certain design choices is also an important trade space factor. Given two equally effective design options, the more attractive of the two options may be the one that has a lower relative cost to obtain the assurance needed to demonstrate satisfaction of trustworthiness claims. In all cases, the cost of system security must be assessed at the system level and consider trustworthiness objectives and the cost that is driven by the assurance activities necessary to achieve the trustworthiness objectives. Trustworthiness design principles such as <u>Commensurate Rigor</u> and <u>Commensurate Trustworthiness</u> inform the trade space analysis.

The benefits derived from a trustworthy secure design approach are determined by its effectiveness in providing the required protection capability, the trustworthiness that can be placed on it, and the loss potential associated with it, given the value, criticality, exposure, and importance of the assets protected. An *optimal balance* between cost and benefit may be realized through the use of a less costly combination of engineering activities and system features and functions rather than the use of a single cost-prohibitive activity or security feature or function. Moreover, an adverse performance impact may preclude some security options.

⁷² Common organizational actions include: (1) responses to security-relevant anomalies, such as remedial training for users or replacing the right system component responsible for undesired system behaviors; and (2) audits of system activities, including assessing for suspicious patterns of access that indicate insider threats and to satisfy accountability regulations such as those required of financial institutions.

CONSERVATION OF RISK

"The law of conservation of energy states that energy can neither be created nor destroyed, only change in form. This law has many important implications in engineering, including implying the impossibility of creating a perpetual motion machine ... There is a parallel pseudo-principle that is often offered in a half-joking maxim – risk can neither be created nor destroyed, only moved around. It is not universally true [but] it is worthwhile considering the pseudo-principle because often, a change to a design often does end up 'squeezing the risk balloon,' only to discover that the risk appears elsewhere, perhaps in an unexpected place in the system, which could cause the defended system to be less secure than the engineering intended."

-- O. Sami Saydjari

Engineering Trustworthy Systems [Saydjari18]

1809

1810 APPENDIX E

PRINCIPLES FOR TRUSTWORTHY SECURE DESIGN

FOUNDATIONS FOR ENGINEERING TRUSTWORTHY SECURE SYSTEMS⁷³

This section describes the foundational principles that serve as the foundation for engineering trustworthy secure systems. The principles for trustworthy secure design provide a basis for reasoning about a system. As reasoning tools, the inherent suitability of the principles in a particular situation will depend on the judgment of the practitioner. Engineering judgment must be exercised when applying the principles for trustworthy secure systems. The principles should not be applied as "rules" to be complied with, nor should they be prioritized, sequenced, or ordered for prescriptive application, or used individually or in groups as a basis for making judgments of conformance. Principles are subject to various priorities and constraints that may restrict or preclude their application. These principles may conflict with other principles and that conflict must be understood. In practice, the principles can be satisfied or implemented in various and often equally effective ways. Throughout the system life cycle, the use of specific principles may change in response to changes and variances in requirements, architecture and design, and risk acceptability. Therefore, their application should be planned for, appropriately scoped, and revisited throughout the system life cycle and engineering effort.

KEY SECURITY OBJECTIVE

An important objective for security is the reduction in uncertainty regarding the occurrence and effects of adverse events. Reducing the uncertainty of adverse events is achieved by eliminating hazards, susceptibility, and vulnerability to the extent possible. Where elimination cannot occur, their effects are controlled to the extent possible. Applying the design principles for trustworthy secure systems is a means to achieve the elimination and control of the hazards, susceptibility, and vulnerability that lead to adverse events [MITRE21].

The principles for trustworthy secure design are representative of the practices of the safety, security, reliability, survivability, and resilience communities as well as the specialty engineering disciplines associated with those communities. Collectively, the goals of these practices represent the "end objectives" that the system must satisfy for trustworthy control of adverse effects. The principles are grounded in research, development, and application experience starting with the early incorporation of mechanisms into trusted operating systems to today's components, environments, and systems and are expected to remain universally applicable for new emerging and maturing approaches. The concepts and theorems from the disciplines of computer science, computer engineering, systems engineering, control systems, fault/failure tolerance, software

⁷³ NIST acknowledges the significant contributions of the Naval Postgraduate School Center for Information Systems Security Studies and Research and The MITRE Corporation in providing content for this appendix. The content was informed by the research reports of the principal investigators from those organizations [Levin07] [MITRE21].

⁷⁴ Engineering judgment considerations for the application of the principles for trustworthy secure systems is described in [MITRE21].

engineering, and mathematics – as employed across the communities and specialties – constitute the means to achieve the end objectives. ⁷⁵ The principles for trustworthy secure design are listed in Table E-1.

TABLE E-1: PRINCIPLES FOR TRUSTWORTHY SECURE DESIGN

PRINCIPLES FOR TRUSTWORTHY SECURE DESIGN				
Anomaly Detection	Least Privilege			
Clear Abstractions	Least Sharing			
Commensurate Protection	Loss Margins			
Commensurate Response	Mediated Access			
Commensurate Rigor	Minimize Detectability			
Commensurate Trustworthiness	Minimal Trusted Elements			
Compositional Trustworthiness	Protective Failure			
Continuous Protection	Protective Recovery			
Defense In Depth	Redundancy			
Distributed Privilege	Protective Defaults			
Diversity (Dynamicity)	Reduced Complexity			
Domain Separation	Self-Reliant Trustworthiness			
Hierarchical Protection	Structured Composition and Decomposition			
Least Functionality	Substantiated Trustworthiness			
Least Persistence	Trustworthy System Control			

E.1 CLEAR ABSTRACTIONS

PRINCIPLE: The abstractions used to characterize the system are simple, well-defined, accurate, precise, necessary, and sufficient.

Note: Abstractions can help manage the complexity of the system [ISO 24765]. Clarity in the abstract representations of the system facilitates an accurate understanding of the system and how the system functions to deliver the required capability. Clear abstractions also reduce the potential for misunderstanding or misinterpretation of what is represented by the abstraction. Applying the principle of clear abstractions means that a system has simple, well-defined interfaces and functions that provide a consistent and intuitive view of the data and how it is managed. The elegance (e.g., accuracy, precision, simplicity, necessity, sufficiency) of the system interfaces – combined with a precise definition of the functional behavior of the interfaces – promotes ease of analysis, inspection, and testing, as well as the correct and secure use of the system. Examples that reflect the application of this principle include avoidance of redundant, unused interfaces; information hiding;⁷⁶ and avoidance of semantic overloading of interfaces or

⁷⁵ For example, trustworthiness requires mechanisms be evaluatable (<u>Section D.4.2</u>). Consequently, many principles deal with reducing and managing complexity and creating systems that can be more easily evaluated. See [<u>Sheard18</u>] for discussions on how systems may be too complex to be analyzed for adequate assurance.

⁷⁶ The term *information hiding*, also called representation-independent programming, is a design discipline to ensure that the internal representation of information in one system component is not visible to another system component invoking or calling the first component, such that the published abstraction is not influenced by how the data may be managed internally.

- their parameters (e.g., not using one function to provide different functionality, depending on
- 1859 how it is used).
- 1860 It is important to ensure that the proper rigor is applied in the development of system abstractions
- during design. Clarity in the abstract representation of the system requires the use of well-defined
- syntax and semantics with elaboration as needed to ensure the representations are well-defined,
- precise, necessary, and sufficient. Clear abstractions promote confidence in analysis, verification,
- and the correct use of the system. Abstractions can be achieved using models, including Systems
- 1865 Modeling Languages.
- 1866 **REFERENCES:** [ISO 24765]; [Schroeder77]; [Neumann04]; [Levin07].

1867 E.2 COMMENSURATE RIGOR

- 1868 PRINCIPLE: The rigor associated with the conduct of an engineering activity provides the
- confidence required to address the most significant adverse effect that can occur.
- 1870 *Note:* Rigor determines the scope, depth, and detail of an engineering activity. Rigor is a means
- to provide confidence in the results of a completed engineering activity. Generally, an increase in
- rigor translates into an increase in confidence in the results of the activity. Further, increased
- confidence reduces the uncertainty that can also reduce risk or provide a better understanding of
- 1874 what to address to achieve risk reduction. The relationship between rigor and the criticality of
- 1875 data and information used to make decisions is recognized by systems analysis practice [ISO]
- 1876 **15288**].

1887

- 1877 The principle of commensurate rigor helps to ensure that the concept of rigor is included as an
- 1878 equal factor in the trade space of capability, adverse effect, cost, and schedule in the planning
- and conduct of engineering activities, method and tool selection, and personnel selection. An
- 1880 increase in rigor may translate into an increase in the cost of personnel, methods, and tools
- 1881 required to complete rigorous engineering activities or an increase in schedule to accomplish the
- activities with the expected rigor. Any increased cost that may occur can be justified by acquiring
- confidence about system performance to limit loss while also addressing the system's ability to
- deliver the capability. Therefore, the rigor associated with an engineering activity should be
- commensurate to the significance of the most adverse effect associated with the activity.
- 1886 **REFERENCES:** [ISO 15288]; [Neumann04].

E.3 COMMENSURATE TRUSTWORTHINESS

- 1888 **PRINCIPLE:** A system element is trustworthy to a level commensurate with the most significant
- adverse effect that results from a failure of that element.
- 1890 Note: A trusted element continuously exhibits properties of trust during the time that it is
- 1891 depended upon by other system elements. The degree of trustworthiness needed for a trusted
- element is determined by those entities that depend on the element. Some basis is required to
- support decisions about trust and trustworthiness. The basis includes expressing the trust that is
- to be placed in a system element, expressing the trustworthiness that is exhibited by the element,
- and comparing the trustworthiness of different system elements. This principle is particularly
- relevant when considering systems and elements with complex chains of trust dependencies.
- 1897 **REFERENCES:** [Schroeder77]; [Neumann04].

1901

1902

1903

1904

1905

1906

1907

1908

1909

1910

1911

1912

1914

1930

E.4 COMPOSITIONAL TRUSTWORTHINESS

1899 **PRINCIPLE:** The system design is trustworthy for each aggregate composition of interacting system 1900 elements.

Note: The trustworthiness of an aggregate of composed system elements cannot be assumed based on the trustworthiness assertions of each individual element in the aggregate. Further, the trustworthiness of an aggregate of composed trustworthy system elements cannot be assumed to be equal to the trustworthiness of the least trustworthy element in the aggregate. By definition, a system is a combination of interacting system elements. Each system function results from the emergent behavior of a composed set of system elements. Similarly, the trustworthiness of a composed set of system elements is an emergent property of the composition. Therefore, the trustworthiness of the composed set of system elements (i.e., aggregate) for a given system function must be determined by treating the aggregate as a single discrete element. The compositional trustworthiness principle addresses how an argument can be made for system-level trustworthiness given how the constituent elements of the system compose to form the system and do so by adhering to the composition principles.

1913 **REFERENCES:** [ISO 15288]; [Neumann00]; [Neumann04]; [Leveson11].

E.5 HIERARCHICAL PROTECTION

- 1915 **PRINCIPLE:** A system element need not be protected from more trustworthy elements.
- 1916 Note: Hierarchical protection is a simplifying assumption for trade decisions to help determine
- where emphasis is placed in providing protection and the extent of the protection effectiveness.
- 1918 The simplifying assumption introduces susceptibilities to system elements that are dependent on
- more trustworthy elements. The assumption relies on validated trust assertions about the more
- $1920 \qquad \text{trustworthy element and acceptable uncertainty associated with behavior outside of the scope of} \\$
- the validated trust assertions. For example, systems may include a human element, which is often
- the more trustworthy element. The assertions of the trusted human are violated for the malicious
- 1923 insider threat. The extent to which any element is considered trustworthy has limits, and beyond
- those limits, the element should not be assumed to remain trustworthy. In the degenerate case
- of the most trustworthy system element, it must protect itself from all other elements. For
- example, if an operating system kernel is deemed the most trustworthy component in a system,
- 1927 then it must protect itself from the less trustworthy applications it supports. However, the
- applications do not need to protect themselves from the operating system kernel.
- 1929 **REFERENCES:** [Neumann04]; [Smith12]

E.6 MINIMAL TRUSTED ELEMENTS

- 1931 **PRINCIPLE:** A system has as few trusted system elements as practicable.
- 1932 Note: Minimizing trusted system elements is a cost-benefit trade space consideration employed
- for the functional allocation of trust within the system. The need for trust is tied to the function
- provided by a system element, and that need is independent of any distribution of trust across
- multiple elements in the architecture. The trade decision is, therefore, how best to allocate trust
- 1936 to system elements given the functions they provide and how the elements are best distributed
- throughout the architecture where distribution is a justified need. Minimizing trusted system
- 1938 elements is one consideration in making that decision.

- 1939 Trusted elements are generally costlier to construct due to increased rigor in engineering
- 1940 processes and activities. They also require more analysis to qualify their trustworthiness.
- 1941 Minimizing the number of trusted system elements reduces the cost of analysis (i.e., decreases
- the size, scope, and complexity of the analysis). When the minimization of trusted system
- 1943 elements considers the principle of $\underline{\textit{Commensurate Protection}}$, the cost-effectiveness of the
- analysis is also ensured (i.e., cost of the analysis is justified by the extent of trust required).
- Historically, the analysis of interactions between trusted system elements and untrusted system
- elements is one of the most important aspects of the trust-based verification of system security
- performance. If these interactions are unnecessarily complex, the security of the system will also
- be more difficult to ascertain than one whose internal trust relationships are simple and elegantly
- 1949 constructed. In general, fewer trusted components will result in fewer internal trust relationships
- and a simpler system.

1951 **REFERENCES:** [Schroeder77]; [Neumann04]; [Smith12]; [Saltzer09].

E.7 REDUCED COMPLEXITY

- 1953 **PRINCIPLE:** The system design is as simple as practicable.
- 1954 Note: Many engineered systems are complex. Complexity can be found in the system structure,
- interfaces, dependencies, data and control flows, and the system's interaction with its external
- environment. Some degree of complexity in the system design is inherent, unavoidable, and must
- be accepted. The objective is to ensure that the design reflects the extent to which complexity
- can be reasonably minimized (i.e., avoid unnecessary complexity). Simplicity in the system design
- reduces complexity, allows for increased confidence in the ability to understand the design, and
- is less prone to error. A simpler design is less prone to erroneous interpretation during system
- analysis, system implementation, and system verification [Moller08]. Reduced complexity
- contributes to confidence in the technical understanding of the design, enabling more informed
- 1963 trade decisions. It also facilitates the identification of vulnerabilities and the verification of the
- 1964 correctness and completeness of system security functions.
- 1965 Complexity is impacted by how the system is decomposed into constituent elements, aggregates
- of elements (e.g., subsystems, assemblies), and the composition of those elements to comprise
- 1967 the system. Identifying and assessing loss scenarios, susceptibilities, and vulnerabilities is made
- more difficult by complexity. Thus, reducing complexity helps to facilitate the identification and
- assessment of loss scenarios, hazards, susceptibility, and vulnerability to all forms of adversity.
- 1970 Finally, any conclusion about the correctness, completeness, and existence of vulnerabilities in
- 1971 systems or system elements can be reached with a higher degree of assurance in contrast to
- 1972 conclusions reached in situations where the system design is inherently more complex. The
- 1973 principle of reduced complexity may also be referred to as the principle of simplification or least
- 1974 common mechanism.
- 1975 **REFERENCES:** [Saltzer75]; [Neumann04]; [Jackson13]; [Saleh14]; [Moller08].

1976 E.8 SELF-RELIANT TRUSTWORTHINESS

- 1977 **PRINCIPLE**: The trustworthiness of a system element is achieved with minimal dependence on
- 1978 other elements.
- 1979 Note: In the ideal case, the trustworthiness of a system element occurs when the claim of
- 1980 trustworthiness is not dependent on protection from another system element. If an element is

dependent on other elements to satisfy its trustworthiness claims, then that element's trustworthiness is susceptible to any loss or degradation of the protection capability provided by the other element. The considerations for the extent to which a system element exhibits self-reliant trustworthiness include:

- 1985 The trustworthiness objective for the capability
 - The trustworthiness of the system element in providing the capability
- The extent to which the capability provided by a system element is dependent on another element
- The extent to which the trustworthiness associated with a capability is dependent on another system element

An argument for self-reliant trustworthiness can be applied at the discrete system element level, at the level of an aggregate of elements, at the system level, or at the system of systems level. In all cases, the distinction between the capability provided and the trustworthiness responsibility for that capability must be preserved (e.g., self-reliant trustworthiness cannot be claimed if the protection assertions for trust are allocated to and therefore dependent on some other entity). Similarly, when a system capability is distributed across multiple system elements, self-reliant trustworthiness requires that the trust expectations for the capability are properly allocated across the elements that comprise the distributed capability.

The judgment that a system element is self-reliantly trustworthy is based on the element's ability to satisfy a specific set of requirements and associated assumptions. An element that is self-reliantly trustworthy for one set of requirements and assumptions is not necessarily self-reliantly trustworthy for other sets of requirements and assumptions. Any change in the requirement, the satisfaction of the requirement, or in the assumptions associated with the requirement requires reassessment to determine that the element remains self-reliantly trustworthy.

REFERENCES: [Neumann04].

<u>-----</u>

"System components [elements] are self-protective. System componentry is augmented, upgraded, and replaced over time by methods and personnel that cannot be unequivocally trusted."

-- An Objective of the Security in the Future of Systems Engineering [FUSE21]

E.9 STRUCTURED DECOMPOSITION AND COMPOSITION

PRINCIPLE: System complexity is managed through the structured decomposition of the system and the structured composition of the constituent elements to deliver the required capability.

Note: The structured decomposition of the system and the subsequent composition of the system elements are guided and informed by the concepts of modularity, layering, and partially ordered dependencies. Modularity is the system design technique to "divide and conquer" – that is, subdivide the system into smaller, well-defined cohesive components and assemblies that are referred to as modules. Modularity serves to isolate functions and data structures into well-defined logical units. Modular decomposition can include the allocation of policies to systems in

a network, the allocation of system policies to layers, the separation of system applications into processes with distinct address spaces, and the separation of processes into subjects with distinct privileges based on hardware-supported privilege domains. Modular design may also extend to consider trust, trustworthiness, privilege, and policy.

Layering is the grouping of modules into a relational structure with well-defined interfaces, function, data, and control flow so that the dependencies graph among layers is linearly or partially ordered such that higher layers are dependent only on lower layers [Neumann04]. Partially ordered dependencies among modules (e.g., if module A depends on module B, then module B cannot depend on module A) and system layering contribute significantly to system design simplicity and coherence. While a partial ordering of all functions and processes may not be possible, the inherent problems of circularity can be more easily managed if the circular dependencies are constrained to occur within layers and minimized within each layer. Partially ordered dependencies also facilitate system testing and analysis and enable a strong form of loose coupling (i.e., minimizing interdependencies among modules).

Modularity and layering are effective in managing the complexity of the composed system. They provide the means to decompose the system into discrete and aggregate elements to better comprehend the system in terms of its structure, flows, relationships, and how the system delivers the required capability. The structured composition of the constituent elements must also adhere to the principle of *Compositional Trustworthiness* to provide a basis to support claims about how the system is composed based on the application of modularity, layering, and partially ordered dependencies to achieve authorized and intended behaviors and outcomes.

REFERENCES: [Saltzer75]; [Schroeder77]; [Neumann04]; [Simovici08]; [Adcock20].

E.10 SUBSTANTIATED TRUSTWORTHINESS

PRINCIPLE: System trustworthiness judgments are based on evidence that demonstrates the criteria for trustworthiness have been satisfied.

Note: Trustworthiness should not be assumed but substantiated through evidence that clearly enables determination of the extent to which an entity is worth being trusted. This helps to ensure that an entity is never trusted beyond the extent to which it is worthy of trust. The approach to substantiated trustworthiness requires commensurate rigor with cautious mistrust (i.e., system elements are assumed to be guilty until proven innocent). Substantiated trustworthiness is characterized by a design mentality in which all components involved in the design context (i.e., a system element and the elements with which it interacts) are treated with a mutually suspicious mindset [Schroeder77][Neumann04]. Such mutual suspicion reflects cautious distrust – the feeling or thought that something undesired, unwanted, or unexpected is possible or can happen. The design for every system element should reflect a lack of trust in interacting elements or itself. This suspicion assumes element non-performance and addresses the following two cases:

• Interacting element suspicion (mutual suspicion): The system element-of-interest design is based on the non-performance of the elements it interacts with and how their non-performance can influence the element-of-interest's behavior and outcomes. Designing to mutual suspicion is reinforced by applying the principle of <u>Least Privilege</u> to all entities (so an

⁷⁷ Adapted from a statement made by John Rushby, SRI International, about the need for software to be treated as "guilty until proven innocent" at a Layered Assurance Workshop (LAW).

- element executes with only the privileges needed, mitigating harm that may be created) while applying the principle of <u>Least Persistence</u> so that each element is minimally exposed.
- **Self-suspicion:** The design for the system element-of-interest must consider its own non-performance independent of any external influence. Designing to self-suspicion may involve self-monitoring and built-in actions, including built-in testing at the initiation of the element.
- This approach forces the system designer to assume things will not go right and to rigorously seek evidence that demonstrates the effectiveness of the design when things go wrong. Considerations for system element non-performance include:
- \bullet An expectation that design elements will behave and produce outcomes that are inconsistent with their design intent
- The constraints, assumptions, and preconditions that are associated with achieving threshold performance
- Intentional and unintentional events and conditions, typically referred to by terms like fault, error, failure, and compromise
- 2072 **REFERENCES:** [Neumann04]; [Levin07]; [Schroeder72].

2089

2090

2091

E.11 TRUSTWORTHY SYSTEM CONTROL

- 2074 **PRINCIPLE:** The design for system control functions conforms to the properties of the generalized reference monitor.
- 2076 Note: The trustworthy system control principle reflects the generalization of the reference 2077 monitor concept to provide a uniform design assurance basis for trustworthy system control 2078 mechanisms or constraint-enforcing mechanisms that compose to provide system control 2079 functions. The reference monitor concept (Section D.4.2) is a foundational access control concept 2080 for secure system design. It is defined as a trustworthy abstract machine that mediates all 2081 accesses to objects by subjects [TCSEC85]. As a concept for an abstract machine, the reference 2082 monitor does not address any specific implementation. A reference validation mechanism, a 2083 combination of hardware and software, realizes the reference monitor concept to provide the access mediation foundation for a secure system [Anderson72]. 2084
- The reference monitor concept has three criterion that provide design assurance of its realization as a reference validation mechanism:
- 2087 The reference validation mechanism must be tamper-proof, ensuring that its integrity and validity is not destroyed.
 - The reference validation mechanism must always be invoked, and if it cannot be, then the
 group of programs for which it provides validation services must be considered part of the
 reference validation mechanism and be subject to the first and third requirements.
- The reference validation mechanism must be subject to rigorous analysis and tests, the completeness of which can be assured (with the purpose of ascertaining that the reference validation mechanism works correctly in all cases).
- For trustworthy system control, a fourth criterion of non-bypassability is added (Section D.4.2).
- Successful achievement of these criteria will prevent the interference of outside entities on a protection mechanism or controller. More specifically:

- A protection mechanism or feature should not be circumventable (i.e., the mechanism should be non-bypassable).
- A protection mechanism or feature should be evaluatable (i.e., sufficiently small and simple enough to be assessed to produce adequate confidence in the protection provided, the constraint or control objective enforced, and the correct implementation of the mechanism [see <u>Reduced Complexity</u>]).
- A protection mechanism or feature is always invoked, providing continuous protection.
- A protection mechanism or feature must be tamper-proof (i.e., neither the protection functions nor the data that the functions depend on can be modified without authorization).
- Trustworthy system control also uses *protective control*. Protective control encompasses control, safety, and security concepts to establish a system capability that sufficiently:
- 2109 Enforces constraints to achieve only the authorized and intended system behaviors and outcomes
- Provides self-protection against targeted attack on the system
- Is absent of self-induced emergent, erroneous, unsafe, and non-secure control actions
- 2113 The notion of protective control underlies the loss control objectives and transforms the approach
- 2114 for design to not be dependent on having detailed knowledge of the capability, means, and
- 2115 methods of an adversary. This design approach can be employed in attack-dependent or attack-
- independent manners based on the limits of certainty for what is known with confidence about
- 2117 the adversary.
- 2118 Trustworthy system control serves well as the design basis for individual system elements,
- 2119 collections of elements, networks, and systems where intentional and unintentional adversity can
- 2120 prevent the achievement of the loss control objectives. The principle also drives the need for rigor
- 2121 in engineering activities commensurate to the trust placed in the system elements.
- 2122 **REFERENCES:** [Levin07]; [Anderson72]; [TCSEC85]; [Uchenick05].

2123 E.12 ANOMALY DETECTION

- 2124 **PRINCIPLE**: Any salient anomaly in the system or in its environment is detected in a timely manner
- that enables effective response action.
- 2126 Note: The purpose of anomaly detection is to identify the need to take corrective action to address
- a loss condition that has occurred or that will occur if conditions that affect the system behavior
- are allowed to persist. Anomaly detection is critical to achieving the loss control objectives to
- 2129 prevent and limit loss and its adverse effects. The detection of such anomalies requires monitoring
- 2130 system behaviors and outcomes to confirm that they have not deviated from the design intent. It
- 2131 also requires monitoring conditions in the environment to identify or forecast those conditions
- that can cause an anomaly in the system if corrective action is not taken. The "timely manner"
- 2133 aspect of anomaly detection reflects the urgency to detect emerging loss conditions as early as
- 2134 possible. Early detection increases response action options, such as graduated response options,
- 2135 and ensures that response actions have sufficient time to have an effect. When the determination
- of response involves humans in the loop, early detection enables a more reasoned judgment of
- 2137 proper response.

Anomaly detection can be implemented at varying levels of abstraction (e.g., system, sub-system, assembly, function, mechanism) and may occur in periodic, aperiodic, or event-driven manners. The basis for anomaly detection within the system is the expectation that the system behaviors, outcomes, and interactions produced are expected to remain consistent, adhere to some norm, or are deterministic across all system states and modes. The types of anomalies include those associated with the results of system behavior; state consistency; continuity of function; integrity, correctness, and trustworthiness of system elements; system configuration; and the abuse or misuse of the system.

The basis for anomaly detection in the environment differs from that in the system because the environment is not within the control of the system. The environment presents a wide range of adversity to the system, and the system is designed to achieve its design intent within defined bounds of environmental conditions. Those bounds can be treated as the "norm" for anomaly detection, whereby environmental conditions that are trending beyond the norm or that reflect conditions outside of the norm may result in an adverse effect on the system, thus requiring a planned response to prepare for an impending difficulty or crisis.

Anomaly detection requires capturing data to support all intended response actions for a detected anomaly, including attribution-related data. Consequently, the rigor in data describing the anomaly must be commensurate with the consequences of the loss scenarios associated with the anomaly and of wrong responses in addressing the detected anomaly. The responses taken will often rely on attribution to uniquely identifiable entities that may be responsible for undesired actions, behaviors, or outcomes. For non-human entities, corrective actions may include component replacements, repairs, or other corrections. For human entities, these may include training, remediation, or disciplinary actions. Wrongful attribution may have undesired consequences, such as the cost of unnecessarily repairing the wrong system element while an undesired condition persists or the wrongful termination of an individual. Attribution rigor is driven by the needed proof that an entity is responsible for an anomaly. Three aspects of anomaly detection are necessary to provide criteria for an appropriate response action or set of actions:

- Basis for Correctness: A system model provides a basis against which actual behavior and outcomes can be compared to confidently enable conclusions that an anomaly exists or to determine or forecast that an anomaly is about to occur. System models includes normal, contingency, degraded, and other system states/modes of operation and account for the adversity to which the system is subjected.
- **Data Collection:** Systems capture self-awareness data in the form of health, status, test, and other data indicative of actual behavior and outcomes, including traceability to support attribution. Terms for data collection include instrumentation, monitoring, logging, auditing, self-tests, and built-in tests.
- Data Interpretation: The interpretation of data allows for conclusions of unacceptable or suspicious events that have happened (e.g., halt or failure condition), that are progressing (e.g., approaching a threshold of failure condition), or that can be expected to happen (i.e., in the absence of change, the failure condition will occur), including tracing to responsible entities to inform appropriate responses to events.

2179 Caution must be taken with the use of design features that may hinder anomaly detection. Poorly designed lines of defense for defense in depth have been found to conceal emerging dangerous system states and conditions, especially from human observers [Saleh14]. The system design must

minimize the difference between estimated system states and conditions and actual system states and conditions.

2184 Two approaches to anomaly detection are:

2192

2193

2194

2195

2197

2198 2199

2201

2202

2203

2204

2205

2206

2207

2208

2209

2210

2211

2212

2214

- Self-Anomaly Detection: An entity has no dependency on another entity to detect an anomaly within the scope of its intended design. Self-anomaly detection usually involves an axiomatic or environmentally enforced assumption about its integrity. Typically, trusted elements have the capability for self-anomaly detection. This means that at the highest level of trustworthiness, an entity must be able to assess its internal state and functionality to a meaningful extent at various stages of execution. The detected anomalies must correlate to the trustworthiness assumptions placed on the entity.
 - Dependent Anomaly Detection: An entity-of-interest is dependent on another entity for some or all anomalies that are detected. When an entity-of-interest relies on another entity for any portion of the assessment, that entity must be at least as trustworthy as the entityof-interest.
- 2196 **REFERENCES:** [Schroeder77]; [Smith12]; [Saleh14].

"System and component behaviors are monitored for anomalous operation. Adversaries innovate new attack methods to evade known-pattern detection screening. System and component behavior outside of normal expectations is a method-agnostic telltale."

-- An Objective of the Security in the Future of Systems Engineering [FUSE21]

2200 E.13 COMMENSURATE PROTECTION

PRINCIPLE: The strength and type of protection provided to a system element is commensurate with the most significant adverse effect that results from a failure of that element.

Note: The strength and effectiveness of the protection for a system element must be proportional to the need. As the need increases, the protection of that element should also increase to the same degree. Need is derived from the most significant adverse effect associated with the system element or the trust that is placed in the element. The protection can come in the form of the system element's own self-protection, from protections provided by the system architecture, or from protection provided by other elements. The needed strength of protection is independent of these design choices (or others, such as distributed versus centralized design), a concept sometimes referred to as secure distributed composition [Neumann04]. Furthermore, confidence in the effectiveness of the protections provided to a system element should also increase commensurate to the need. This is addressed by the principle of Commensurate Rigor.

2213 **REFERENCES:** [Neumann04]; [Levin07].

E.14 COMMENSURATE RESPONSE

PRINCIPLE: The system design matches the aggressiveness of an engineered response action's effect to the needed immediacy to control the effects of each loss scenario.

2220

2235

2236

2237

2238

2239

2240

2241

2242

2243

2244

Note: The selected response to a detected anomaly should consider three factors to determine the effect that the response has on the loss and the system:

- The expected effectiveness and aggressiveness of the engineered response to directly address the anomaly and to prevent or limit the loss
- The direct-, residual-, or side effect of the response on the system
- The opportunities that remain to take other response action should the selected response fail to achieve the intended result
- Responses can be achieved by a combination of *fully manual, semi-automated, fully automated,* or *autonomous* means. However, the response action is distinct from the determination that a response is necessary and from the notification or signaling that invokes the response action.
- 2227 Commensurate responses require consideration of the response-effect-consequence relationship 2228 associated with a specific loss. Ideally, for any given need for a response, a single action taken will 2229 be effective to resolve the loss concern and will have no associated adverse effect. Practically, 2230 due to complexity and the limits of certainty, the response action may not have the desired effect, 2231 may compound the problem, or may cause another problem. The balance required is one that 2232 determines if, when, and how a response action should be taken to be initially more aggressive 2233 or initially less aggressive. The severity of the problem and the time available for an effective 2234 response dictates a strategy for a continuum of responses, characterized by two extremes:
 - **Graduated Response:** A graduated response is initially the least aggressive or impactful action possible to prevent the loss from continuing or escalating and does so with consideration of the possible side effects associated with the response action. The graduated response allows for taking increasingly more aggressive action should the loss situation persist or escalate.
 - Ungraduated Response: An ungraduated response is the most aggressive and most impactful
 action to prevent the loss from continuing or escalating and does so without consideration of
 the potential side effects associated with the response action. The ungraduated response
 recognizes the severity of the loss as justifying the most aggressive action, even if that option
 provides no alternatives should it fail to have the intended or desired effect or if it causes
 other losses to occur.
- 2245 Without early observability of potential loss, the option for a graduated response may not exist.
- 2246 Commensurate response is aided by early detection, which in turn increases the options for a
- graduated response.
- 2248 **REFERENCES:** [Saleh14].

2249 E.15 CONTINUOUS PROTECTION

- PRINCIPLE: The protection provided for a system element must be effective and uninterrupted during the time that the protection is required.
- 2252 Note: The protection capability must be uninterrupted across all relevant system states, modes,
- and transitions for there to be assurance that the system can be effective in delivering the
- 2254 required capability while controlling loss. Continuous protection requires adherence to the
- following principles:

• **Trustworthy System Control:** Every controlled action is constrained by the mechanism, and the mechanism can protect itself from tampering. Sufficient assurance of the correctness and completeness of the mechanism can be ascertained from analysis and testing.

 Protective Failure and Protective Recovery: A protective state is preserved during error, fault, failure, and successful attack, as well as during the recovery of assets or of recovery to normal, degraded, or alternative operational modes.

Continuous protection applies to all configurations, states, and modes of the system, as well as the transitions between those configurations, states, and modes. The system design must ensure that protections are coordinated and composed in a non-conflicting and mutually supportive manner across the non-behavioral aspects of the system structure and the behavioral aspects of system function and data flow.

While the design for continuous protection applies for the entire time that the protection is required, sometimes, by design, protection capability is intentionally disabled (e.g., Battleshort⁷⁸ intentional override). The intentional disabling/override of protection is an exception case and, therefore, does not violate this principle. That is, the principle of *Continuous Protection* applies only for the entirety of time that the protection is required and not knowingly and intentionally disabled.⁷⁹

2273 **REFERENCES:** [Levin07].

2259

2260

2261

2262

2263

2264

2265

2266

2274

2282

2283 2284

2285

2286

2287

E.16 DEFENSE IN DEPTH

- 2275 **PRINCIPLE:** Loss is prevented or minimized by employing multiple coordinated mechanisms.
- Note: The coordinated deployment of multiple protective mechanisms for a system helps to avoid single points of failure. The principle of defense in depth has three pillars:
- Multiple lines of defenses or barriers should be placed along loss scenario sequences.
- Loss control should not rely on a single defensive element.
- The successive barriers should be diverse in nature and include technical, operational, and organizational barriers.

Defense in depth requires the use of coordinated mechanisms (active) within an architectural structure (passive) that achieves the *depth* characteristic. ⁸⁰ Ideally, the initial lines of defense prevent loss, while subsequent lines of defense block loss scenario escalation and/or contain loss and potential consequences when needed. A defense-in-depth strategy examines loss scenarios for those points of opportunity to prevent or contain loss. It also leverages the opportunities to use active or passive mechanisms or constraints to meet loss control objectives.

⁷⁸ Battleshort is a switch used to bypass normal interlocks in mission-critical equipment (e.g., equipment that must not be shut down or the mission function will fail) during battle conditions [DOD 2007].

⁷⁹ However, the inclusion of a capability for intentionally disabling/overriding protection requires additional control features and devices and associated analysis for the enforcement of constraints to prevent the inadvertent actuation of the override capability.

⁸⁰ While the discussion in this section is limited to the machine, defense in depth may involve the combination of technical, operational, and organizational elements. See [IATFO2] for additional discussion on defense in depth.

- 2288 The coordination of defense-in-depth mechanisms (i.e., combinations of structural, data, and 2289 control flow coordination) in conjunction with other design principles (e.g., Anomaly Detection,
- 2290 Commensurate Response) reflects a design strategy to satisfy the specified loss control objectives.
- 2291 While defense in depth distributes the protection capability to many components, a defense-in-
- 2292 depth strategy may also consider a distributed composition to a line of defense. A protection 2293
- capability provided by a single system component is a potential single point of failure or
- 2294 bottleneck to system performance. It may also raise other concerns. A distributed composition of
- 2295 a defense layer may provide additional options within the coordination of layers.
- 2296 Defense in depth is, in part, a form of the principle of Protective Failure. It helps satisfy the
- 2297 objective that a failure of a system element should not result in an unacceptable loss. However,
- 2298 it does not satisfy the objective that a failure of a system element should not invoke another loss
- 2299 scenario.

2316

2317

2300 REFERENCES: [Neumann04]; [Levin07]; [Jackson13]; [Saleh14].

E.17 DISTRIBUTED PRIVILEGE

- 2302 PRINCIPLE: Multiple authorized entities act in a coordinated manner before an operation on the 2303 system is allowed to occur.
- 2304 *Note:* Distributed privilege⁸¹ is a means to prevent a single authorized entity from performing an
- 2305 erroneous action, whether or not that action is performed with intent. Distributed privilege
- 2306 requires that an erroneous action can only be performed if multiple entities agree to do so, for
- 2307 either legitimate (e.g., override of the protection in extreme cases) or illegitimate purposes (e.g.,
- 2308 collusion to intentionally take improper action). In the case of an attack on an operation,
- 2309 distributed privilege forces the adversary to target all the entities to whom privilege is distributed.
- 2310 Distributed privilege separates, divides, or in some other manner distributes the privileges
- 2311 required to perform an operation among multiple entities. The distribution of privilege includes a 2312
- set of rules, conditions, and constraints that describe how multiple entities must interact through
- 2313 positive actions before a requested operation can proceed and be completed. The rules,
- 2314 conditions, and constraints may reflect combinations of the following, all of which require that
- 2315 multiple conditions be met for the operation to proceed:
 - Simultaneous Actions: Multiple different authorized entities execute a command within a specified time window.
- 2318 Sequenced Actions: Multiple different entities interact within a linear sequence of actions 2319 where each successive action is enabled only by the successful completion of a prior action.
- 2320 Parallel Actions: Multiple entities execute sequences concurrently, and success is achieved 2321 either by a consensus of the results of each concurrent action or by voting among the 2322 participants.
- 2323 REFERENCES: [Saltzer75]; [Levin07].

^{81 [}Saltzer75] originally named this the separation of privilege. It is also equivalent to separation of duty.

2324 E.18 DIVERSITY (DYNAMICITY)

PRINCIPLE: The system design delivers the required capability through structural, behavioral, or data or control flow variation.

Note: A system design that incorporates diversity helps to avoid common mode failures and introduces unpredictability to adversaries, thus complicating the planning and execution of where, when, and how to target their attacks. While the system behaviors that result from a design may be unpredictable from the viewpoint of the adversary, the design itself must be predictable and verifiable in achieving only the intended outcomes. The options for diversity include variety in the system structural and architectural design elements, the system functional and behavioral elements, the interfaces and interconnections between interfaces, the data and control flow, and the technology and component selection. Diversity can reside in:

- Fixed or static characteristics of the system (e.g., multiple instances of a system element, multiple communication channels)
- Variable or dynamic characteristics of the system (e.g., reconfiguration, relocation, refresh of system elements; random routing of data over different communication channels from source to destination; the ability to change aspects of the system behavior, structure, data, or configuration in a random but nonetheless verifiable manner)

A design approach that includes diversity in structure, configuration, communications, protocols, and similar or dissimilar system elements (e.g., N-version, heterogeneity) increases uncertainty due to the increased complexity of the design and the behaviors and outcomes that stem from emergent effects, side effects, and feature interaction. This drives the need for confidence that the design approach will deliver only the authorized and intended functional behavior, produce only the authorized and intended outcomes, and do so in a manner that allows for control over side effects, emergence, and feature interaction.

Diversity options include intentionally designed regular or irregular changes in the system (e.g., implementing the concept of dynamicity). A design incorporating dynamicity can: (1) complicate the attack planning of an adversary, (2) reduce the potential for non-adversarial adversity to have an effect on the system, (3) provide the margin to deliver a required capability while reducing actual losses, and (4) protect against the effects of an attack. Dynamic change may refer to either shifting the target or shifting the behaviors of a target in performing its activities (e.g., frequency hopping complicates attempts to intercept or jam signals within wireless communications).

The uncertainty and diminished predictability associated with the employment of diversity and dynamicity in design can be problematic where it impedes or prevents having confidence that the system will function and produce outcomes only as authorized and intended. It is important to differentiate where the uncertainty lies: (1) uncertainty in how the system achieves an end objective (i.e., the means to an end) or (2) uncertainty that an objective will be achieved (i.e., achieving the end). A design that employs diversity and dynamicity must be based on acquiring confidence that the system will produce only the desired results despite uncertainty in knowing exactly how the desired results are achieved. This constitutes a design trade that is specific to diversity- and dynamicity-based designs. Diversity may have a cost (e.g., hardware, software, maintenance, training, assurance) greater than the value or effectiveness that it provides.

REFERENCES: [Schroeder77]; [Jackson13]; [Moller08].

E.19 DOMAIN SEPARATION

2367 **PRINCIPLE**: Domains with distinctly different protection needs are physically or logically separated.

Note: The separation of domains enables enhanced control and, therefore, protection of system function and the flow of data. Control relative to separated domains limits the extent to which an entity or domain is influenced by or is able to influence some other entity or domain, thereby enhancing the protection of a domain. This is achieved through the control of information flow and data between domains as well as control over the use of a system capability between

2373 domains.

2366

2387

2388

2389

2390

2391

2392

2393

2394

2395

2396

2403

- The differing protection needs that are used to define domains may be thought of in terms of protecting the domain from influence by external entities (i.e., susceptibility) and protecting external entities from erroneous behavior that occurs within the domain (i.e., containment). This distinction may include separating critical functions from less critical functions, such as separating the flight control functions of a transport aircraft from the environmental control functions that maintain a safe environment for the cargo and passengers being transported.
- Historically, domain separation has been used to enforce the separation of roles or privileges (i.e., least privilege). For example, a system may separate an "administrative" or "supervisor" domain from "user" domains. The administrative domain is accessible only by system administrators with proper privileges, and distinctly administrative functions may only be executed by administrators from the administrative domain. Similarly, data intended to only be accessed by administrators and administrative functions (e.g., system configurations) is stored and accessed only within that domain, ensuring needed protection of the data.
 - Domain separation requires a domain to be contained within its own protected subsystem so that elements of the domain are only directly accessible by procedures or functions of the protected subsystem. The concept of isolation enables the implementation of domain separation. Isolation limits the extent to which one domain can influence or can be influenced by other entities. The challenge is that the system elements within domains must at times interact with other elements and the environment to deliver a capability. Every interface that results from design decisions can diminish domain separation while achieving requirements for a system capability. External requests for resources or functions within protected subsystems are arbitrated at these interfaces. Firewall, data diodes, and cross-domain solutions (CDS) are examples of mechanisms that enable varying degrees of control over the interactions between separated domains.
- 2398 Encryption is another mechanism often used to provide domain separation. For example, communication between distinct subsystems within a domain may be encrypted with a key that is known only to the subsystems within the domain. Where a common storage module or subsystem is used for multiple domains, encryption may be used to limit information access to the domain that owns the key to decrypt.
- 2402 **REFERENCES:** [Smith12]; [Levin07].

E.20 LEAST FUNCTIONALITY

- PRINCIPLE: Each system element has the capability to accomplish its required functions but no more.
- Note: Susceptibility and vulnerability increase unnecessarily when a system element provides more functionality than is needed to achieve its intended purpose. Least functionality reduces the

2409

2410

2411

2412

2413

2414

2415

2416

2417

2418

2420

potential for susceptibility and vulnerability and reduces the scope of analysis of the system element's trustworthiness and loss potential. The strictest interpretation of least functionality is to prohibit any system element functions that are not required. Where that is not possible or practical, the unnecessary functions of the system element should be disabled, disarmed, or put into a "safe" mode that prevents the functions from being used. In all other cases, mediated access can be used to prevent access to and use of the unneeded functions. An example of when it may not be possible or practical to avoid unnecessary functions is the use of commercial offthe-shelf (COTS) components. COTS components typically contain functions beyond those required to fulfill its intended purpose. In such cases, the components should be configured to enable only the functions that are required to fulfill its purpose and prohibit or restrict functions that are not required to fulfill its purpose.

2419 REFERENCES: [Neumann04]; [Levin07].

E.21 LEAST PERSISTENCE

- 2421 **PRINCIPLE:** System elements and other resources are available, accessible, and able to fulfill their 2422 design intent only for the time for which they are needed.
- 2423 Note: Least persistence reduces susceptibility. It limits the extent to which functions, resources, 2424 data, and information remain present, accessible, and usable when not required, thereby 2425 reducing the opportunity for their inadvertent or unauthorized use, modification, or activation. 2426 The broadest interpretation of least persistence is to not install, instantiate, or apply power to 2427 system elements and resources until needed and to completely remove system elements or 2428 power from elements and resources when they are no longer required. Where that condition is 2429 not possible or practical, those system elements and resources should be fully disabled, disarmed,
- 2430 or put into safe mode to prevent their ability to function or to be used. At a minimum, Mediated
- 2431 Access should include constraints on the time and duration of their use.
- 2432 Three conditions must be satisfied for an active system element or resource to be usable, with 2433 two of these conditions applying to non-active elements or resources:
- 2434 **Presence (active and non-active):** The system element or resource must be installed, loaded, 2435 residing in memory (software), and configured.
- 2436 Accessible (active and non-active): The system element or resource must be invoked, 2437 interacted with, or operated on.
- 2438 Able to Function (active): The system element or resource must be able to execute (i.e., 2439 powered on, enabled, or armed) to deliver a service or perform a function.
- 2440 Least persistence is reflected in concepts such as sanitizing, erasing, and clearing memory and/or 2441 storage locations; disabling, removing, and disconnecting network ports, system interfaces, and 2442 the services provided by system interfaces; powering off and unplugging hardware when not 2443 needed; and instantiating software just before needed and de-instantiating after it is no longer 2444 needed. Least persistence has added benefits that include simplifying the processes of:
- 2445 Cleansing the system element to remove corrupted aspects or side effects
- 2446 Re-establishing the system element to a known state (i.e., a refresh)
- 2447 Minimizing the time in which system elements are exposed to the environment, to attack, 2448 and to erroneous behavior

- 2449 Where system elements or resources are removed and then restored as needed, there must be a
- 2450 trusted representation of the system element and a trusted ability to instantiate that system
- 2451 element within the time constraints for its use.
- 2452 **REFERENCES:** [SP 800-160v2].

2456

2457

2458

2459

2460

2461

2462

2463

2464

2465

2466

24672468

2469

2470

2471

24732474

2475

2476

2477

2478

2479

2480

2481

2482

2483

2484

2485

2486

E.22 LEAST PRIVILEGE

PRINCIPLE: Each system element is allocated privileges that are necessary to accomplish its specified functions but no more.

Note: System elements can be implemented by entities such as hardware, firmware, software, and personnel. By design, the system must be able to limit the scope of a system element's actions. This has two desirable effects: (1) the impact of a failure, corruption, or misuse of the element is minimized, and (2) the analysis of the system element is simplified. A design driven by least privilege considerations results in a sufficiently fine granularity of privilege decomposition and the ability for the fine-grained allocation of privileges to human and machine elements. The application of the principle of least privilege means allocating the minimum (separate) privileges necessary to a system element according to the extent to which that element has a need to perform some function. This could include a need know, modify, delete, use, configure, authorize, start/enable, or stop/disable [Schroeder77]. In addition to its manifestations at the system interface, least privilege can also be used as a guide for the internal structure of the system itself, such as how to employ *Domain Separation*. One aspect of internal least privilege is to construct modules so that only the system elements encapsulated by the module are directly accessed or operated upon by the functions within the module. Elements external to a module that may be affected by the module's operation are indirectly accessed through interaction with the module that contains those elements.

2472 **REFERENCES:** [Neumann04]; [Levin07]; [Saltzer75]; [Scroeder77].

E.23 LEAST SHARING⁸²

PRINCIPLE: System resources are shared among system elements only when necessary and among as few elements as possible.

Note: Sharing via common mechanism and other means can increase the susceptibility of system resources (e.g., data, information, system variables, interfaces, functions, services) to unauthorized access, disclosure, use, or modification and can adversely affect the capabilities provided by the system. According to [Saltzer75], "Every shared mechanism (especially one involving shared variables) represents a potential information path between users and must be designed with great care to be sure it does not unintentionally compromise security." A design that employs least sharing helps to reduce the adverse consequences that can result from sharing system functions, state, resources, and variables among different system elements. A system element that corrupts a shared state or shared variables has the potential to corrupt other elements whose behavior is dependent on the state. Minimized sharing also helps to simplify the design and implementation [Lampson73].

⁸² The historically well-known security design principle, *least common mechanism*, is an instance of least sharing. The principle of least common mechanism is described in [Popek74].

- 2487 Two criteria provide the basis for applying the principle of least sharing: (1) share only if absolutely
- 2488 necessary, and (2) minimize sharing if allowed. The first criterion is a trade decision that factors
- 2489 in the cost and benefit of sharing resources against the increased exposure that results from the
- sharing. The second criterion is a constraint on the extent of sharing.
- REFERENCES: [Popek74]; [Saltzer75]; [Lampson73]; [Neumann04] [Levin07].

E.24 LOSS MARGINS

- PRINCIPLE: The system is designed to operate in a state space sufficiently distanced below the threshold at which loss occurs.
- 2495 Note: Margins refer to the difference between a conservative threshold at which the system is 2496 expected to operate while subjected to adversity and the point at which the adversity results in 2497 failure. Loss margins are created by engineered features put in place to maintain operational 2498 conditions and the associated adversity level at some distance (i.e., conservative threshold) from 2499 the estimated critical adversity threshold or loss-triggering threshold. Loss margins also allow for 2500 increased time to detect the need for a response action (see Anomaly Detection), to determine 2501 what the response action should be (see *Commensurate Response*), and to complete the selected 2502 response action. When there is uncertainty about the effectiveness of the response action, loss 2503 margins need to allow time to evaluate response effectiveness, determine any additional actions 2504 needed, and complete any selected actions.
- Uncertainty may derive from the environment of operation, the design and realization of the system, the utilization and sustainment of the system, and the adversity presenting itself to the system. Loss margins are effective in addressing uncertainty about how and when a loss-triggering event occurs. Specifically, loss margins are effective in addressing uncertainty associated with:
- 2509 Intelligently designed and executed attacks, including attacks that persist and evolve over time
- Unknown, unquantified, and underappreciated susceptibilities, threats, vulnerabilities, hazards, and associated risks
- For designs that incorporate loss margins, uncertainty about adversity makes determining the loss-triggering thresholds difficult. Loss margins for design should be determined with a balance between certainty (i.e., what has happened and can happen again) and uncertainty (i.e., what has not happened but can happen, or what has happened but can also happen in a different way). Loss scenarios that include loss escalation and an estimation of the critical threshold for loss occurrence are helpful in making design decisions that incorporate loss margins. Loss scenarios also help to determine the limits of adversity-driven decisions due to uncertainty in knowledge
- also help to determine the limits of adversity-driven decisions due to uncertainty in knowledge about the adversity (i.e., the adversity is insufficiently known or understood or is just unknown).
- Sensitivity analyses must inform the determination of loss margins. Other factors for computing loss margins include system complexity, the use of newer technology or older technology in new ways, and the degree of new environments being introduced. An additional factor is the ability to
- 2524 complete comprehensive and effective testing. Limitations on system test coverage and
- effectiveness for all actual, simulated, or emulated adversity necessitate larger margins to
- account for the remaining uncertainty. The size of the margin may be reduced with time as unknown and underappreciated loss scenarios are uncovered and corrected, or the size may need
- 2528 to be increased over time as a malicious adversity capability matures in sophistication.

2529 **REFERENCES:** [Saleh14]; [Moller08]; [NASA11]; [NASA14]; [Benjamin14]; [Pagani04].

2530 E.25 MEDIATED ACCESS

- **PRINCIPLE:** All access to and operations on system elements are mediated.
- Note: Mediated access is a foundational principle in the design of secure systems. The purpose of
- 2533 mediated access is to achieve the following:
- Place limits on access to and use of the system
- Reduce the possibility of loss escalation
- Reduce the extent to which loss escalates and propagates
- Mediated access is based on the interaction between an entity and a target system element and
- has two aspects:
- Access to the System Element: The requesting entity only has authorized access to a target system element.
- **Use of the System Element:** The requesting entity is only allowed to perform authorized operations on the target system element.
- 2543 Mediated access has two parts: (1) a policy-based access mediation decision and (2) the
- 2544 enforcement of the access mediation decision. The access mediation decision may include
- conditional constraints that further restrict access (e.g., role, time of day, system state or mode,
- or duration of operation). If access is not sufficiently mediated, there is no possibility of limiting
- 2547 how system elements (including human and machine elements) interact to ensure that only
- authorized behaviors and intended outcomes result.
- 2549 Mediated access is achieved by an access mediation control mechanism. Seminal computer
- 2550 security work defined the reference validation mechanism as the generalized form of any
- 2551 mechanism that is an implementation of the reference monitor concept (Section D.4.2). The
- reference monitor provides the design assurance basis for demonstrating the trustworthiness of
- a mediated access control mechanism. The essential design criteria (Section D.4.2) provide a
- refinement to extend the generalized reference monitor concept. Mediated access may enforce
- 2555 the constraints described in the principles of *Distributed Privilege*, *Least Privilege*, and *Least*
- 2556 Sharing.
- 2557 Efficiently mediated access refers to using a *least common mechanism* for mediating access.
- 2558 Mediating access is often the predominant security function within a secure system and may
- result in performance bottle necks if not designed and implemented correctly. The use of least
- common mechanism is one means to help reduce bottle necks [Levin07].
- 2561 **REFERENCES:** [Saltzer75]; [Neumann04]; [Levin07]; [Neumann17]; [Anderson72]; [Saleh14].

2562 **E.26 MINIMIZE DETECTABILITY**

- 2563 **PRINCIPLE**: The design of the system minimizes the detectability of the system as much as
- 2564 practicable.
- 2565 Note: A system that is not discoverable, observable, or trackable by an adversarial threat or
- 2566 exposed to such a threat is less prone to a targeted attack. Minimizing detectability drives
- engineering design decisions to eliminate or reduce exposures such as unnecessary interfaces,

access points, footprints, and emanations, thereby reducing susceptibility to adversarial threat actions. Interfaces and access points have the effect of exposing the system to intentional adversity (i.e., attacks) and non-intentional adversity (i.e., faults, errors, incidents, accidents). Yet interfaces and access points are necessary to compose system elements to deliver required capabilities, and duplicating interfaces and access points is needed to avoid single points of failure. System design must balance the need for interfaces with the susceptibility that results from the interface being exposed, discovered, and observed. Every interface, whether internal or external,

constitutes an exposure that must be considered.Minimizing detectability reduces the ability of an

Minimizing detectability reduces the ability of an adversary to observe and discover information about the system to craft and execute attacks. This includes detecting a system's location, presence, and movement (e.g., due to emissions, signatures, or footprints). Among ways a system may be detected include heat emission, electronic magnetic (EM) emissions, sound, vibrations, reflecting radar waves or light, the response to stimulus (e.g., a response to an Internet Control Message Protocol [ICMP] echo request or "ping"), and software traces and thrown exceptions. Specific forms or means to minimize detectability include camouflage, stealth, low probability of intercept/low probability of detect (LPI/LPD) waveforms (for radios), and frequency hopping.

2584 **REFERENCES:** [Bryant20]; [Ball03]; [SP 800-160v2].

E.27 PROTECTIVE DEFAULTS

- 2586 **PRINCIPLE**: The default configuration of the system provides maximum protection effectiveness.
- Note: The configuration of the system includes the parameters for system functions, data, interfaces, and resources that determine how the system behaves and the outcomes it produces. Protective defaults guarantee that the "as shipped" system configuration and parameters prioritize the achievement of loss control objectives over the ability to deliver a required system
- 2591 capability and performance without dependence on human intervention. Protective defaults
- require conscientious action to establish the system configuration and parameters that deliver the required capability and performance in a manner that provides *Commensurate Protection*
- the required capability and performance in a manner that provides <u>Commensurate Protection</u> against loss. Protective default configurations for systems include constituent subsystems,
- 2595 components, and mechanisms. The principles of Protective Failure, Protective Recovery, and
- 2596 Continuous Protection parallel this principle to provide the ability to detect and recover from
- 2597 failure.

2606

2607

2608

2609

2577

2578

2579

2580

2581

2582

2583

2585

2598 **REFERENCES:** [Saltzer75]; [Neumann04]; [Levin07].

2599 **E.28 PROTECTIVE FAILURE**

- PRINCIPLE: A failure of a system element neither results in an unacceptable loss nor invokes another loss scenario.
- Note: Protective failure, a generalization of the concepts of *fail secure* and *fail safe*, is the aspect of continuous protection that ensures that a protection capability is not interrupted during a failure and that the effect of the failure is constrained. Two aspects of protective failure must be satisfied to achieve the intended effect:
 - Avoid Single Points of Failure: The failure of a single system element should not lead to
 unacceptable loss. Unacceptable loss should only occur in the case of multiple independent
 malfunctions a safety principle known as single failure criterion. The principle of <u>Defense in</u>
 <u>Depth</u> can help achieve this aspect of protective failure.

2616

2617

2618

2619

2620

2621

2622

2624

2649

2610 Avoid Propagation of New Failure: If unmitigated, failures in the system can result in 2611 propagating, cascading, or rippling effects on the system. These effects can be addressed if 2612 the remaining protections remain effective to prevent the originating failure from causing 2613 additional failures. The principle of Defense in Depth does not address the propagation of 2614 failure by invoking a new loss scenario and, therefore, does not help achieve this aspect of

Protective failure applies to discrete system elements, aggregates of system elements, and the systems abstraction. Protective failure seeks to limit a failure's effect to the extent practicable and, in doing so, minimize introducing new loss possibilities. Protective failure can limit the extent to which a failure is able to advance loss scenarios associated with the failure, including cascading losses; trigger a different loss scenario; or create a new loss scenario. Efforts to avoid or limit failures may themselves degrade system performance, a form of failure. Thus, system designers may need to consider trade spaces between possible adverse effects and system performance.

2623 REFERENCES: [Neumann04]; [Jackson13]; [Saleh14]; [Moller08]; [Levin07].

E.29 PROTECTIVE RECOVERY

protective failure without added analysis.

- 2625 **PRINCIPLE:** The recovery of a system element does not result in nor lead to unacceptable loss.
- 2626 Note: Protective recovery is an aspect of <u>Continuous Protection</u> that ensures that a protection 2627 capability is not interrupted during recovery from actual or impending failure. Protective recovery 2628 is applied to discrete system elements, aggregates of system elements, and the system. To the 2629 extent practicable, any recovery from impending or actual failure to resume normal, degraded, 2630 contingency or alternative operation, or the recovery of other asset losses should not (1) advance 2631 the loss scenario that is the target of the recovery, (2) trigger other loss scenarios, or (3) create 2632 new loss scenarios. The practicable aspect of this principle recognizes that for some recovery 2633 efforts to be successful, they may degrade system performance, which is a form of loss. Protective 2634 recovery is an aspect of the response strategy for the system. Thus, graduated and ungraduated 2635 considerations of Commensurate Response apply to best suit expediency in the need for a 2636 protective recovery.
- 2637 REFERENCES: [Schroeder77]; [Neumann04]; [NASA11]; [Levin07].

E.30 REDUNDANCY 2638

- 2639 **PRINCIPLE:** The system design delivers the required capability by replication of system functions 2640 or elements.
- 2641 Note: Redundancy employs multiples of the same system elements, data and control flows, or 2642 paths to avoid single points of failure. Redundancy requires a strategy for how multiple system 2643 elements are used individually or in combination (e.g., load-balancing, fail-over, concurrently, 2644 backup, voting, agreement, consensus). Redundant solutions are susceptible to common mode 2645 failure (i.e., a single event that results in the same or equivalent elements failing in the same
- 2646 manner). The cause of the failure may occur with or without intent. *Diversity* is a means to address
- 2647 the concerns of common mode failure.
- 2648 REFERENCES: [Schroeder77]; [Neumann04]; [Jackson13]; [Moller08].

APPLICATION OF DESIGN PRINCIPLES

For commercial products to be trustworthy commensurate with their criticality, security design principles should be selected and applied appropriately throughout the products' system life cycle. Each design principle must be assessed for its relevance, applicability, and validity. Several of the design principles described in this appendix have been demonstrated by industry in past work and were used to develop criteria in national and international standards (e.g., [TCSEC85] and [ISO 15408-1]). Some commercial products have been designed, developed, and evaluated against specifications from those standards up to and including the highest levels of assurance (e.g., [TCSEC85] Classes A1 and B3 and [ISO 15408-3] Evaluation Assurance Levels 6 and 7). These products, which were evaluated in accordance with well-defined assumptions and configuration constraints, represent use cases of trustworthy components that have been verified to be highly resistant to penetration from determined adversaries and, in the case of [TCSEC85] Class A1, distinguished by substantially dealing with the problem of subversion of security mechanisms.

2651 2652

APPENDIX F

TRUSTWORTHINESS AND ASSURANCE

2655 REDUCING UNCERTAINTY AND BUILDING CONFIDENCE IN THE SYSTEM

Determining that a system is trustworthy is based on the concept of *assurance*. Assurance is the grounds for *justified confidence* that a claim or set of claims has been or will be achieved [ISO 15026-1]. Justified confidence is derived from objective evidence that reduces uncertainty to an acceptable level and in doing so, reduces risk (Section F.2). Evidence is acquired through applying engineering verification and validation methods.⁸³ The evidence must be relevant, accurate, credible, and of sufficient quantity to enable reasoned conclusions and consensus among subjectmatter experts that the claims are satisfied. The relationship between evidence and claims can be represented in many ways. Section F.2 discusses these approaches.

"The trust we place in our digital infrastructure should be proportional to how trustworthy and transparent that infrastructure is and to the consequences we will incur if that trust is misplaced."

-- Executive Order (EO) on Improving the Nation's Cybersecurity [EO 14028]
May 2021

2667 F.1 TRUST AND TRUSTWORTHINESS

As discussed in <u>Section 2.3</u>, *trust* and *trustworthiness* are foundational concepts to engineering trustworthy secure systems, to the decisions made to grant trust, and to the extent which trust is granted based on *demonstrated* trustworthiness. Trust is a belief that an entity meets certain expectations and therefore, can be relied upon. A trustworthy entity requires sufficient evidence to support its trustworthiness claims. Trustworthiness is demonstrated based on evidence that supports a stated claim or judgment of being worthy to be trusted [Schroeder77] [Neumann04] [Levin07].

Trust in an entity can occur without a basis for or knowledge of the entity's trustworthiness. Trust may occur because: (1) there is no alternative (e.g., an individual trusts the components involved in an Internet transaction without knowing anything about the components), (2) the need for trustworthiness is not realized and occurs de facto, or (3) other reasons [Neumann17]. Since trust is not necessarily based on a judgment of trustworthiness, the decision to trust an entity should consider the consequences, effects, and impacts of trust *expectations* not being fulfilled because of non-performance, whether due to failure, deficiency, or incompetence. The criteria to grant trust is used to determine the trustworthiness of an entity. Trust granted without establishing the required trustworthiness is a significant contributor to risk.

F.1.1 Roles of Requirements in Trustworthiness

Trustworthiness judgments are based on criteria that express the need to trust. This need must be transformed into requirements in the same way that capability, performance, security, and

APPENDIX F PAGE 115

⁸³ These methods include combinations of demonstration, inspection, analysis, and testing.

other needs are transformed into requirements. The trustworthiness judgments are meaningful only to the extent that the trustworthiness-relevant requirements accurately reflect the problem, accurately define the solution, and can be verified as being satisfied by the solution.

The trustworthiness requirements about security derive from the protection needs, priorities, constraints, and concerns associated with the system's ability to achieve authorized and intended behaviors and outcomes, deal with adversity, and control loss. The requirements also address the measures used to assess trustworthiness and the evidentiary data required to substantiate trustworthiness conclusions and consequently granting trust. The *requirements engineering* discipline provides the methods, processes, techniques, and tools for this to occur.

"A meaningful claim of trustworthiness cannot be based on an isolated demonstration that the system contains protection capability assumed to be effective or sufficient. Instead, conclusions about protection capability must have their basis on evidence that the system was properly specified, designed, and implemented with the rigor needed to deliver system-level function, in a manner deemed to be trustworthy and secure." [Neumann04]

F.1.2 Design Considerations

The design for a trustworthy secure system requires the application of principled engineering concepts and methods supported by evidence that provides assurance that all security-relevant claims about the system are satisfied (Section F.2). 84 Some considerations that apply to achieving trustworthiness in system design are:

Composition

Trustworthiness judgments themselves are compositional. They must align with how the set of composed elements provides a system capability. The way that the system is composed from its system elements must include the design principles of <u>Compositional Trustworthiness</u> and <u>Structured Decomposition and Composition</u> to the extent practical.

States, Modes, and Transitions

Ideally, the implemented system design will result in a system that continually remains in secure states and modes, with secure transitions between states and modes (Section 3.2). Realistically, the system will have insecure and indeterminant (unknown if secure or insecure) systems states and modes. The design must account for these cases and provide the capability to transition from insecure and indeterminant states and modes to secure states and modes (see *Protective Recovery*).

• Failure Propagation

All systems fail at some point. When a failure occurs, another failure scenario or the creation of a new failure scenario should not be triggered or invoked (see *Protective Failure*). Design

⁸⁴ Constraints and claims are expressed in terms of functional correctness, strength of function, concerns for asset loss and consequences, and the protection capability derived from adherence to standards or from the use of specific processes, procedures, or methods.

without single points of failure (see <u>Redundancy</u>), including not having common mode failures (see <u>Diversity</u>), can help isolate system element failures while providing the required system capabilities. Additionally, the response to failure should not lead to loss or other failures (see <u>Protective Recovery</u>).

Anomaly Detection

<u>Anomaly Detection</u> provides situational awareness that allows the system to decide and recommend corrective actions to account for actual and potential deviations from accepted norms.

2727 • **Trades**

2723

2724

2725

2726

2741

2746

2747

2748

2749

2750

2751

2752

2753

2754

2755

- Not every system element has the trustworthiness that is sufficient for its intended purpose.

 A deficiency in trustworthiness can result from:
- 2730 Technical feasibility and practicality issues
- 2731 Cost and schedule issues of what is feasible and practical
- The limits of certainty (i.e., what is not known, what cannot be known, and what is underappreciated [known or could be known but dismissed prematurely])

The *trade space* is the rigorous application of the design principles that provide a basis for the necessary design decisions to maximize the trustworthiness of individual system elements and aggregates of elements that must be trusted. For example, in addressing the feasibility and practicality of cost and schedule issues, the design principle of minimizing the number of system elements that must be trusted (see *Minimal Trusted Elements*) is applied. This reduces the effort's size and scope and potentially reduces the expense to generate evidence of trustworthiness.

F.2 ASSURANCE

Assurance is the grounds for justified confidence that a claim or set of claims has been or will be achieved [ISO 15026-1]. Assurance is a complex and multi-dimensional property of the system that builds over time. Assurance must be planned, established, and maintained in alignment with the system throughout the system life cycle.

Adequate security judgements should be based on the level of confidence in the ability of the system to protect itself against asset loss and the associated consequences across all forms of adversity.⁸⁵ It cannot be based solely on individual efforts, such as demonstrating compliance, functional testing, or adversarial penetration tests. Judgments include what the system cannot do, will not do, or cannot be forced to do. These judgments of non-behavior must be grounded in sufficient confidence in the system's ability to correctly deliver its intended function in the presence and absence of adversity and to do so when used in accordance with its design intent.

The needed evidentiary basis for such judgments derives from well-formed and comprehensive evidence-producing activities that address the requirements, design, properties, capabilities, vulnerabilities, and effectiveness of security functions. Testing is one of several verification

⁸⁵ The term adversity refers to those conditions that can cause a loss of assets (e.g., threats, attacks, vulnerabilities, hazards, disruptions, and exposures).

activities. The evidence acquired from these activities informs reasoning by qualified subjectmatter experts to interpret the evidence to substantiate the assurance claims made while considering other emergent properties that the system may possess.

2759

VENEER SECURITY

Assurance is difficult but necessary.

"I've covered a lot of material in this book, some of it quite tricky. But I've left the hardest parts to the last. First, there's the question of assurance ..." [Anderson20].

Veneer security is security functionality provided without corresponding assurance so that the functionality only *appears* to protect resources when, in fact, it does not. Veneer security results in a false sense of security and, in fact, increases risk due to the uncertainty about the behavior and outcomes produced by the security functionality in the presence and absence of adversity. Veneer security must be avoided [Saydjari18].

Compliance is a form of "veneer security." While compliance may have an important *informing* role in judgments of trustworthiness, compliance-based judgments – like other forms of veneer security – do not suffice as the sole evidentiary basis for assurance and the associated judgments of trustworthiness.

2760 2761

2762

2763

2764

2765

2766

2767

2768

2769

2770

2771

2772

2773

2774

2775

2776

F.2.1 Security Assurance Claims

From a security perspective, a top-level claim addresses freedom from the conditions that cause asset loss and the associated consequences by ensuring the system achieves only authorized and intended system behaviors and outcomes. Supporting claims include the completeness and accuracy of stakeholder and system requirements, a sound approach to design, the proper implementation of the design, and the proper use and maintenance of the system.

When applied to security, the top-level claim is that the *system* will adequately contribute to freedom from the conditions that cause asset loss and the associated consequences. The top-level security claim decomposes into claims about the design, implementation, requirements, methods, and adversities in a structured manner that demonstrates that the design adequately contributes to ensuring only authorized and intended system behaviors and outcomes.

Security assurance claims reflect the desired attributes of a trustworthy secure system. These claims are derived from concerns about the completeness and accuracy of stakeholder and system requirements, ⁸⁶ enforcement of the security policy, proper implementation of the design, proper maintenance of the system, the usability of the system, ⁸⁷ and the avoidance, minimization,

⁸⁶ Claims are not expressed solely as a restatement of the security functional and performance requirements. Doing so only provides assurance that the security requirements are satisfied with the implicit assumption that the requirements are correct, provide adequate coverage, and accurately reflect stakeholder needs and concerns.

⁸⁷ Most system failures have a human component. Thus, assurance must consider human frailty [<u>Anderson20</u>]. Operator behavior is a product of the environment (including its systems) in which it occurs [<u>Leveson11</u>].

and mitigation of defects, errors, and vulnerabilities. 88 Other claims may exist involving the ability to exhibit predictable behavior while operating in secure states in the presence and absence of adversity and the ability to recover from an insecure state. Claims can be expressed in terms of functional correctness, strength of function, and the protection capability derived from the adherence to standards and/or from the use of specific processes, procedures, and methods.

LEARNING FROM SAFETY

The NASA System Safety Handbook [NASA11] describes the relevant *claims* to be met in terms of the top-level claim that the system is adequately safe with *subclaims*, including the system is designed to be as safe as reasonably practicable, built to be as safe as reasonably practicable, and operated as safely as reasonably practicable.

 $\begin{array}{c} 2783 \\ 2784 \end{array}$

F.2.2 Approaches to Assurance

There are three general approaches to assurance. These approaches can vary based on type of evidence, how the evidence is acquired, the strength of the judgments made based on the evidence, and the extent to which the assurance matches decision-making needs. From weakest to strongest, the assurance approaches are *axiomatic*, *analytic*, and *synthetic*.

- **Axiomatic Assurance** (assurance by assertion) is based on beliefs accepted on faith in an artifact or process. The beliefs are often accepted because they are not contradicted by experiment or demonstration. Axiomatic assurance is not suited to complex scenarios.
 - Demonstration of conformance and compliance are types of axiomatic assurance. While useful, they are not well-suited as the sole basis of assurance for complex scenarios.
- Analytic Assurance (assurance by test and analysis) derives from testing or reasoning to justify conclusions about properties of interest. Belief is relocated from an artifact or process to trust in some method of analysis. The feasibility of establishing an analytic basis depends on the amount of work involved in performing the analysis and on the soundness of any assumptions underlying that analysis. Analytic methods are most relevant in a model that spans *all* relevant uses and *all* interfaces to the environment. That is, the model must not ignore too many details.
 - Testing demonstrates the presence but not the absence of errors and vulnerabilities. Testing and analyses will have *uncertainty* that cannot be ignored, especially when they lack comprehensiveness. Uncertainty contributes to risk.

⁸⁸ Not all vulnerabilities can be mitigated to an acceptable level. There are three classes of vulnerabilities in systems including: (1) vulnerabilities whose existence is known and either eliminated or made to be inconsequential, (2) vulnerabilities whose existence is known but that are not sufficiently mitigated, and (3) unknown vulnerabilities that constitute an element of uncertainty. That is, the fact that the vulnerability has not been identified should not give increased confidence that the vulnerability does not exist. Determining the effect of vulnerabilities that are in the delivered system and the risk posed by those vulnerabilities and accepting uncertainty about the existence of a vulnerability that will only become known over time are important aspects that are addressed by assurance.

2806 2807

2808

2809

2810

2811

2812

2813

2814

2815

2816

2817

2818

2819

2820

2821

2822

2823

• **Synthetic Assurance** (assurance by structured reasoning) derives from the method of composition of the "components of assurance" (i.e., the assurance derives from the manner of *synthesis* of the constituent parts). It requires that assurance be a consideration at every step of design and implementation, from the smallest components to the final subsystem realization.

- The assurance case described in [ISO 15026-2] is an example of structured reasoning (see Section 4.3). Structured reasoning serves to fill the gaps associated with the axiomatic and analytic assurance approaches. Since synthetic assurance is based on the expert judgment of available evidence, it is not complete. However, synthetic assurance does further reduce uncertainty and thus reduces risk.

Assurance depends on the *quality* of the evidence used in arguments demonstrating claims about the system are satisfied. Assurance evidence can be obtained directly through measurement, testing, observation, or inspection or obtained indirectly through analysis, including the analysis of data obtained from measurement, testing, observation, or inspection. Evidence must have sufficient quality in accuracy, credibility, relevance, rigor, and quantity. The accuracy, credibility, and relevance of evidence should be confirmed prior to its use. For example, some evidence can support arguments for strength of function, others for negative requirements (i.e., what will not happen), and still other evidence for qualitative properties.

ASSURANCE CASE

An *assurance case* is a reasoned, auditable artifact that is created to support the contention that a top-level claim is satisfied. The assurance case includes systematic argumentation, evidence, and explicit assumptions that support the claim.

An assurance case contains the following elements [ISO 15026-2]:

- One or more claims about properties
- Arguments that logically link the evidence and any assumptions
- A body of evidence
- Justification of the choice of a top-level claim and the method of reasoning

[NASA17] found that assurance cases have numerous advantages over other means for obtaining confidence, such as in the areas of comprehension, informing needed allocation responsibilities, information organization, and robust due diligence. These advantages were larger in areas with otherwise insufficient methods to achieve high assurance. Additionally, assurance cases were determined to be more efficient for complex and novel systems, as well as systems in need of high assurance.

Many formalizations and tools for building assurance cases have been developed in recent years, including the Goal Structuring Notation (GSN) [GSNCS18] and NASA's AdvoCATE: Assurance Case Automation Toolset [NASA19].

2824

F.2.3 Assurance Needs

Assurance is a need that is engineered and satisfied similar to the need to engineer the system capability to satisfy specified capability needs. Assurance needs for trustworthy secure systems are grounded in the concerns of loss and adverse effects due to intentional and unintentional adversity (*Commensurate Rigor*, *Commensurate Trustworthiness*, *Substantiated Trustworthiness*). Assurance needs include the evidence-basis for reasoning, the degree of rigor to acquire and interpret the evidence, and the selection of the methods, tools, and processes used throughout the system life cycle. Similar to capability and performance needs, assurance needs, expectations, priorities, and constraints should be expressed as system requirements and achieved, tracked, and maintained within the *systems engineering* effort.

2835

2825

2826

2827

2828

2829

2830

2831

2832

2833

2834

CONFIDENCE MAY BE NEGATIVE

Assurance evidence can support a conclusion that a stated claim is not achieved or that there is an insufficient basis to conclude that the claim is supported or not supported. In either case, the assurance is negative relative to the goal of substantiating the claim. That is, the system or some part of the system is not sufficiently trustworthy and should *not* be trusted relative to its specified function without further action.

2836 2837

2838

2839

2840

2841

2842

2843

2846

2847

2848

2849

2850

Assurance needs determine the type of evidence and the rigor associated with the activities, methods, and tools used to acquire the evidence to satisfy the following cases:

- What is to be accomplished in the systems engineering effort: The realization of the design for a secure system
- The means to conduct the systems engineering effort: The methods, processes, and tools employed (driven by rigor and assurance objectives) to realize the design for a secure system
- The results of the systems engineering effort: The substantiated effectiveness of the realized design of the secure system

Assurance needs can vary and constitute a *trade space* that must be managed similar to how capability and performance needs can vary. The degree of rigor is the primary means of varying assurance. As shown in Figure F-1, a direct relationship exists between the degree of rigor and assurance and the stakeholder's assessment of the effects of asset loss. The assurance trade space includes the following considerations:

- Cost, schedule, and performance
- Architecture and design decisions
- Selection of technology and solutions
- Selection and employment of methods and tools
- Qualifications necessary for subject-matter experts

Requirements analysis across stakeholder and system requirements determines the *threshold*

degree of rigor that is required. When a system cannot practicably meet the needed degrees of rigor, stakeholders should have a means to determine if they will accept the associated risk.

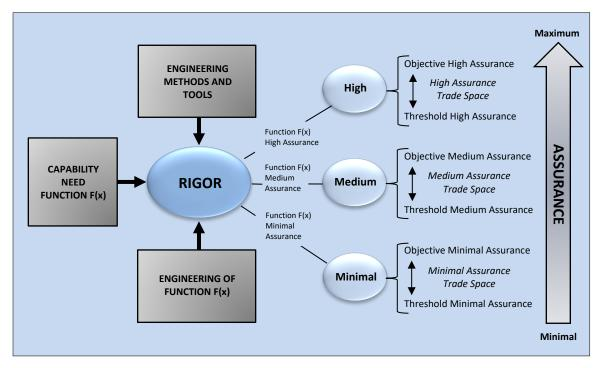


FIGURE F-1: ASSURANCE AND DEGREE OF RIGOR IN REALIZING A CAPABILITY NEED

The highest levels of rigor across systems often requires formal methods—techniques that model systems as mathematical entities to enable rigorous verification of the system's properties through mathematical proofs. Formal methods depend on formal specifications (i.e., statements in a language whose vocabulary, syntax, and semantics are formally defined) and a variety of models including a formal security policy model (i.e., a mathematically rigorous specification of a system's security policy [Appendix C]).

Due to the cost and complexity associated with formal methods, such methods are typically limited to engineering efforts where only the highest levels of assurance are needed, such as the formal modeling, specification, and verification of security policy and the implementation that enforces the policy (Section D.4.2). In this case, the security policy model is verified as complete for its scope of control and as self-consistent. The verified security policy model then serves as a foundation to verify the models of the design and implementation of the mechanisms providing for decision-making and the enforcement of those decisions.

DOES DEFENSE IN DEPTH INCREASE TRUSTWORTHINESS?

"The notion of defense in depth describes security derived from the application of multiple mechanisms (e.g., to create a series of barriers against an attack by an adversary). However, there is no theoretical basis to assume that defense in depth, in and of itself, could imply a level of trustworthiness greater than that of the individual security components. Without a sound security architecture and supporting theory, the nonconstructive nature of these approaches renders them equivalent to temporary patches." [Levin07]

Moreover, [Saleh14] notes that poorly designed *defense in depth* layering can conceal emerging dangerous system states and conditions. For more information on the proper use of the principle for trustworthy secure design, *Defense In Depth*, see Appendix E.

2877

APPENDIX G

SYSTEM LIFE CYCLE PROCESSES OVERVIEW

2880 SECURITY IN SYSTEM LIFE CYCLE PROCESSES

This appendix provides an overview of the system life cycle processes in [ISO 15288] and sets up the in-depth coverage of those processes in subsequent appendices. It also describes relevant relationships among the various process groups and processes (Section G.2).

G.1 PROCESS OVERVIEW

[ISO 15288] groups the activities performed during the system life cycle into four process groups: Technical Processes (Appendix H), Technical Management Processes (Appendix I), Organizational Project-Enabling Processes (Appendix J), and Agreement Processes (Appendix K). Appendices H, I, J, and K describe the considerations and contributions to the system life cycle processes to achieve trustworthy secure systems. Figure G-1 lists the four process groups and the processes in each group.

2891

2878

2879

2881

2882

2883

2884

2885

2886

2887

2888

2889

2890

System Life Cycle Processes

Recursive, Iterative, Concurrent, Parallel, Sequenced Execution

Technical	Technical Management Processes	Organizational Project-	Agreement
Processes		Enabling Processes	Processes
- Business or Mission Analysis - Stakeholder Needs and Requirements Definition - System Requirements Definition - Design Definition - System Analysis - Implementation - Integration - Verification - Transition - Validation - Operation - Maintenance - Disposal	 Project Planning Project Assessment and Control Decision Management Risk Management Configuration Management Information Management Measurement Quality Assurance 	 Life Cycle Model Management Infrastructure Management Portfolio Management Human Resource Management Quality Management Knowledge Management 	- Acquisition - Supply

Source: [ISO 15288].

2892 2893

FIGURE G-1: SYSTEM LIFE CYCLE PROCESSES

2895

2896

2897

2898

2899

2900

2901

2902

2903

2904

2905

2906

2907

2908

2909

2922

2923

2924

2925

2926

The security-relevant considerations and contributions to the system life cycle are provided as systems security engineering *tasks*. The tasks are aligned with the engineering viewpoints of the life cycle processes and are based on the foundational security and trust principles and concepts described in Chapter Two, Appendix C, Appendix E, and Appendix F. The tasks use and leverage the principles, concepts, terms, and practices of systems engineering to facilitate consistency in their application as part of a systems engineering effort.

The system life cycles processes, activities, and tasks are to be applied as needed. They are not dependent on, oriented to, or presumed to be used or needed in any specific system development methodology. By design, the processes and their activities and tasks can be applied concurrently, iteratively, or recursively at any level in the structural hierarchy of a system with the appropriate fidelity and rigor and at any stage in the system life cycle in accordance with acquisition, systems engineering, or other process models. Using their expertise and experience, practitioners should tailor the life cycle processes, activities, and tasks to achieve optimized and efficient results. 89 Considerations include:

- How the system life cycle processes apply within the development models used by an organization
- The ordering or sequencing of the activities and tasks in the system life cycle processes
- How the outcomes may be achieved in ways that do not strictly adhere to the presentation of the processes in this publication
- Additional activities and tasks needed to achieve specific outcomes
- The size, scope, and complexity of the system
- 2915 The need to accommodate specific technologies, methods, or techniques used to develop the system
- 2917 Tailoring the system life cycle processes allows the engineering team to:
- Optimize applying the processes in response to technological, programmatic, acquisition, process, procedural, system life cycle stage, or other objectives and constraints
- Allow for concurrently applying the processes by sub-teams focused on different parts of the same engineering effort
 - Facilitate applying the processes to conform with a variety of system development methodologies, processes, and models (e.g., agile, spiral, waterfall) that could be used on a single engineering effort
 - Accommodate the need for unanticipated or other event-driven execution of processes to resolve issues and respond to changes that occur during the engineering effort
- While the life cycle processes and activities are restated from [ISO 15288], the tasks stated in this publication are neither a restatement of nor a one-for-one mapping to the tasks in [ISO 15288].

⁸⁹ Tailoring can occur as part of the project planning process at the start of the systems-engineering effort or in an ad hoc manner at any time during the engineering effort when situations and circumstances so dictate. Understanding the fundamentals of systems security engineering (i.e., the science underpinning the discipline) helps to inform the tailoring process whenever it occurs during the system life cycle. The INCOSE Systems Engineering Handbook provides additional guidance on how to tailor the systems engineering processes [INCOSE14].

2933

2934

2935

2936

This publication focuses on the security contributions to the processes. The tasks are titled to reflect these contributions. In some cases, tasks have been added to address the range of outcomes appropriate for achieving trustworthy secure system objectives.

- The descriptions of the system life cycle processes assume that sufficient time, funding, and human and material resources are available to ensure the complete application of the processes within the systems engineering effort. The processes represent the "standard of excellence" within which appropriate tailoring is accomplished to achieve realistic, optimal, and cost-effective results within the constraints imposed on the engineering team.
- Each of the system life cycle processes contains a set of *activities* and *tasks* that produce a set of security-focused *outcomes*. 90 These outcomes combine to deliver a system and corresponding body of evidence that serve as the basis to:
- Substantiate the security and the trustworthiness of the system
- Determine security risk across stakeholder concerns and with respect to the use of the system in support of mission or business objectives
- Help stakeholders decide which operational constraints are necessary to mitigate security risk
- Provide inputs to other processes associated with delivering the system
- Support the system throughout the stages of its life cycle⁹¹
- 2946 Each system life cycle process description has the following sections:
- Life Cycle Purpose: Describes the goals of performing the process [ISO 15288]
- Security Purpose: Establishes what the process achieves from the security standpoint
- **Security Outcomes:** Expresses the security-relevant observable results expected from the successful performance of the process and the data generated by the process
- Security Activities and Tasks: Provides a set of security-relevant tasks that support achieving security outcomes for the process⁹²
- The following naming convention is established for the system life cycle processes. Each process is identified by a two-character designation (e.g., BA is the official designation for the <u>Business or Mission Analysis</u> process). Table G-1 lists the system life cycle processes and their associated two-character designators.

⁹⁰ Outcomes inform other processes including those external to the engineering effort such as the organizational life cycle processes of stakeholders and certification, authorization, or regulatory processes.

⁹¹ The body of evidence's comprehensiveness, depth, fidelity, credibility, and relevance are factors in achieving the desired level of assurance. The objective is a body of evidence sufficient to convince stakeholders that their assurance needs are satisfied.

⁹² The tasks are accomplished cooperatively within and across various roles of the organization, inclusive of systems security engineering. While this publication focuses on the scope and responsibility of systems security engineering, it is not the case that all aspects of every task are fulfilled by systems security engineering.

TABLE G-1: PROCESS NAMES AND DESIGNATORS

ID	PROCESS	ID	PROCESS
AQ	Acquisition	MS	Measurement
AR	System Architecture Definition	OP	Operation
BA	Business or Mission Analysis	PA	Project Assessment and Control
CM	Configuration Management	PL	Project Planning
DE	Design Definition	PM	Portfolio Management
DM	Decision Management	QA	Quality Assurance
DS	Disposal	QM	Quality Management
HR	Human Resource Management	RM	Risk Management
IF	Infrastructure Management	SA	System Analysis
IM	Information Management	SN	Stakeholder Needs and Requirements Definition
IN	Integration	SP	Supply
IP	Implementation	SR	System Requirements Definition
KM	Knowledge Management	TR	Transition
LM	Life Cycle Model Management	VA	Validation
MA	Maintenance	VE	Verification

The activities and tasks in each system life cycle process are uniquely identified using a two-character designation followed by a numerical designation. For example, the first activity in the <u>Stakeholder Needs and Requirements Definition</u> process is designated <u>SN-1</u>. The first two tasks within SN-1 are designated <u>SN-1.1</u> and <u>SN-1.2</u>, respectively. The identification of the activities and tasks within each system life cycle process provides for precise referencing and traceability among the process elements. Task descriptions may contain a *notes* section that provides additional information on considerations relevant to the successful execution of that task. A *references* section provides a list of pertinent publications related to the activity and is a source of content for additional information. Finally, a *related publications* section provides a list of documents that are related to the topic being addressed in the activity.

Note that the outcomes described in this publication are achieved by personnel, processes, and technology. Personnel conduct activities and tasks, such as those defined in the [ISO 15288] system life cycle processes, to produce outcomes that achieve the defined security objectives. No single personnel role is responsible for producing all outcomes stated in the system life cycle processes (i.e., the life cycle processes are not role-specific). Thus, multiple roles may contribute to a specific outcome.

Finally, this publication describes the systems engineering *considerations*, not the engineering responsibilities, to produce the specified outcomes. Systems engineering responsibilities reside with the organizations using this guidance, facilitating maximum flexibility for organizations to define, combine, and allocate responsibility to support executing the life cycle processes. No role or title is assigned any specific responsibility or possesses any specific authority. Figure G-2 provides an example of the types of personnel and roles that support the system life cycle processes. Each personnel category has a scope of authority, control, and responsibility and a variety of roles that collectively achieve the outcomes for the category. Collectively, the outcomes produced across all categories achieve the defined security objectives.

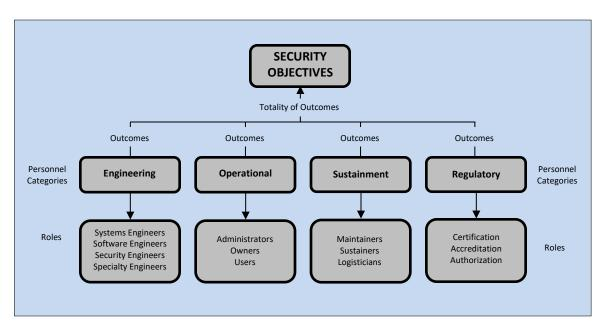


FIGURE G-2: TYPES OF PERSONNEL AND ROLES THAT SUPPORT LIFE CYCLE PROCESSES

G.2 PROCESS RELATIONSHIPS

Figure G-3 illustrates common logical relationships among process groups and processes that can be used as a framework and altered as necessary as part of tailoring.

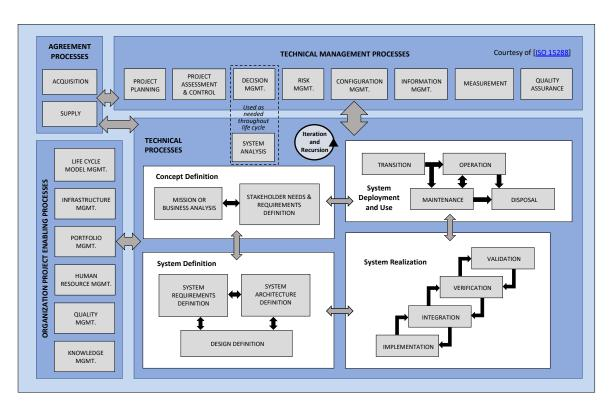


FIGURE G-3: RELATIONSHIPS AMONG PROCESSES

3030 Process relationships are further illustrated by the "use cases" in [ISO 24748-2]. Three prominent 3031 use cases include: 3032 Establish a formal agreement (ISO 24748-2, Section 6.7.1) 3033 Agreements between organizations, between projects, and for work efforts within a 3034 project 3035 Commonly a formal contract between an acquirer and the supplier, including a prime 3036 contractor and its subcontractors 3037 Satisfy an agreement (ISO 24748-2, Section 6.7.1.2) 3038 Processes to satisfy the agreement, including information a supplying organization 3039 provides the acquiring organization to ensure compliance with the agreement 3040 Engineer a system of interest (ISO 24748-2, Section 6.7.4)93 3041 Relationships among the technical processes (Appendix H) 3042 This use case often supports satisfying an agreement 3043 For more information on system life cycle processes and their relationships, refer to [ISO 15288], 3044 [IEEE 15288-1], [ISO 24748-1], [ISO 24748-2], [ISO 21840], [INCOSE14], and [SEBoK]. [ISO 12207] 3045 discusses the processes for software intensive systems. [NASA07], [NASA16], and [NASA18] may 3046 also be helpful.

⁹³ The application of technical processes for engineering a system of interest will occur recursively to realize subsystems and system elements. See Annex A of [ISO 24748-1] for additional details.

3047 APPENDIX H

TECHNICAL PROCESSES

- 3049 SECURITY-RELEVANT CONSIDERATIONS AND CONTRIBUTIONS
- This appendix contains the *Technical Processes* from [ISO 15288] including the security-relevant
- considerations and contributions for the purpose, outcomes, activities, and tasks. The processes
- 3052 include:

3048

- 3053 Business and Mission Analysis
- Stakeholder Needs and Requirements Definition
- 3055 System Requirements Definition
- 3056 System Architecture Definition
- 3057 Design Definition
- 3058 System Analysis
- 3059 Implementation
- 3060 Integration
- 3061 Verification
- 3062 Transition
- 3063 Validation
- 3064 Operation
- 3065 Maintenance
- 3066 Disposal
- As noted in Section G.2, the application of these processes at any life cycle stage is described in
- 3068 [ISO 24748-1]. It has a complete set of example stages and stage outcomes for enacting technical
- 3069 processes within system and software life cycles.

3070 H.1 BUSINESS OR MISSION ANALYSIS

- 3071 The purpose of the Business or Mission Analysis process is to define the overall strategic problem
- or opportunity, characterize the solution space, and determine potential solution class(es) that
- can address a problem or take advantage of an opportunity.
- 3074 [ISO 15288] Reprinted with permission from IEEE, Copyright IEEE 2015, All rights reserved.

3075 **Security Purpose**

- Define the security aspects related to the strategic problems or opportunities.
- Identify the security objectives, concerns, and constraints that inform the potential solution classes.

3079 Security Outcomes

- Security aspects of the strategic problem or opportunity space are defined.
- Security aspects of the solution space are characterized.
- The definition of the preliminary operational concepts and other concepts in the life cycle stages are informed by the security aspects of the problem or opportunity space.
- Alternative solution classes are analyzed considering identified security aspects.
- Selection of the preferred alternative solution class(es) is informed by the security aspects of the solution space.
- Enabling systems or services needed for the security aspects of business or mission analysis are available.
- Traceability of the security aspects of the strategic problems and opportunities to the preferred alternative solution classes is established.

Security Activities and Tasks

3091

3095

3096

3097

3098

- 3092 **BA-1** PREPARE FOR BUSINESS OR MISSION ANALYSIS
- 3093 BA-1.1 Identify the security aspects for enabling systems or services needed to support business or mission analysis.
 - **BA-1.2** Identify and plan for enabling systems or services needed to support the security aspects of business or mission analysis.
 - **BA-1.3** Obtain or acquire access to the security aspects of enabling systems or services to be used in business or mission analysis.
- 3099 **References:** [ISO 15288, Sec. 6.4.1.3 a)]; [INCOSE23].
- 3100 BA-2 DEFINE THE PROBLEM OR OPPORTUNITY SPACE
- 3101 BA-2.1 Analyze the problems or opportunities in the context of the security-relevant trade space factors.
- 3103 *Note:* The security-relevant trade space factors are analyzed within the context of all factors, 3104 including factors related to loss tolerances. The results of the analyses inform decisions on the 3105 suitability and feasibility of alternative options to be pursued.
- 3106 BA-2.2 Define the security aspects of the mission, business, or operational problem or opportunity to be addressed by the solution class(es).
- 3108 *Note:* Information is elicited from stakeholders to acquire an understanding of the mission, 3109 business, or operational problem or opportunity from a system security perspective. Security 3110 aspects include security objectives, concerns, and constraints.
- 3111 References: [ISO 15288, Sec. 6.4.1.3 b)]; [ISO 15026-1]; [ISO 15026-2]; [ISO 15026-3]; [ISO
- 3113 BA-3 CHARACTERIZE THE SOLUTION SPACE
- BA-3.1 Define the security aspects of the preliminary operational concepts and other concepts in life cycle stages.

3116 Note 1: Security operational concepts include modes of secure operation, security-relevant 3117 operational scenarios and use cases, and secure usage within a mission area or line of business. 3118 Note 2: Security aspects are integrated into the life cycle concepts and used to support feasibility 3119 analysis and the evaluation of candidate alternative solution classes. 3120 **BA-3.2** Identify the security aspects of the alternative solution classes. 3121 References: [ISO 15288, Sec. 6.4.1.3 c)]; [ISO 42010]; [ISO 24748-1]; [INCOSE23]. 3122 BA-4 **EVALUATE ALTERNATIVE SOLUTION CLASSES** 3123 **BA-4.1** Assess each alternative solution class while considering the identified security aspects. 3124 BA-4.2 Select the preferred alternative solution class (or classes) based on the identified security 3125 aspects, trade space factors, and other criteria defined by the organization. 3126 BA-4.3 Provide security-relevant feedback to strategic level life cycle concepts to reflect the 3127 selected solution class(es). 3128 References: [ISO 15288, Sec. 6.4.1.3 d)]; [ISO 42010]; [ISO 24748-1]; [INCOSE23]. 3129 MANAGE THE BUSINESS OR MISSION ANALYSIS BA-5 3130 **BA-5.1** Maintain traceability of the security aspects of business or mission analysis. 3131 Note: Bidirectional traceability is maintained between identified security aspects and supporting 3132 security data associated with the problems and opportunities, proposed solution class or classes, 3133 and organizational strategy. 3134 **BA-5.2** Provide the security-relevant artifacts that have been selected for baselines. 3135 References: [ISO 15288, Sec. 6.4.1.3 e)]; [ISO 42010]; [ISO 24748-1]. 3136 H.2 STAKEHOLDER NEEDS AND REQUIREMENTS DEFINITION 3137 The purpose of the Stakeholder Needs and Requirements Definition process is to define the 3138 stakeholder requirements for a system that can provide the capabilities needed by users and 3139 other stakeholders in a defined environment. 3140 [ISO 15288] Reprinted with permission from IEEE, Copyright IEEE 2015, All rights reserved. 3141 **Security Purpose** 3142 Identify the protection needs associated with the stakeholder needs and requirements for a 3143 system that can protect the capabilities needed by users and other stakeholders in a defined 3144 environment. 3145 **Security Outcomes**

- Security-relevant stakeholders of the system are identified.
- Security concerns of stakeholders are identified.
- Required characteristics and context for the secure use of capabilities for system life cycle concepts in system life cycle stages are defined.
- Stakeholder assets and asset classes are identified.
- Adversity presented by the environment is characterized.

- Asset protection priorities are determined.
- Stakeholder protection needs are defined.
- Security-driven and security-informed constraints on a system are identified.
- Prioritized stakeholder protection needs are transformed into stakeholder requirements.
- Security-oriented performance measures and quality characteristics are defined.
- Stakeholder agreement that their protection needs and expectations are adequately reflected in the requirements is achieved.
- Enabling systems or services needed for the security aspects of stakeholder needs and requirements definition are available.
- Traceability of stakeholder requirements to stakeholders and their protection needs is established.

Security Activities and Tasks

3163

3175

3176

3177

3178

- 3164 **SN-1** PREPARE FOR STAKEHOLDER NEEDS AND REQUIREMENTS DEFINITION
- 3165 **SN-1.1** Identify the stakeholders and their security concerns.
- 3166 *Note 1:* All stakeholders have security concerns, whether implicit or explicit.
- Note 2: This includes stakeholders who represent milestone decision authority, regulatory, certification, authorization, acceptance, and similar organizations with specific security-relevant decision-making authority and responsibilities.
- 3170 SN-1.2 Define the stakeholder protection needs and requirements definition strategy.
- 3171 *Note:* The strategy includes addressing how consensus about protection needs and requirements is to be achieved among stakeholders with opposing interests.
- 3173 SN-1.3 Identify the security aspects for enabling systems or services needed to support stakeholder needs and requirements definition.
 - **SN-1.4** Identify and plan for enabling systems or services needed to support the security aspects of stakeholder needs and requirements definition.
 - **SN-1.5** Obtain or acquire access to the security aspects of enabling systems or services to be used in stakeholder needs and requirements definition.
- 3179 **References:** [ISO 15288, Sec. 6.4.2.3 a)]; [ISO 15026-1]; [ISO 15026-2]; [ISO 15026-3]; [ISO 15026-3]; [ISO 15026-3]; [ISO 12207, Sec. 6.4.1.3.1]; [ISO 21827]; [INCOSE23].
- 3181 SN-2 DEVELOP THE OPERATIONAL AND OTHER LIFE CYCLE CONCEPTS
- 3182 SN-2.1 Define a representative set of scenarios to identify required protection capabilities and security measures that correspond to anticipated operational and other life cycle concepts.
- Note: The scenarios reflect how the system is intended to behave in the intended operational environments. Scenarios also help to identify security-driven changes to life cycle concepts.
- SN-2.2 Characterize the security aspects of the operational environments and the intended users.

3223

3224

3225

3226

3227

3189 Note 1: This includes distinguishing what is and is not known about adversity within the operational 3190 environments. 3191 Note 2: This includes the trust expectations for users to address insider threat concerns. If a user 3192 security aspect cannot be obtained or there is uncertainty about the trust of users, it will 3193 significantly drive design and the operational procedure to complement the design. 3194 SN-2.3 Identify the interactions among entities (e.g., personnel, enabling and other interfacing 3195 systems) and the system and security-relevant factors affecting the interactions. 3196 Note: The interactions among entities and the system and the factors affecting the interactions 3197 need to be understood to inform engineering efforts. Factors influencing the interactions include 3198 the environment of the system of interest and any system of systems the system of interest 3199 belongs to, as well as the characterization of the entities with which the system interacts. 3200 **SN-2.4** Identify the security-relevant constraints on a system solution. 3201 References: [ISO 15288, Sec. 6.4.2.3 c)]; [ISO 15026-1]; [ISO 15026-2]; [ISO 15026-3]; [ISO 15026-3]; 3202 4]; [ISO 18152]; [ISO 25060]; [ISO 25063]; [ISO 29148]; [ISO 9241]; [ISO 21827]; [ISO 25010]; 3203 [INCOSE23]. 3204 SN-3 **DEFINE STAKEHOLDER NEEDS** 3205 SN-3.1 Define the rules capturing authorized and intended interactions, behaviors, and 3206 outcomes. 3207 Note: The life cycle concepts and their context inform the rules. 3208 **SN-3.2** Identify stakeholder assets and asset classes. 3209 **SN-3.3** Identify loss concerns for each identified asset and each asset class. 3210 **SN-3.4** Prioritize assets based on the adverse consequence of asset loss. 3211 **SN-3.5** Determine adversities present in the environment. 3212 Note: Environments that expose the system to potential adversities can include test, operational, 3213 maintenance, and logistical environments. The adversities need to be avoided when possible and 3214 protected against otherwise. 3215 **SN-3.6** Identify stakeholder protection needs. 3216 *Note:* Protection needs include their success criteria, such as measures of effectiveness (MOEs). 3217 **SN-3.7** Prioritize and down-select the stakeholder protection needs. 3218 **SN-3.8** Record the stakeholder protection needs and rationale. 3219 References: [ISO 15288, Sec. 6.4.2.3 b)]; [ISO 15026-1]; [ISO 15026-2]; [ISO 15026-3]; [ISO 15026-3]; 3220 4]; [ISO 25063]; [ISO 21827]; [ISO 18152]; [ISO 25010]; [ISO 29148]. 3221 TRANSFORM STAKEHOLDER NEEDS INTO STAKEHOLDER REQUIREMENTS SN-4 3222 **SN-4.1** Identify the security-relevant constraints on a system solution.

APPENDIX H PAGE 134

protection needs.

3]; [ISO 27034-1]; [ISO 29148].

SN-4.2 Define stakeholder requirements in a manner consistent with security aspects and

References: [ISO 15288, Sec. 6.4.2.3 d)]; [ISO 15026-1]; [ISO 15026-2]; [ISO 15026-3]; [ISO 15026-3];

4]; [ISO 25030]; [ISO 12207, Sec. 6.4.1.3.2]; [ISO 21827]; [ISO 15408-1]; [ISO 15408-2]; [ISO 15408-

3228	SN-5	ANALYZE STAKEHOLDER NEEDS AND REQUIREMENTS
3229		SN-5.1 Analyze the set of stakeholder requirements with respect to the protection needs.
3230 3231 3232 3233 3234		<i>Note:</i> The stakeholder requirements are analyzed to determine if the protection needs are accurately and comprehensively expressed in both individual requirements and the set of requirements. Potential analysis characteristics include that the requirements: (1) are necessary, complete, succinct, and implementation-free, and (2) comprehensively address the protection needs.
3235 3236		SN-5.2 Define security-relevant performance and assurance measures that enable the assessment of technical achievement and their relative criticality.
3237 3238		<i>Note:</i> Determining the relative criticality of measures (e.g., measures of effectiveness) captures technical achievements and reflects stakeholder priorities.
3239 3240 3241		SN-5.3 Provide feedback to applicable stakeholders from the analyzed requirements to validate that their protection needs and expectations have been adequately captured and expressed.
3242		SN-5.4 Resolve stakeholder requirements issues related to protection needs.
3243 3244		<i>Note:</i> Any change to stakeholder requirements signifies a need to reassess protection needs and determine if any subsequent changes are required.
3245 3246		References: [ISO 15288, Sec. 6.4.2.3 e)]; [ISO 15026-1]; [ISO 15026-2]; [ISO 15026-3]; [ISO 15026-4]; [ISO 15939]; [ISO 29148]; [INCOSE10]; [ISO 12207, Sec. 6.4.1.3.3]; [ISO 21827].
3247	SN-6	MANAGE THE STAKEHOLDER NEEDS AND REQUIREMENTS DEFINITION
3248 3249		SN-6.1 Obtain explicit agreement that the stakeholder requirements satisfactorily address protection needs.
3250		SN-6.2 Record asset protection data.
3251 3252		SN-6.3 Maintain traceability between stakeholder protection needs and stakeholder requirements.
3253		SN-6.4 Provide the security-relevant artifacts that have been selected for baselines.
3254		References: [ISO 15288, Sec. 6.4.2.3 f)]; [ISO 12207, Sec. 6.4.1.3.4, Sec. 6.4.1.3.5]; [ISO 21827].
3255	Н.3	SYSTEM REQUIREMENTS DEFINITION
3256 3257 3258	orient	irpose of the <i>System Requirements Definition</i> process is to transform the stakeholder, usered view of desired capabilities into a technical view of a solution that meets the operational of the user.
3259	[<u>ISO 157</u>	Reprinted with permission from IEEE, Copyright IEEE 2015, All rights reserved.
3260	Securi	ty Purpose
3261	• Pr	ovide an accurate and complete representation of stakeholder protection needs (as

3263 Security Outcomes

3262

3264

3265

• Security aspects of the system description – including system interfaces, functions, and boundaries for a system solution – are defined.

expressed in the stakeholder requirements) in the system requirements.

- Security-relevant system requirements and security-driven design constraints are defined.
- Security performance measures are defined.
- Security aspects of the system requirements are analyzed.
- Enabling systems or services needed for the security aspects of the system requirements definition are available.
- Traceability of the security aspects of system requirements and associated security-relevant constraints to stakeholder requirements is established.

Security Activities and Tasks

3273

3275

3276

3277

3278

3279

3280

3281

3282

3288

3289

3274 SR-1 PREPARE FOR SYSTEM REQUIREMENTS DEFINITION

SR-1.1 Define the security aspects of the intended behavior and outcomes at the functional boundary of the system.

Note: The intended behavior and security properties to be realized at the functional boundary consider the characteristics of the capability provided or used, the characteristics of the entities that interact with the system of interest at the functional boundary, and the associated assurance needs.

- **SR-1.2** Define the security domains of the system and their correlation to the functional boundaries of the system.
- 3283 SR-1.3 Define the security aspects of the system requirements definition strategy.
- 3284 SR-1.4 Identify the security aspects for enabling systems or services needed to support system requirements definition.
- 3286 SR-1.5 Identify and plan for enabling systems or services needed to support the security aspects of system requirements definition.
 - **SR-1.6** Obtain or acquire access to the security aspects of enabling systems or services to be used in system requirements definition.
- 3290 **References:** [ISO 15288, Sec. 6.4.3.3 a)]; [ISO 15026-1]; [ISO 15026-2]; [ISO 15026-3]; [I

3292 SR-2 DEFINE SYSTEM REQUIREMENTS

- 3293 **SR-2.1** Define each security function that the system is required to perform.
- 3294 Note: Security functions are defined for all system states, modes, and conditions of system 3295 operation and use, including the associated transitions between system states and modes. Security 3296 functions include those oriented to delivery of capability and the ability of the system to execute while preserving its inherent security characteristics.
- 3298 SR-2.2 Define the security aspects of each function that the system is required to perform.
- 3299 *Note:* This includes the need for other system functions to be non-interfering (Section D.4.1).
- 3300 SR-2.3 Define necessary security-driven implementation constraints.
- 3301 Note: Security-driven constraints on the system are from adversity, uncertainty, and risk, considering performance objectives and assurance needs. These constraints are informed by stakeholder requirements, the system architecture definition, and solution limitations across the life cycle.

3305		SR-2.4 Define necessary constraints on security implementation.
3306 3307		<i>Note:</i> Constraints on security implementation are to satisfy expectations for non-security capability and performance.
3308		SR-2.5 Define system security requirements and rationale.
3309 3310 3311		<i>Note:</i> System security requirements include security capability and functional requirements, security performance and effectiveness requirements, security assurance requirements, and implementation constraints (SR-2.3 and SR-2.4 outcomes expressed as requirements).
3312		SR-2.6 Apply security metadata to the system security requirements.
3313 3314		<i>Note:</i> Metadata enables identification and traceability to support analysis of completeness and consistency to determine security impact when requirements change.
3315 3316 3317		References: [ISO 15288, Sec. 6.4.3.3 b)]; [ISO 15026-1]; [ISO 15026-2]; [ISO 15026-3]; [ISO 15026-4]; [ISO 27036-1]; [ISO 27036-2]; [ISO 27036-3]; [ISO 29148]; [ISO 25030]; [ISO 12207, Sec. 6.4.2.3.1]; [ISO 15408-1]; [ISO 15408-2]; [ISO 15408-3]; [ISO 21827]; [ISO 27034-1]; [INCOSE23].
3318	SR-3	ANALYZE SYSTEM REQUIREMENTS
3319		SR-3.1 Analyze the complete set of system requirements in consideration of security concerns.
3320 3321 3322 3323		<i>Note:</i> Requirements are analyzed to ensure that individual and combinations of requirements fully and properly capture security protection and security-constraint considerations. Rationale is captured to support analysis conclusions and provides a basis to conclude that the analysis has the proper perspective and is fully aware of assumptions made. See Appendix C .
3324 3325		SR-3.2 Define security-driven performance and assurance measures that enable the assessment of technical achievement.
3326 3327 3328		<i>Note:</i> Each security-driven performance measure (e.g., measure of performance and technical performance measure) is analyzed to help ensure that system requirements are met and project cost, schedule, or performance risk associated with any non-compliance is identified.
3329 3330		SR-3.3 Provide feedback from the analyzed system requirements to applicable stakeholders for security-relevant reviews.
3331		SR-3.4 Resolve system requirements security issues.
3332 3333		References: [ISO 15288, Sec. 6.4.3.3 c)]; [ISO 15026-1]; [ISO 15026-2]; [ISO 15026-3]; [ISO 15026-4]; [ISO 15939]; [ISO 29148]; [ISO 12207, Sec. 6.4.2.3.2]; [ISO 21827]; [INCOSE10]; [INCOSE23].
3334	SR-4	MANAGE THE SYSTEM REQUIREMENTS
3335		SR-4.1 Obtain explicit agreement that system requirements express protection needs.
3336		SR-4.2 Record key security-relevant system requirement decisions and the rationale.
3337		SR-4.3 Maintain traceability of system requirements to their security-relevant aspects.
3338 3339 3340 3341 3342		<i>Note:</i> The traceability of system requirements to protection needs; stakeholder requirements; architecture elements; interface definitions; analysis results; verification methods; and all allocated, decomposed, and <i>derived requirements</i> (in their system, system element, security protection, and security-driven constraint forms); risk and loss tolerance; and assurance and trustworthiness objectives is maintained.
3343		SR-4.4 Provide the security-relevant artifacts that have been selected for baselines.
3344 3345		References: [ISO 15288, Sec. 6.4.3.3 d)]; [ISO 15026-1]; [ISO 15026-2]; [ISO 15026-3]; [ISO 15

H.4 SYSTEM ARCHITECTURE DEFINITION

- The purpose of the *System Architecture Definition* process is to generate system architecture alternatives, to select one or more alternative(s) that frame stakeholder concerns and meet
- 2240 alternatives, to select one of more alternative(s) that frame stakeholder concerns and in
- 3349 system requirements, and to express this in a set of consistent views and models.
- 3350 [ISO 15288] Reprinted with permission from IEEE, Copyright IEEE 2015, All rights reserved.

3351 **Security Purpose**

3346

3369

3376

3377

- Generate the architectural concepts and properties of system architecture alternatives for the system protection capability that frame stakeholder protection concerns and meet system requirements.
- Express the architectural concepts and properties in a set of consistent views and models.
- Provide the security aspects used to select one or more architecture alternatives.

3357 **Security Outcomes**

- The problem space is refined with respect to key stakeholder security concerns.
- Alignment of the architecture with applicable security policies, directives, objectives, and constraints is achieved.
- Concepts, properties, characteristics, behaviors, functions, and constraints that are significant to security-relevant architecture decisions about the system are allocated to architectural entities.
- Identified stakeholder protection concerns are addressed by the system architecture.
- Traceability of the security aspects of system architecture elements to key architecturally relevant stakeholder and system requirements is established.
- Security aspects of architecture views and models of the system are developed.
- Security aspects of system elements, their interactions, and their interfaces are defined.

Security Activities and Tasks

- 3370 **AR-1** PREPARE FOR SYSTEM ARCHITECTURE DEFINITION
- 3371 AR-1.1 Define the security aspects of the system architecture definition strategy.
- 3372 AR-1.2 Identify the set of existing security-relevant architectures or reference architectures that may have direct applicability and are to be used as guiding oversight.
- 3374 AR-1.3 Establish the security aspects of the architecture description framework(s), viewpoints, and modeling templates to be used throughout the system architecture definition effort.
 - **AR-1.4** Establish security-specific viewpoints and modeling templates to be used throughout the system architecture definition effort.
- 3378 AR-1.5 Determine the security evaluation objectives and criteria with respect to the concerns of key stakeholders.
- 3380 AR-1.6 Determine security evaluation methods and integrate with evaluation objectives and criteria.

AR-1.7 Collect and review security evaluation-related information.
AR-1.8 Identify the security aspects for enabling systems or services needed to support system architecture definition.
AR-1.9 Identify and plan for enabling systems or services needed to support the security aspects of system architecture definition.
AR-1.10 Obtain or acquire access to the security aspects of enabling systems or services to be used in system architecture definition.
References: [ISO 15288, Sec. 6.4.4.3 a)]; [ISO 15026-1]; [ISO 15026-2]; [ISO 15026-3]; [ISO 15026-3]; [ISO 42010]; [ISO 42020]; [ISO 21827].
CREATE THE SYSTEM ARCHITECTURE CANDIDATE(S)
AR-2.1 Establish the security aspects of architecture objectives and critical success criteria.
AR-2.2 Synthesize potential trustworthy secure solution(s) in the solution space.
AR-2.3 Characterize aspects of trustworthy secure solutions and the trade space.
AR-2.4 Formulate trustworthy secure candidate architecture(s).
AR-2.5 Capture trustworthy secure architecture concepts and properties.
AR-2.6 Relate the candidate architecture(s) to other architectures and relevant affected entities to help ensure the consistency of trustworthy secure architecture concepts and properties.
AR-2.7 Coordinate the secure use of the candidate architecture(s) by intended users.
AR-2.8 Develop the security aspects of the models and views of the candidate architecture(s).
<i>Note:</i> The following are typical considerations to define the security aspects of the system context and boundaries in terms of interfaces and interactions between entities:
 Definition of the system security context and security boundaries in terms of interfaces and interactions with external entities
 The identification of architectural entities and relationships between entities that address key stakeholder protection concerns and system security requirements
 The allocation of security concepts, security properties, security characteristics, secure behaviors, security functions, or security constraints that are significant to architecture decisions of the system to architectural entities
 Composition of views from the models in accordance with identified viewpoints to express how the architecture addresses stakeholder protection concerns and meets stakeholder and system security requirements
- Harmonization of the architecture models and views
AR-2.9 Coordinate secure use of the architecture by intended users.
References: [ISO 15288, Sec. 6.4.4.3 a)]; [ISO 15026-1]; [ISO 15026-2]; [ISO 15026-3]; [ISO 15026-4]; [ISO 42010]; [ISO 42020]; [ISO 21827].
EVALUATE THE SYSTEM ARCHITECTURE CANDIDATE(S)
AR-3.1 Analyze trustworthy secure architecture concepts and properties and assess the value of the architecture in meeting stakeholder security protection concerns.
AR-3.2 Characterize the candidate architecture(s) based on trustworthy secure analysis results.
AR-3.3 Formulate security-relevant evaluation findings and recommendations.

3423 AR-3.4 Capture and communicate security-relevant evaluation results. 3424 **AR-3.5** Relate the architecture to the other architectures and to relevant affected entities to help 3425 ensure consistency in the trustworthy secure system architecture. 3426 References: [ISO 15288, Sec. 6.4.4.3 c)]; [ISO 15026-1]; [ISO 15026-2]; [ISO 15026-3]; [ISO 15026-3] 3427 4]; [ISO 42010]; [ISO 42020]. 3428 Related Publications: [ISO 21827]. 3429 MANAGE THE RESULTS OF SYSTEM ARCHITECTURE DEFINITION AR-4 3430 **AR-4.1** Obtain agreement on the security aspects of the architecture. 3431 **AR-4.2** Record key security-relevant system architecture decisions and the rationale. 3432 **AR-4.3** Maintain the traceability of the security aspects of the system architecture. 3433 **AR-4.4** Provide the security-relevant artifacts that have been selected for baselines. 3434 AR-4.5 Provide support to organizational architecture governance and architecture management 3435 efforts. 3436 References: [ISO 15288, Sec. 6.4.4.3 f)]; [ISO 15026-1]; [ISO 15026-2]; [ISO 15026-3]; [ISO 15026-3437 4]; [ISO 42010]; [ISO 42020]; [ISO 21827]. 3438 **H.5 DESIGN DEFINITION** 3439 The purpose of the Design Definition process is to provide sufficient data and information about 3440 the system and its elements to realize the solution in accordance with the system requirements 3441 and architecture. 3442 [ISO 15288] Reprinted with permission from IEEE, Copyright IEEE 2015, All rights reserved. 3443 **Security Purpose** 3444 Provide sufficient detailed data and information about the security aspects of the system and 3445 its elements to realize a trustworthy secure solution in accordance with the system 3446 requirements and architecture. 3447 **Security Outcomes** 3448 Security aspects of design alternatives for system elements are assessed. 3449 System requirements are allocated to address their security aspects. 3450 Security interfaces and security aspects of interfaces between system elements composing 3451 the system are defined. 3452 Security design characteristics of each system element are defined. 3453 Enabling systems or services for the security aspects of design definition are available. 3454 Traceability of security design characteristics is established. 3455 **Security Activities and Tasks** 3456 PREPARE FOR DESIGN DEFINITION DE-1 3457 **DE-1.1** Establish the trustworthy secure aspects of the design definition strategy.

3458 3459		DE-1.2	Determine the security technologies required for each system element composing the system.
3460 3461		DE-1.3	Identify the security concerns associated with each technology required for each system element.
3462 3463			This includes the security concerns due to vulnerability within or enabled by the supply nvolved with acquisition of the technologies.
3464		Note 2:	The concerns may have associated risks to record and track.
3465 3466		DE-1.4	Determine the necessary security and trustworthiness categories of system characteristics represented in the design.
3467		DE-1.5	Define the principles for trustworthy secure evolution of the system design.
3468 3469		DE-1.6	Identify the security aspects for enabling systems or services needed to support design definition.
3470 3471		DE-1.7	Identify and plan for enabling systems or services needed to support the security aspects of design definition.
3472 3473		DE-1.8	Obtain or acquire access to the security aspects of enabling systems or services to be used in design definition.
3474 3475			ices: [ISO 15288, Sec. 6.4.5.3 a)]; [ISO 15026-1]; [ISO 15026-2]; [ISO 15026-3]; [ISO 15026-3].
3476	DE-2	CREATE	THE SYSTEM DESIGN
3477		DE-2.1	Allocate security requirements to system elements.
3478		DE-2.2	Transform security-relevant architectural entities and relationships into design elements.
3479 3480		DE-2.3	Transform security-relevant architectural characteristics into trustworthy secure design characteristics.
3481		Note: Tl	he characteristics include or reflect the expected level of assurance.
3482		DE-2.4	Define the necessary trustworthy secure design enablers.
3483		DE-2.5	Examine trustworthy secure design alternatives.
3484 3485		DE-2.6	Refine or define the security aspects of interfaces between system elements and with external entities.
3486 3487 3488 3489		security compor	ne details of the defined interfaces are refined to include the security aspects. These include and security-driven constraints applied to interfaces, interactions, and behavior between nents and with external entities such as interfacing systems (Section 2.1.2), peripheral, and humans interacting with the system.
3490		DE-2.7	Develop the security aspects of design artifacts.
3491 3492			esign artifacts include general and security-specific specifications, data sheets, databases, cuments.
3493		DE-2.8	Capture the security aspects of the design.
3494 3495 3496		<u>4</u>]; [<u>ISO</u>	nces: [ISO 15288, Sec. 6.4.5.3 b)]; [ISO 15026-1]; [ISO 15026-2]; [ISO 15026-3]; [ISO 15026-12207, Sec. 6.4.3.3.1, Sec. 7.1.4.3.1]; [ISO 27034-1]; [ISO 15408-1]; [ISO 15408-2]; [ISO 15028]; [ISO 21827].

3497	DE-3	EVALUT	EVALUTE THE SYSTEM DESIGN		
3498 3499		DE-3.1	Analyze each system design alternative against criteria developed from expected trustworthy secure design properties and characteristics.		
3500 3501		DE-3.2	Assess each system design alternative for how well it meets stakeholder protection needs and the security aspects of the system requirements.		
3502 3503		DE-3.3	Combine the security analyses and assessments in the overall evaluation to select a preferred design solution.		
3504 3505			ices: [ISO 15288, Sec. 6.4.5.3 c)]; [ISO 15026-1]; [ISO 15026-2]; [ISO 15026-3]; [ISO 15026-3]; [ISO 15026-3]; [ISO 27034-1]; [ISO 21827].		
3506	DE-4	MANAG	SE THE RESULTS OF DESIGN DEFINITION		
3507		DE-4.1	Obtain agreement on the security aspects of the design.		
3508		DE-4.2	Map the trustworthy secure design characteristics to the system elements.		
3509		DE-4.3	Record the trustworthy secure design decisions and the rationale.		
3510		DE-4.4	Maintain traceability of the security aspects of the system design.		
3511 3512 3513		security	raceability is maintained between the trustworthy secure design characteristics and the architectural entities, system element requirements, interface definitions, analysis results, ification and validation methods or techniques.		
3514		DE-4.5	Provide the security-relevant artifacts that have been selected for baselines.		
3515		Referen	ices: [ISO 15288, Sec. 6.4.5.3 d)]; [ISO 15408-1]; [ISO 15408-2]; [ISO 15408-3]; [ISO 21827].		
3516	H.6	SYSTEM	M ANALYSIS		
3517 3518		•	the <i>System Analysis</i> process is to provide a rigorous basis of information and data derstanding to aid decision-making and technical assessments across the life cycle.		
3519	[<u>ISO 15</u>	<mark>288</mark>] Reprin	ated with permission from IEEE, Copyright IEEE 2015, All rights reserved.		
3520	Secur	ity Purpos	se		
3521 3522	 Produce a rigorous basis of data and information for the technical understanding of security aspects to aid decision-making and technical assessments across the life cycle. 				
3523	Secur	ity Outco	mes		
3524	• Se	ecurity asp	pects of system analysis needs are identified.		
2525	_		and the first of the second of		

- Security aspects of system analysis assumptions and results are validated.
- 3526 System analysis results provided for all decisions or technical assessment needs include security aspects.
- Enabling systems or services for the security aspects of system analysis are available.
- Traceability of the security aspects of the system analysis results is established.

3530	Securi	ty Activities and Tasks		
3531	SA-1	PREPARE FOR SYSTEM ANALYSIS		
3532		SA-1.1 Define the security aspects of the system analysis strategy.		
3533		SA-1.2 Identify the security aspects of the problem or question that require system analysis.		
3534 3535		<i>Note:</i> The problem or question may not be driven by or have obvious security consideration or aspects.		
3536		SA-1.3 Identify the security-relevant stakeholders of the system analysis.		
3537 3538		SA-1.4 Define the scope, objectives, level of fidelity, level of rigor, and level of assurance for the security aspects of system analysis.		
3539		SA-1.5 Select the methods to address the security aspects of system analysis.		
3540 3541		SA-1.6 Identify the security aspects for enabling systems or services needed to support system analysis.		
3542 3543		SA-1.7 Identify and plan for enabling systems or services needed to support the security aspects of system analysis.		
3544 3545		SA-1.8 Obtain or acquire access to the security aspects of enabling systems or services to be used in system analysis.		
3546		SA-1.9 Identify and validate security-relevant assumptions.		
3547 3548		Note 1: This includes assumptions derived from the limits of certainty: what is known, what is insufficiently known, and what is unknown.		
3549		Note 2: Assumptions that cannot be validated represent uncertainty and potential risk.		
3550		SA-1.10 Plan for and collect the data and inputs needed for the security aspects of the analysis.		
3551 3552		References: [ISO 15288, Sec. 6.4.6.3 a)]; [ISO 15026-1]; [ISO 15026-2]; [ISO 15026-3]; [ISO 15		
3553	SA-2	PERFORM SYSTEM ANALYSIS		
3554 3555		SA-2.1 Apply the selected analysis methods to perform the required security-relevant aspects of system analysis.		
3556		SA-2.2 Review analysis results for security-relevant quality and validity.		
3557 3558		<i>Note:</i> The results are coordinated with associated and previously completed security-relevant analyses. Trustworthiness of the results is determined with the review.		
3559 3560		SA-2.3 Establish conclusions and recommendations for the security aspects of the system analysis.		
3561 3562		<i>Note:</i> Subject-matter experts are consulted and participate in the formulation of conclusions and recommendations.		
3563		SA-2.4 Record the results of the security aspects of the system analysis.		
3564 3565		References: [ISO 15288, Sec. 6.4.6.3 b)]; [ISO 12207, Sec. 7.1.2.3.1]; [ISO 27034-1]; [ISO 15408-1]; [ISO 15408-3]; [ISO 21827].		
3566	SA-3	MANAGE SYSTEM ANALYSIS		
3567		SA-3.1 Maintain traceability of the security aspects of the system analysis results.		

3568 Note: Bidirectional traceability captures the relationship between the security aspects of the 3569 system analysis results, the methods employed, the data used for the analysis, the assumptions, 3570 and the context that defines the problem or question addressed. 3571 **SA-3.2** Provide the security-relevant artifacts that have been selected for baselines. 3572 *Note:* This includes general artifacts and security-specific artifacts. 3573 References: [ISO 15288, Sec. 6.4.6.3 c)]; [ISO 15408-1]; [ISO 15408-2]; [ISO 15408-3]; [ISO 21827]. 3574 H.7 IMPLEMENTATION 3575 The purpose of the *Implementation* process is to realize a specified system element.

- 3576 [ISO 15288] Reprinted with permission from IEEE, Copyright IEEE 2015, All rights reserved.

3577 **Security Purpose**

3578

3579

3580

3581

3583

3584

3591

3592

3593

3594

3595

3596

3597

3598

3599

3600

3601

3602

3603

3604

3605

Transform system security requirements, architecture, and design (including interfaces) into actions that create a trustworthy secure system element according to the practices of the selected implementation technology using appropriate security and non-security technical specialties or disciplines.

3582 **Security Outcomes**

- Security-relevant implementation constraints that influence the requirements, architecture, or design are identified.
- 3585 A trustworthy secure system element is realized.
- 3586 System elements are securely packaged and stored.
- 3587 Enabling systems or services for the security aspects of implementation are available.
- 3588 Traceability of the security aspects of the implemented system elements is established.

3589 **Security Activities and Tasks**

3590 IP-1 PREPARE FOR IMPLEMENTATION

IP-1.1 Define the trustworthy secure aspects of the implementation strategy.

Note 1: These aspects apply to all system elements that are acquired new, built new, or reused (with or without modification). If the strategy is reuse, then the project needs to determine the extent, source, suitability, and trustworthiness for the purpose of the reused system elements. The implementation strategy includes procedures, fabrication processes, tools and equipment, tolerances, and verification uncertainties, which may introduce weaknesses and vulnerabilities. In the case of repeated system element implementation (e.g., mass production, replacement system elements), the procedures and fabrication processes are defined to achieve consistent and repeatable trustworthy producibility.

Note 2: The security aspects are informed by the targeted level of assurance, security verification uncertainties, and security concerns associated with implementation-related logistics, supply, and distribution of components.

Identify security-relevant constraints and objectives from implementation in the system security requirements, architecture and design characteristics, or implementation techniques.

3606 3607		IP-1.3	Identify the security aspects for enabling systems, services, and materials needed to support implementation.	
3608 3609		IP-1.4	Identify and plan for enabling systems, services, and materials needed to support the security aspects of implementation.	
3610 3611		IP-1.5	Obtain or acquire access to the security aspects of enabling systems, services, and materials to be used in implementation.	
3612 3613			nces: [ISO 15288, Sec. 6.4.7.3 a)]; [ISO 15026-1]; [ISO 15026-2]; [ISO 15026-3]; [ISO 15026-3]; [ISO 27036-2]; [ISO 27036-3].	
3614	IP-2	PERFORM IMPLEMENTATION		
3615 3616 3617		IP-2.1	Realize or adapt system elements in accordance with the security aspects of the implementation strategy and implementation procedures, as well as security-relevant constraints.	
3618		Note: S	ystem elements can include:	
3619 3620 3621		Cus	rdware and Software: Hardware and software elements are either acquired or fabricated. stom hardware fabrication and software development enable insight into the details of sign and implementation. These insights often translate to increased assurance.	
3622 3623 3624 3625 3626		sar tha to	quired hardware and software elements may not provide the opportunity to achieve the me insight into design and implementation and may offer more functionality and capability an required. The limits of what can be known about the internals of the elements translate a level of uncertainty about vulnerability and to the maximum assurance that can be nieved.	
3627 3628 3629 3630		be the	mware: Firmware exhibits properties of hardware and software. Firmware elements may acquired or may be developed to realize the software aspects and then fabricated to realize physical form of the hardware aspects. Firmware elements, therefore, adhere to the curity implementation considerations of both hardware and software elements.	
3631 3632 3633		sar	rvices: System elements implemented by obtaining or leasing services are subject to the me criteria used to acquire hardware, firmware, and software but must also address security asiderations associated with utilization and support resources.	
3634 3635 3636 3637		acc and	dization and Support Resources: The security considerations of services acquired or leased count for the specific roles and responsibilities of individuals of the service/lease provider definition that the theorem is account for all of the security requirements and constraints associated with definition, and sustainment of the service or capability being leased.	
3638		IP-2.2	Place the system element in a secure state for future use, as needed.	
3639 3640			his includes protection of the element while stored and in transit, as well as the packaging eling of the element.	
3641		IP-2.3	$\label{thm:conditional} \textbf{Record objective evidence that system elements meet the system security requirements}.$	
3642 3643			nces: [ISO 15288, Sec. 6.4.7.3 b)]; [ISO 15026-1]; [ISO 15026-2]; [ISO 15026-3]; [ISO 15026-3]; [ISO 27036-1]; [ISO 27036-2]; [ISO 27036-3]; [ISO 12207, Sec. 7.1.5.3.1]; [ISO 27034-1].	
3644	IP-3	MANAG	GE RESULTS OF IMPLEMENTATION	
3645		IP-3.1	Record the security aspects of implementation results and any anomalies encountered.	
3646		IP-3.2	Maintain traceability of the security aspects of implemented system elements.	

3678

3679

3680

3681

3682

IN-1.4

support integration.

3647 Note: Bidirectional traceability of the security aspects of the implemented system elements to the 3648 system security requirements, the security views of the architecture, the security design, and the 3649 security interface requirements is maintained. 3650 **IP-3.3** Provide the security-relevant artifacts that have been selected for baselines. 3651 References: [ISO 15288, Sec. 6.4.7.3 c)]; [ISO 15026-1]; [ISO 15026-2]; [ISO 15026-3]; [ISO 15026-3]; 3652 4]. **H.8 INTEGRATION** 3653 3654 The purpose of the Integration process is to synthesize a set of system elements into a realized 3655 system that satisfies the system requirements. 3656 [ISO 15288] Reprinted with permission from IEEE, Copyright IEEE 2015, All rights reserved. 3657 **Security Purpose** 3658 Synthesize a set of system elements into a realized trustworthy secure system that satisfies 3659 the system requirements. 3660 **Security Outcomes** 3661 Security-relevant integration constraints that influence requirements, architecture, design, or 3662 interfaces and interactions are identified. 3663 Approaches and checkpoints for the correct secure activation of the identified interfaces and 3664 system functions to an initial or established secure state are developed. 3665 Enabling systems or services for the security aspects of integration are available. 3666 A trustworthy secure system composed of implemented system elements is integrated. 3667 Security aspects of system external interfaces (system to external environment) and system 3668 internal interfaces (between implemented system elements) are checked. 3669 Security aspects of integration results and anomalies are identified. 3670 Traceability of the security aspects of the integrated system elements is established. 3671 **Security Activities and Tasks** 3672 PREPARE FOR INTEGRATION IN-1 3673 Identify and define checkpoints for the correct secure activation and integrity of the 3674 interfaces and the selected system functions as the system elements are synthesized. 3675 **IN-1.2** Define the security aspects of the integration strategy. 3676 Note: Integration is performed to achieve trustworthy secure results using aspects such as secure 3677 assembly sequences and checkpoints for the system elements based on established priorities while

APPENDIX H PAGE 146

Identify the security-relevant constraints and objectives from integration to be

Identify the security aspects for enabling systems, services, and materials needed to

minimizing integration time and cost and providing appropriate risk treatments.

incorporated in the system requirements, architecture, or design.

3717

3718

3719

3720

Security Purpose

requirements and characteristics.

3683 Identify and plan for enabling systems, services, and materials needed to support the 3684 security aspects of integration. 3685 Obtain or acquire access to the security aspects of enabling systems, services, and 3686 materials to be used in integration. 3687 References: [ISO 15288, Sec. 6.4.8.3 a)]; [ISO 15026-1]; [ISO 15026-2]; [ISO 15026-3]; [ISO 15026-3]; 3688 4]; [ISO 27036-1]; [ISO 27036-2]; [ISO 27036-3]; [ISO 24748-6]; [ISO 21827]. 3689 IN-2 PERFORM INTEGRATION 3690 IN-2.1 Check interface availability and conformance of the interfaces in accordance with the 3691 security aspects of interface definitions and integration schedules. 3692 IN-2.2 Perform actions to address any security-relevant conformance or availability issues. 3693 IN-2.3 Securely combine the implemented system elements in accordance with planned 3694 sequences. 3695 IN-2.4 Securely integrate system element configurations until the complete system is securely 3696 3697 IN-2.5 Check for the expected results of interfaces, interconnections, selected functions, and 3698 security characteristics. 3699 References: [ISO 15288, Sec. 6.4.8.3 b)]; [ISO 27036-1]; [ISO 27036-2]; [ISO 27036-3]; [ISO 12207, 3700 Sec. 6.4.5.3.2, Sec. 7.1.6.3.1]; [ISO 27034-1]; [ISO 21827]. 3701 IN-3 MANAGE RESULTS OF INTEGRATION 3702 **IN-3.1** Record the security aspects of integration results and any anomalies encountered. 3703 Note: Anomaly analyses determine corrective actions that possibly affect the protection capability 3704 of the system and the level of assurance that can be obtained. 3705 **IN-3.2** Maintain traceability of the security aspects of integrated system elements. 3706 Note: Bidirectional traceability of the security aspects of the integrated system elements to the 3707 system security requirements, security views of the architecture, security design, and security 3708 interface requirements is maintained. Traceability provides evidence that supports assurance and 3709 trustworthiness claims. 3710 **IN-3.3** Provide the security-relevant artifacts that have been selected for baselines. 3711 References: [ISO 15288, Sec. 6.4.8.3 c)]; [ISO 15026-1]; [ISO 15026-2]; [ISO 15026-3]; [ISO 15026-3]; 3712 4]; [ISO 21827]. **H.9 VERIFICATION** 3713 3714 The purpose of the Verification process is to provide objective evidence that a system, system 3715 element, or artifact fulfills its specified requirements and characteristics. 3716 [ISO 15288] Reprinted with permission from IEEE, Copyright IEEE 2015, All rights reserved.

APPENDIX H PAGE 147

Provide objective evidence that a system, system element, or artifact (e.g., system

requirements, architecture description, or design description) fulfills its specified security

• Identify security-relevant anomalies⁹⁴ in any artifact, implemented system elements, or life cycle processes, and provide the necessary information to determine the resolution of such anomalies.

3724 Security Outcomes

3721

3722

3723

3735

3736

3737

3738

3739

3740

3741

3742

3743

3744

3745

3746

3747

3748

3749

3750

3751

3752

3753

3754

3755

3756

- Security-relevant verification constraints that influence requirements, architecture, or design are identified.
- Enabling systems or services for the security aspects of verification are available.
- Security aspects of the system, system element, or artifact are verified.
- Security-relevant data that provides information for corrective actions is reported.
- Objective evidence that the realized system fulfills the security requirements and security aspects of the architecture and design is provided.
- Security aspects of verification results and anomalies are identified.
- Traceability of the security aspects of the verified system elements is established.

3734 Security Activities and Tasks

VE-1 PREPARE FOR VERIFICATION

VE-1.1 Identify the security aspects within the verification scope and corresponding security verification actions.

Note: Scope includes system, system elements, information items or artifacts that will be verified against applicable requirements, security characteristics, or other security properties. Each verification action description includes what will be verified (e.g., actual system, model, mock-up, prototype, procedure, plan, or other document), the verification method (including any adversity emulation), and the expected result as defined by the success criteria. The security criteria may reflect considerations of strength of function/mechanism, resistance to tamper, misuse or abuse, penetration resistance, level of assurance, absence of flaws, weaknesses, and the absence of unspecified behavior and outcomes.

VE-1.2 Identify the constraints that can potentially limit the feasibility of the security-focused verification actions.

Note: Constraints include technical feasibility; the availability of qualified personnel and verification enablers; the availability of sufficient, relevant, and credible threat data; technology employed (including adversity emulation); the size and complexity of the system element or artifact; and the cost and time allotted for the verification.

VE-1.3 Select appropriate security verification methods and the associated success criteria for each security verification action.

Note: The methods and techniques are selected to provide the evidence required to achieve the expected results with the desired level of assurance.

VE-1.4 Define the security aspects of the verification strategy.

⁹⁴ Anomalies include behaviors and outcomes observed but not specified.

3757 Note: This includes the approach used to incorporate security considerations into all verification 3758 actions, considering trade-offs between scope, depth, and rigor needed for the desired level of 3759 assurance and the given constraints. 3760 VE-1.5 Identify the security-relevant constraints and objectives that result from the security 3761 aspects of the verification strategy to be incorporated into the system requirements, 3762 architecture, and design. 3763 VE-1.6 Identify the security aspects for enabling systems or services needed to support 3764 verification. 3765 **VE-1.7** Identify and plan for enabling systems or services needed to support the security aspects 3766 of verification. 3767 VE-1.8 Obtain or acquire access to the security aspects of enabling systems or services to be used 3768 in verification. 3769 References: [ISO 15288, Sec. 6.4.9.3 a)]; [ISO 15026-1]; [ISO 15026-2]; [ISO 15026-3]; [ISO 15026-3]; 3770 4] [ISO 29119-1]; [ISO 29119-2]; [ISO 29119-3]; [ISO 29119-4]; [ISO 29148]; [ISO 12207, Sec. 3771 7.2.4.3.1]; [ISO 21827]; [INCOSE23]. 3772 VE-2 PERFORM VERIFICATION 3773 **VE-2.1** Define the security aspects of the verification procedures, each supporting one or a set of 3774 verification actions. 3775 Note: The procedures identify the security purpose of verification, the success criteria (expected 3776 results), the verification method to be applied, the necessary enabling systems (e.g., facilities, 3777 equipment, etc.), and the environmental conditions to perform each verification procedure (e.g., 3778 resources, qualified personnel, adversity emulations, etc.). 3779 **VE-2.2** Perform security verification procedures. 3780 References: [ISO 15288, Sec. 6.4.9.3 b)]; [ISO 12207, Sec. 6.4.6.3.1, Sec. 7.1.7.3.1, Sec. 7.2.4.3.2]; 3781 [ISO 27034-1]; [ISO 21827]; [INCOSE23]. 3782 VE-3 MANAGE RESULTS OF VERIFICATION 3783 **VE-3.1** Record the security aspects of verification results and any anomalies encountered. 3784 VE-3.2 Obtain agreement from the approval authority that the system, system element, or 3785 artifact meets the specified system security requirements. 3786 Note: There may be multiple approval authorities with security-relevant responsibilities. 3787 **VE-3.3** Maintain traceability of the security aspects of verification. 3788 Note: Bidirectional traceability is maintained between the verified security aspects of system 3789 elements and the system security requirements, architecture, design, and interface requirements. 3790 This traceability includes verification results or evidence, such as security-relevant anomalies, 3791 deviations, or requirement satisfaction. 3792 **VE-3.4** Provide the security-relevant artifacts that have been selected for baselines.

H.10 TRANSITION

4]; [ISO 27034-1]; [ISO 21827].

3793

3794

3795

3796

3797

The purpose of the *Transition* process is to establish a capability for a system to provide services specified by stakeholder requirements in the operational environment.

References: [ISO 15288, Sec. 6.4.9.3 c)]; [ISO 15026-1]; [ISO 15026-2]; [ISO 15026-3]; [ISO 15026-3]

3798 [ISO 15288] Reprinted with permission from IEEE, Copyright IEEE 2015, All rights reserved.

3799 **Security Purpose**

3800

3801

3802

3803

3804

3805

3815

3816

3817

3818

3819

3820

3821

3822

3823

3824

3825

3826

3827

3828

3829

3830

3831

 Preserve the system's verified security characteristics during the orderly and planned transition of the system to be operable in the intended environment, which may be a new or changed environment.

Security Outcomes

- Security-relevant transition constraints that influence system requirements, architecture, or design are identified.
- Enabling systems or services for the security aspects of transition are available.
- The prepared site satisfies security criteria.
- The system is installed in its operational environment and can deliver its specified functions in a trustworthy secure manner.
- Operators, users, and other stakeholders necessary to the system utilization and support are trained in the system's security capabilities, mechanisms, and features.
- Security-relevant transition results and anomalies are identified.
- The installed system is activated and ready for trustworthy secure operation.
- Traceability of the security aspects of the transitioned elements is established.

Security Activities and Tasks

TR-1 PREPARE FOR TRANSITION

TR-1.1 Define the security aspects of the transition strategy.

Note: The transition strategy includes all security-relevant activities, from site delivery and installation through deployment and commissioning of the system, as well as all security-relevant stakeholders, including human operators. The strategy also includes security roles and responsibilities, facilities security considerations, secure shipping and receiving, contingency back out plans, security training, security aspects of installation acceptance demonstration tasks, secure operational readiness reviews, secure operations commencement, transition security success criteria, rights of secure access, data rights, and integration with other plans. System commissioning is considered along with the secure decommissioning of the old system when one exists. In this case, the Transition and Disposal processes are used concurrently.

- **TR-1.2** Identify and define any security-relevant facility or site changes needed.
- **TR-1.3** Identify the security-relevant constraints and objectives from the security aspects of transition to be incorporated into the system requirements, architecture, and design.
 - **TR-1.4** Identify and arrange the security training of operators, users, and other stakeholders necessary to the system utilization and support.
- TR-1.5 Identify the security aspects for enabling systems or services needed to support transition.
- TR-1.6 Identify and plan for enabling systems or services needed to support the security aspects of transition.

TR-1.7 Obtain or acquire access to the security aspects of enabling systems or services to be used in transition.
TR-1.8 Identify security aspects and arrange for the secure shipping and receiving of system elements and enabling systems.
References: [ISO 15288, Sec. 6.4.10.3 a)]; [ISO 15026-1]; [ISO 15026-2]; [ISO 15026-3]; [ISO 15026-4].
PERFORM TRANSITION
TR-2.1 Prepare the site of operation in accordance with secure installation requirements.
TR-2.2 Securely deliver the system for installation at the correct location and time.
<i>Note:</i> Secure delivery considers the various forms, means, and methods that accomplish end-to-end transport of system elements to ensure that system elements are not tampered with during transport. Items and packages are delivered to the intended recipient and only to the intended recipient, which may mean shipping with more lead time to account for additional security.
TR-2.3 Install the system in its operational environment in accordance with the secure installation strategy and establish secure interconnections to its environment.
TR-2.4 Demonstrate trustworthy secure system installation.
<i>Note:</i> The installation and connection procedures are to be properly verified to provide confidence that the intended system configuration across all system modes and states is achieved. This includes completing acceptance tests defined in agreements. These tests include security aspects associated with physical connections between the system and the environment.
TR-2.5 Provide security training for the operators, users, and other stakeholders necessary for system utilization and support.
TR-2.6 Perform security activation and checkout of the system.
<i>Note:</i> Security activation and checkout shows that the system can initialize to its initial secure operational state for all defined modes of operation and accounts for all interconnections to other systems across physical, virtual, and wireless interfaces.
TR-2.7 Demonstrate that the installed system can deliver its required functions in a trustworthy secure manner.
TR-2.8 Demonstrate that the security functions provided by the system and the effects of the security functions are sustainable by enabling systems.
TR-2.9 Review the security trustworthiness of the system for operational readiness.
<i>Note:</i> The results of installation, operational, and enabling system checkouts are reviewed to determine if the security performance and effectiveness are sufficient to justify operational use.
TR-2.10 Commission the system for secure operation.
<i>Note:</i> This includes providing security support to users and operators at the time of the system commissioning.
References: [ISO 15288, Sec. 6.4.10.3 b)]; [ISO 12207, Sec. 6.4.7.3.1, Sec. 6.4.8.3.1, Sec. 6.4.9.3.2].
MANAGE RESULTS OF TRANSITION
TR-3.1 Record the security aspects of transition results and any anomalies encountered.
TR-3.2 Record the security aspects of operational incidents/problems and track their resolution.

- 3876 TR-3.3 Maintain traceability of the security aspects of transitioned system elements.
- 3877 *Note:* Bidirectional traceability is maintained between all identified security aspects and the supporting data associated with the transition strategy and the system requirements, system architecture, and system design.
- 3880 TR-3.4 Provide the security-relevant artifacts that have been selected for baselines.
- 3881 **References:** [ISO 15288, Sec. 6.4.10.3 c)].

H.11 VALIDATION

3882

3887

3888

3889

3890

3891

3903

3905

3906

3907

3908

3909

3910

- 3883 The purpose of the *Validation* process is to provide objective evidence that the system, when
- in use, fulfills its business or mission objectives and stakeholder requirements, achieving its
- intended use in its intended operational environment.
- 3886 [ISO 15288] Reprinted with permission from IEEE, Copyright IEEE 2015, All rights reserved.

Security Purpose

 Provide objective evidence that the system, when in use, fulfills the protection needs associated with its business or mission objectives and the stakeholder requirements, achieving its intended use in its intended operational environment in a trustworthy secure manner.

3892 Security Outcomes

- Security validation criteria are defined.
- The availability of security services required by stakeholders is confirmed.
- Security-relevant validation constraints that influence system requirements, architecture, or design are identified.
- Security aspects of the system, system element, or artifact are validated.
- Enabling systems or services for the security aspects of validation are available.
- Security-focused validation results and anomalies are identified.
- Objective evidence of the successful validation of security aspects is provided.
- Traceability of the validated security aspects of the system, system elements, and artifacts is established.

Security Activities and Tasks

3904 **VA-1** PREPARE FOR VALIDATION

- **VA-1.1** Identify the security aspects within the validation scope and corresponding security validation actions.
- Note: The security aspects of validation focus on the stakeholders' protection needs, concerns, and associated stakeholder security requirements. The scope includes system elements, the entire system, or any artifact that impacts the stakeholder's confidence in the system and the decision to accept the system as being trustworthy for its intended use.

3911 3912		/A-1.2 Identify the constraints that can potentially limit the feasibility of the security validation actions.
3913 3914 3915 3916 3917 3918		Note: Constraints may include the level of assurance and the availability of business or mission takeholders to support validation activities; the availability of sufficient, relevant, and credible hreat data; the limits on conducting validation activities in actual operational conditions across all business and mission modes and associated system states and modes; technology employed; the ize and complexity of the system element or artifact; and the cost and time allotted for validation activities.
3919 3920		/A-1.3 Select appropriate security validation methods and the associated success criteria for each security validation action.
3921 3922		Note: Adversity emulation, including penetration testing and emulating abuse and misuse, is included.
3923		/A-1.4 Develop the security aspects of the validation strategy.
3924 3925 3926		Note: The security aspects of the validation strategy address the approach to incorporate security considerations into all validation actions, considering trade-offs between scope, depth, and rigor needed for the desired level of assurance and the given constraints.
3927 3928 3929		/A-1.5 Identify the security-relevant system constraints that result from the security aspects of the validation strategy to be incorporated in the stakeholder protection needs and the requirements transformed from those needs.
3930 3931		Note: These constraints are associated with the clarity and accuracy of the expression of needs and requirements to achieve the desired level of assurance with certainty and repeatability.
3932 3933		/A-1.6 Identify the security aspects for enabling systems or services needed to support validation.
3934 3935		/A-1.7 Identify and plan for enabling systems or services to support the security aspects of validation.
3936 3937		/A-1.8 Obtain or acquire access to the security aspects of enabling systems or services to be used to support validation.
3938 3939		References: [ISO 15288, Sec. 6.4.11.3 a)]; [ISO 15026-1]; [ISO 15026-2]; [ISO 15026-3]; [ISO 15026-3]; [ISO 15026-3]; [ISO 12007, Sec. 7.2.5.3.1]; [ISO 21827]; [IEEE 1012]; [INCOSE23].
3940	VA-2	PERFORM VALIDATION
3941 3942		/A-2.1 Define the security aspects of the validation procedures, each supporting one or a set of validation actions.
3943 3944 3945		Note: This includes the identification of the validation methods or techniques to be employed, the qualifications of individuals conducting the validation, and any specialized equipment that may be needed, such as what may be required to emulate environmental adversities.
3946		/A-2.2 Perform security validation procedures.
3947 3948		Note 1: Security-focused validation actions from the execution of validation procedures contribute o demonstrating that the system is sufficiently trustworthy.
3949 3950 3951 3952		Note 2: The performance of a security-focused validation action consists of capturing a result from he execution of the procedure, comparing the obtained result with the expected result, deducing he degree of compliance of the element, and deciding about the acceptability of compliance if incertainty remains.

3953 **References:** [ISO 15288, Sec. 6.4.11.3 b)]; [ISO 12207, Sec. 6.4.8.3.1, Sec. 7.2.5.3.2]; [ISO 21827]; 3954 [IEEE 1012]; [INCOSE23].

3955 **VA-3** MANAGE RESULTS OF VALIDATION

3956

3957

3958

3959

3960

3961

3962

3963

39643965

3966

3967

3968

3969

VA-3.1 Record the security aspects of validation results and any anomalies encountered.

Note: The recorded validation results include nonconformance issues, anomalies, or problems that are potentially security related. These results inform the analyses to determine causes and enable corrective or improvement actions. Corrective actions may affect the security aspects of the system architecture definition, design definition, system security requirements and associated constraints, the level of assurance that can be obtained, and/or the implementation strategy, including its security aspects.

VA-3.2 Record the security characteristics of operational incidents and problems and track their resolution.

Note: Incidents that occur in the operational environment of the system are recorded and subsequently correlated to validation activities and results. This is an important feedback loop for continuous improvement in the engineering of trustworthy secure systems.

- **VA-3.3** Obtain agreement that security validation criteria have been met.
- **VA-3.4** Maintain traceability of the security aspects of validation.

3970 *Note:* Bidirectional traceability of the security aspects of validated system elements to stakeholder protection needs, security concerns, and security requirements is maintained. Traceability 3972 demonstrates completeness of the validation process and provides evidence that supports assurance and trustworthiness claims.

- 3974 **VA-3.5** Provide the security-relevant artifacts that have been selected for baselines.
- 3975 **References:** [ISO 15288, Sec. 6.4.11.3 c)]; [ISO 15026-1]; [ISO 15026-2]; [ISO 15026-3]; [

3977 H.12 OPERATION

- 3978 The purpose of the *Operation* process is to use the system to deliver its services.
- 3979 [ISO 15288] Reprinted with permission from IEEE, Copyright IEEE 2015, All rights reserved.

3980 **Security Purpose**

- Inform the security aspects of the requirements and constraints to securely operate the system and monitor the security aspects of products, services, and operator-system performance.
- Identify and analyze security-relevant operational anomalies.

3985 Security Outcomes

- Security aspects of operation constraints that influence system requirements, architecture, or design are identified.
- Enabling systems, services, and material for the security aspects of operation are available.
- Trained and qualified personnel who can securely operate the system are available.
- System products or services that meet stakeholder security requirements are delivered.

- Security aspects of system performance during operation are monitored.
- Security support to stakeholders is provided.

Security Activities and Tasks

OP-1 PREPARE FOR OPERATION

OP-1.1 Define the security aspects of the operation strategy.

Note 1: This includes the approach to enable the continuous secure operation and use of the system and its security services, as well as the provision of support to operations elements to address anomalies identified during operation and use of the system. It also includes:

- The capacity, availability, schedule considerations, and security of products or services as they are introduced, routinely operated, and disposed (including contingency operations)
- The human resources strategy and security qualification requirements for personnel including all associated security-relevant training and personnel compliance requirements
- The security aspects of release and re-acceptance criteria and schedules of the system to permit modifications that sustain the security aspects of existing or enhanced products or services
- The approach to implement the operational modes in the System Operational Concept, including normal and contingency operations
- The secure approaches for contingency, degraded, alternative, training, and other modes of operation, as well as transition within and between modes while considering resilience in the face of adversity
- Measures for operation that will provide security insights into performance levels
- The approach to achieve situational awareness to determine security-relevant consequences

Note 2: This includes planning for securely starting the system, halting the system, shutting down the system, operating the system in a training mode, secure implementation of work-around procedures to restore operation, performing back-out and restore operations, operating in any degraded mode, or alternative modes for special conditions. If needed, the operator performs the necessary steps to enter into contingency operations and possibly power down the system. Contingency operations are performed in accordance with pre-established procedures for such an event.

- *Note 3:* There may be a need to plan for certain modes of operation for which security functions and services are reduced or eliminated to achieve more critical system functions and services or to carry out certain maintenance or periodic testing. Predetermined procedures for entering and exiting such modes would be followed.
- **OP-1.2** Identify the constraints and objectives that result from the security aspects of operation to be incorporated into the system requirements, architecture, and design.
- **OP-1.3** Identify the security aspects for enabling systems and services needed to support operation.
- **OP-1.4** Identify and plan for enabling systems or services needed to support the security aspects of operation.
- **OP-1.5** Obtain or acquire access to the security aspects of enabling systems or services to be used in operation.
- **OP-1.6** Identify or define security training and qualification requirements to sustain the workforce needed for secure system operation.

4044

4045

4046

4047

4048

4049

4050

4051

4052

4053

4054

4055

4056

4057

4058

4059

4060

4061

4062

4063

4064

4065

4066

4067

4068

4069

4070

4071

4034 Note: Security qualification and training includes role and function-oriented competency, 4035 proficiency, certification, and other criteria to securely operate and use the system in all of its 4036 defined modes or states. 4037 **OP-1.7** Assign trained and qualified personnel needed for secure system operation. 4038 References: [ISO 15288, Sec. 6.4.12.3 a)]; [ISO 27036-1]; [ISO 27036-2]; [ISO 27036-3]; [ISO 12207, 4039 Sec. 6.4.9.3.1]; [ISO 21827]; [ISO 16350]. 4040 OP-2 PERFORM OPERATION 4041 **OP-2.1** Securely use the system in its intended operational environment. 4042 OP-2.2 Apply materials and other resources as required to securely operate the system and 4043

sustain its product and service capabilities.

Note 1: Materials and resources are provided by logistical actions. Logistics is discussed as part of

the maintenance process.

Note 2: Operational personnel may perform system modification and support activities, such as software updates.

OP-2.3 Monitor system operations for deviations from intended behavior and outcomes.

Note: This includes managing adherence to the operation strategy and operational procedures (the operations conducted by personnel) and monitoring that the system is operated in a secure manner and compliant with regulations, procedures, and directives. This also includes monitoring for anomalies that may not be directly observable as system behavior and may or may not be obviously security relevant.

OP-2.4 Use the measures defined in the strategy and analyze them to confirm that system security performance is within acceptable parameters.

Note: System monitoring includes reviewing whether the performance is within established security-relevant thresholds, periodic instrument readings are acceptable, and service and response times are acceptable. Operator feedback and suggestions are useful input for improving the security aspects of system operational performance.

OP-2.5 Identify and record when system security or service performance is not within acceptable parameters.

References: [ISO 15288, Sec. 6.4.12.3 b)]; [ISO 15026-1]; [ISO 15026-2]; [ISO 15026-3]; [ISO 15026-3]; [ISO 15026-3]; [ISO 12207, Sec. 6.4.9.3.3]; [ISO 21827].

OP-3 MANAGE RESULTS OF OPERATION

OP-3.1 Record the results of secure operations and any anomalies encountered.

Note: Anomalies include those associated with the operation strategy, the operation of enabling systems, the execution of the operation, and incorrect system definition, all of which may be due to security issues or may result in security issues.

- **OP-3.2** Record the security aspects of operational incidents and problems and track their resolution.
- **OP-3.3** Maintain traceability of the security aspects of the operation elements.
- 4072 **OP-3.4** Provide the security-relevant artifacts that have been selected for baselines.
- 4073 **References:** [ISO 15288, Sec. 6.4.12.3 c)]; [ISO 15026-1]; [ISO 15026-2]; [ISO 15026-3]; [

4075 **OP-4** SUPPORT STAKEHOLDERS

- 4076 **OP-4.1** Provide security assistance and consultation to stakeholders as requested.
- 4077 Note: Assistance and consultation includes the provision or recommendation of sources for security-relevant training, security aspects of documentation, vulnerability resolution, security 4079 reporting (including cyber security), and other security-relevant support services that enable effective and secure use of the product or service.
- 4081 **OP-4.2** Record and monitor requests and subsequent actions for security support.
- 4082 **OP-4.3** Determine the degree to which the security aspects of delivered products and services satisfy the needs of stakeholders.
- 4084 **References:** [ISO 15288, Sec. 6.4.12.3 d)]; [ISO 12207, Sec. 6.4.9.3.4, Sec. 6.4.9.3.5]; [ISO 21827].

4085 H.13 MAINTENANCE

- The purpose of the *Maintenance* process is to sustain the capability of the system to provide a product or service.
- 4088 [ISO 15288] Reprinted with permission from IEEE, Copyright IEEE 2015, All rights reserved.

4089 **Security Purpose**

- Establish the security aspects of requirements and constraints to securely sustain the capability of the system to provide a product or service.
- *Note:* Secure sustainment includes all maintenance and logistics activities for the packaging, handling, storage, and transportation of replacement system elements.

4094 Security Outcomes

- Security aspects of maintenance and logistics constraints that influence system requirements, architecture, or design are identified.
- \bullet Enabling systems or services needed for the security aspects of system maintenance and logistics are available.
- Replacement, repaired, or modified system elements are securely made available.
- The need for required security-relevant maintenance and logistics actions is reported.
- Security-relevant failures and life cycle data, including associated costs, are determined.

4102 Security Activities and Tasks

4109

4110

- 4103 MA-1 PREPARE FOR MAINTENANCE AND LOGISTICS
- 4104 **MA-1.1** Define the security aspects of the maintenance strategy.
- 4105 Note: The maintenance strategy seeks to preserve the secure capability and performance of the delivered system. The security aspects of the maintenance strategy generally include:
- $\frac{4107}{4108} \qquad \text{- The secure transition of the system and system elements into a secure maintenance mode or state, as well as the secure transition back to operation.}$
 - An approach to ensure that sourced materials and system elements that do not meet specified quality, origin, and functionality (e.g., counterfeit) are not introduced into the system.

4111 4112 4113 4114 4115		 The skill and personnel levels required to effect repairs, replacements, and restoration accounting for maintenance staff requirements and any relevant legislation regarding health, safety, security, and the environment. Maintenance measures that provide insight into the security aspects of performance levels, effectiveness, and efficiency.
4116		MA-1.2 Define the security aspects of the logistics strategy.
4117 4118		<i>Note:</i> The logistics strategy defines the specific security considerations required to perform logistics throughout the life cycle. This generally includes:
4119 4120		- Acquisition logistics to help ensure that security implications are considered early during the development stage.
4121 4122 4123 4124		- Operations logistics to help ensure that the necessary material and resources, in the right quantity and quality, are securely made available at the right place and time; considerations for securely making material and resources available include identification and marking, packaging, distribution, handling, and provisioning.
4125 4126 4127		 The security criteria for storage locations and conditions, as well as the number and type of replacement system security-specific elements, their anticipated replacement rate, and their storage life and renewal frequency.
4128 4129 4130		MA-1.3 Identify the security-relevant constraints and objectives that result from the security aspects of maintenance and logistics to be incorporated into the system requirements, architecture, and design.
4131 4132 4133		MA-1.4 Identify trade-offs such that the security aspects of the system and associated maintenance and logistics actions result in a solution that is trustworthy, secure, affordable, operable, supportable, and sustainable.
4134 4135		<i>Note:</i> The cost of secure maintenance and logistics should be considered within the lifetime cost of the system.
4136 4137		MA-1.5 Identify the security aspects for enabling systems, products, and services needed to support maintenance and logistics.
4138 4139		MA-1.6 Identify and plan for enabling systems, products, and services needed to support the security aspects of maintenance and logistics.
4140 4141		MA-1.7 Obtain or acquire access to the security aspects of enabling systems, products, and services to be used in maintenance and logistics.
4142 4143 4144		References: [ISO 15288, Sec. 6.4.13.3 a)]; [ISO 15026-1]; [ISO 15026-2]; [ISO 15026-3]; [ISO 15026-4]; [ISO 27036-1]; [ISO 27036-2]; [ISO 27036-3]; [ISO 12207, Sec. 6.4.10.3.1]; [ISO 21827]; [ISO 14764]; [ISO 16350].
4145	MA-2	PERFORM MAINTENANCE
4146 4147 4148	incident	he need to perform maintenance may be driven by the need to address explicit security issues, is, or failures. All maintenance actions must be accomplished in a secure manner with the anding that some actions may have a direct effect on the security posture of the system.
4149 4150 4151		MA-2.1 Monitor and review stakeholder requirements and incident and problem reports to identify security-relevant corrective, preventive, adaptive, additive, or perfective maintenance needs.
4152 4153		<i>Note:</i> Security-relevant maintenance needs include those needs that are direct (e.g., an identified security incident) or indirect (e.g., considerations to securely address a maintenance need).

4154 MA-2.2 Record the security aspects of maintenance incidents and problems and track their secure 4155 resolution. 4156 MA-2.3 Analyze the impact of changes introduced by maintenance actions on the security aspects 4157 of the system and system elements. 4158 MA-2.4 Upon encountering faults that cause a system failure, securely restore the system to 4159 secure operational status. 4160 Note: Secure restoration means that the maintenance action itself does not worsen the secure 4161 state or condition of the system. 4162 MA-2.5 Securely correct anomalies (e.g., defects, errors, and faults), and replace or upgrade 4163 system elements. 4164 MA-2.6 Perform preventive maintenance by securely replacing or servicing system elements prior 4165 to failure. 4166 MA-2.7 Securely perform adaptive, additive, or perfective maintenance as required. 4167 References: [ISO 15288, Sec. 6.4.13.3 b)]; [ISO 15026-1]; [ISO 15026-2]; [ISO 15026-3]; [ISO 15026-3] 4168 4]; [ISO 12207, Sec. 6.4.10.3.2, Sec. 6.4.10.3.3, Sec. 6.4.10.3.4, Sec. 6.4.10.3.5]; [ISO 21827]; [ISO 4169 14764]; [ISO 16350]. 4170 PERFORM LOGISTICS SUPPORT MA-3 4171 MA-3.1 Perform the security aspects of acquisition logistics. 4172 MA-3.2 Perform the security aspects of operational logistics. 4173 MA-3.3 Implement mechanisms for the secure logistics needed during the life cycle. 4174 Note 1: These mechanisms enable secure packaging, handling, storage, and transportation. 4175 Note 2: These mechanisms aid in the prevention and detection of counterfeits, tampering, 4176 substitution, and redirection. 4177 MA-3.4 Confirm that the security aspects of logistics actions are implemented. 4178 Note: The security aspects of logistics actions satisfy both logistics protection concerns and the 4179 need to meet repair rates, replenishment levels, and planned schedules. 4180 References: [ISO 15288, Sec. 6.4.13.3 c)]; [ISO 15026-1]; [ISO 15026-2]; [ISO 15026-3]; [ISO 15026-3] 4181 4]; [ISO 27036-1]; [ISO 27036-2]; [ISO 27036-3]; [ISO 21827]; [ISO 14764]; [ISO 16350]. 4182 MANAGE RESULTS OF MAINTENANCE AND LOGISTICS MA-4 4183 MA-4.1 Record the security aspects of maintenance and logistics results and any anomalies 4184 encountered. 4185 MA-4.2 Record maintenance and logistics security incidents and problems and track their secure 4186 resolution. 4187 MA-4.3 Identify and record the security-relevant trends of incidents, problems, and maintenance 4188 and logistics actions. 4189 MA-4.4 Maintain traceability of the security aspects of maintenance and logistics. 4190 MA-4.5 Provide security-relevant artifacts that have been selected for baselines. 4191 MA-4.6 Monitor customer satisfaction with the security aspects of the system, maintenance, and 4192 logistics.

References: [ISO 15288, Sec. 6.4.13.3 d)]; [ISO 10004]; [ISO 15026-1]; [ISO 15026-2]; [ISO 15026-4]94 3]; [ISO 15026-4]; [ISO 21827]; [ISO 14764]; [ISO 16350].

H.14 DISPOSAL

- The purpose of the *Disposal* process is to end the existence of a system element or system for a specified intended use, appropriately handle replaced or retired elements and any waste products, and properly attend to identified critical disposal needs (e.g., per an agreement, per organizational policy, or for environmental, legal, safety, or security aspects).
- 4200 [ISO 15288] Reprinted with permission from IEEE, Copyright IEEE 2015, All rights reserved.

4201 Security Purpose

• Provide the aspects needed to securely end the existence of a system element or system for a specified use and securely preserve or destroy the associated data and information.

Security Outcomes

- Secure disposal constraints that influence system requirements, architecture, design, and implementation are identified.
- Enabling systems or services for the security aspects of disposal are available.
- System elements are destroyed, stored, reclaimed, or recycled in accordance with safety and security requirements.
- The environment is securely returned to its original secure or an agreed-upon secure state.
- Records of the security aspects of disposal actions and analysis are available.

4212 Security Activities and Tasks

DS-1 PREPARE FOR DISPOSAL

DS-1.1 Define the security aspects of the disposal strategy.

Note: The security aspects address securely terminating system functions and services, transforming the system and environment into an acceptable secure state, addressing security concerns, and transitioning the system and system elements for future use. The disposal strategy determines approaches, schedules, resources, specific considerations of secure disposal, and the effectiveness and completeness of secure disposal and disposition actions.

- Permanent termination of system functions and delivery of services: The security aspects address the removal, decommissioning, or destruction of the associated system elements while preserving the security posture of any remaining functions and services.
- Transform the system and environment into an acceptable state: The security aspects address any alterations made to the system, its operation, and the environment to ensure that stakeholder protection needs and concerns are addressed by the remaining portions of the system and the functions and services it provides. When the entire system is removed, the security aspects address alterations to the environment to return it to its original or agreed-upon secure state.
- Address security concerns for material, data, and information: The security aspects address
 protections for sensitive components, technology, data, and information removed from
 service, dismantled, stored, prepared for reuse, or destroyed. The aspects may include the
 duration of protection level/state, downgrades, releasability, and criteria that define

authorized access and use during the storage period. The protection needs for disposal are defined by stakeholders and agreements and may be subject to regulatory requirements, expectations, and constraints.

Transition the system and system elements for future use: The security aspects address the transition of the system or system elements for future use in a modified or adapted form.

- transition the system and system elements for future use: The security aspects address the transition of the system or system elements for future use in a modified or adapted form, including legacy migration and return to service. The security aspects may include constraints, limitations, or other criteria to enable recovery of the systems' functions and services within a specified time or to ensure security-oriented interoperability with future enabling systems and other systems. These aspects may also include periodic inspections to account for the security posture and return-to-service readiness of stored system elements, associated data and information, and all supporting operations and sustainment support materials. The security aspects apply to all system functions and services and are not limited to only security protection-oriented functions and services of the system.
- **DS-1.2** Identify the security-relevant constraints and objectives of disposal on the system requirements, architecture and design characteristics, and implementation techniques.
- **DS-1.3** Identify the security aspects for enabling systems or services needed to support disposal.
- **DS-1.4** Identify and plan for enabling systems or services needed to support the security aspects of disposal.
- **DS-1.5** Obtain or acquire access to the security aspects of enabling systems or services to be used in disposal.
- **DS-1.6** Specify security criteria for containment facilities, storage locations, inspection, and storage periods (if the system is to be stored).
- **DS-1.7** Define the security aspects of preventive methods to preclude disposed elements and materials that should not be repurposed, reclaimed, or reused from re-entering the supply chain.
- **References:** [ISO 15288, Sec. 6.4.14.3 a)]; [ISO 12207, Sec. 6.4.11.3.1]; [ISO 21827].

DS-2 PERFORM DISPOSAL

DS-2.1 Securely deactivate the system or system element to prepare it for secure removal from operation.

Note: Deactivation is accomplished to preserve the security posture of the system.

- **DS-2.2** Securely remove the system, system element, or waste material from use or production for appropriate secure disposition and action.
- **DS-2.3** Securely withdraw impacted operating staff from the system or system element and record relevant secure operation knowledge.
- **DS-2.4** Securely disassemble the system or system element into manageable elements to facilitate its secure removal for reuse, recycling, reconditioning, overhaul, archiving, or destruction.

Note: Secure disassembly preserves the security characteristics of the system elements that are not removed.

- **DS-2.5** Securely handle system elements and their parts that are not intended for reuse in a manner that will help ensure that they do not get back into the supply chain.
- **DS-2.6** Conduct secure sanitization and destruction of the system elements and life cycle artifacts.

4276 Note 1: Governing agreements, laws, and regulations determine the appropriate means to sanitize 4277 and destroy data, information, and systems elements that contain data and information, as well 4278 as retention periods before sanitization and destruction can occur. 4279 Note 2: Sanitization and destruction techniques include clearing, purging, cryptographic erase, 4280 physical modification, and physical destruction. 4281 Note 3: Sanitization and destruction techniques and methods may be specific to data, information, 4282 and system element type. 4283 References: [ISO 15288, Sec. 6.4.14.3 b)]; [ISO 12207, Sec. 6.4.11.3.2]; [ISO 21827]. 4284 DS-3 FINALIZE THE DISPOSAL 4285 **DS-3.1** Confirm that no detrimental security factors exist following disposal. 4286 DS-3.2 Return the environment to its original secure state or to a secure state specified by 4287 agreement. 4288 DS-3.3 Securely archive data and information gathered through the lifetime of the system to 4289 permit audits and reviews in the event of long-term hazards to health, safety, security, 4290 and the environment and to permit future system creators and users to securely build a 4291 knowledge base from past experiences. 4292 **DS-3.4** Provide security-relevant artifacts that have been selected for baselines. 4293 References: [ISO 15288, Sec. 6.4.14.3 c)]; [ISO 21827].

4294 APPENDIX I

4295

TECHNICAL MANAGEMENT PROCESSES

- 4296 SECURITY-RELEVANT CONSIDERATIONS AND CONTRIBUTIONS
- This appendix contains the *Technical Management Processes* from [ISO 15288] with security-
- relevant considerations and contributions for the purpose, outcomes, activities, and tasks. The
- 4299 Technical Management Processes include:
- 4300 Project Planning
- Project Assessment and Control
- Decision Management
- 4303 Risk Management
- Configuration Management
- Information Management
- 4306 Measurement
- Quality Assurance

4308 I.1 PROJECT PLANNING

- 4309 The purpose of the *Project Planning* process is to produce and coordinate effective and workable
- 4310 plans.
- 4311 [ISO 15288] Reprinted with permission from IEEE, Copyright IEEE 2015, All rights reserved.
- 4312 **Security Purpose**
- Determine and coordinate the security aspects of effective and workable plans.
- 4314 Security Outcomes
- Security objectives, security-specific plans, and security aspects of other plans are defined.
- $\bullet \quad \text{Security-relevant roles, responsibilities, accountabilities, and authorities within the project } \\$
- 4317 are defined.
- Security aspects of performance and achievement criteria are defined.
- The resources and services necessary to achieve the security objectives are committed.
- Plans for the execution of the security aspects of the project are activated.
- 4321 Security Activities and Tasks
- 4322 **PL-1** DEFINE THE PROJECT
- 4323 **PL-1.1** Identify the security aspects of project objectives and constraints.
- 4324 *Note:* Objectives and constraints include strategic security, assurance, and trustworthiness goals, as well as loss thresholds and regulatory concerns. Each security-relevant objective is identified

4326 4327		with a level of detail that permits selecting, tailoring, and implementing the appropriate processes and activities.
4328		PL-1.2 Define the security aspects of the project scope as established in agreements.
4329 4330		<i>Note:</i> This includes the relevant activities required to satisfy security aspects of decision criteria and complete the project successfully.
4331 4332		PL-1.3 Define and maintain security views of the project life cycle model that are comprised of stages using the defined life cycle models of the organization.
4333		PL-1.4 Establish appropriate security aspects of the work breakdown structure.
4334 4335		<i>Note:</i> Each security-relevant element of the work breakdown structure is described with a level of detail that is consistent with identified security risks and required visibility.
4336		PL-1.5 Define and maintain the security aspects of processes that will be applied on the project.
4337 4338		<i>Note:</i> Entry criteria, inputs, process sequence constraints, and Measures of Effectiveness and/or Measures of Performance attributes may all have security aspects.
4339 4340 4341		References: [ISO 15288, Sec. 6.3.1.3 a)]; [ISO 15026-1]; [ISO 15026-2]; [ISO 15026-3]; [ISO 15026-4]; [ISO 27036-1]; [ISO 27036-2]; [ISO 27036-3]; [ISO 24748-1]; [ISO 12207, Sec. 6.3.1.3.1]; [ISO 21827]; [INCOSE05].
4342	PL-2	PLAN PROJECT AND TECHNICAL MANAGEMENT
4343 4344		PL-2.1 Define and maintain the security aspects of a project schedule based on management and technical objectives and work estimates.
4345 4346 4347 4348		<i>Note:</i> This includes security aspects that impact the definition of the duration, relationship, dependencies, and sequence of activities; achievement milestones; resources employed; reviews (including security subject matter expertise employed); and schedule reserves for security risk management necessary to achieve timely completion of the project.
4349 4350		PL-2.2 Define the security aspects of achievement criteria for the life cycle decision gates, delivery dates, and major dependencies on external inputs and outputs.
4351 4352		<i>Note:</i> This includes criteria defined by regulatory, certification, evaluation, and other approval authorities.
4353		PL-2.3 Define the security aspects of project performance criteria.
4354		PL-2.4 Define the security-relevant project costs and plan the budget.
4355		PL-2.5 Define the security-relevant roles, responsibilities, accountabilities, and authorities.
4356 4357 4358 4359		<i>Note:</i> This includes defining the project organization, staff acquisitions, and development of staff security-relevant skills. Authorities include, as appropriate, the legally responsible roles and individuals. These security-relevant authorities include security design authorization, security test and operation authorization, and the award of certification, accreditation, or authorization.
4360		PL-2.6 Define the security aspects of infrastructure and services required.
4361 4362 4363 4364 4365		<i>Note:</i> This includes defining the capacity needed for security infrastructure and services, its availability, and its allocation to project tasks. Security infrastructure includes facilities (e.g., Sensitive Compartmented Information Facilities [SCIFs] and isolated networks), specific strength of mechanism mediated access, cross-domain solutions, tools, communication, and information technology assets.
4366		PL-2.7 Plan the security aspects of acquiring materials and enabling system services supplied

APPENDIX I PAGE 164

from outside of the project.

4368 4369 4370		PL-2.8 Generate and communicate a plan for the security aspects of project and technical management and execution, including security reviews that address security considerations.			
4371 4372 4373		<i>Note:</i> Security considerations and the planning to address those considerations are captured in a Systems Engineering Management Plan, Software Engineering Management Plans, and similar plans.			
4374 4375		References: [ISO 15288, Sec. 6.3.1.3 b)]; [ISO 15026-1]; [ISO 15026-2]; [ISO 15026-3]; [ISO 15026-4]; [ISO 27036-1]; [ISO 27036-3]; [ISO 27036-3]; [ISO 12207, Sec. 6.3.1.3.2]; [ISO 21827].			
4376	PL-3	ACTIVATE THE PROJECT			
4377		PL-3.1 Obtain authorization for the security aspects of the project.			
4378 4379		PL-3.2 Submit requests and obtain commitments for the necessary resources to perform the security aspects of the project.			
4380		PL-3.3 Implement the security aspects of project plans.			
4381		References: [ISO 15288, Sec. 6.3.1.3 c)]; [ISO 12207, Sec. 6.3.1.3.3]; [ISO 21827].			

I.2 PROJECT ASSESSMENT AND CONTROL

- The purpose of the *Project Assessment and Control* process is to assess if the plans are aligned and feasible; determine the status of the project, technical, and process performance; and direct execution to help ensure that the performance is within projected budgets according to plans and schedules to satisfy technical objectives.
- 4387 [ISO 15288] Reprinted with permission from IEEE, Copyright IEEE 2015, All rights reserved.

4388 **Security Purpose**

4382

- Assess if the security aspects of plans and security plans are aligned and feasible.
- Determine the state of the project, technical, and process security performance.
- Direct execution to help ensure that the security performance is within projected budgets according to plans and schedules to satisfy security and other technical objectives.

4393 **Security Outcomes**

- Security aspects of performance measures or assessment results are available.
- 4395 Security-relevant roles, responsibilities, accountabilities, authorities, and resources are assessed for adequacy.
- Security aspects of technical progress reviews are performed.
- Deviations in the security aspects of project performance from plans are analyzed.
- Affected stakeholders are informed of the security aspects of project status.
- $\,$ $\,$ $\,$ Corrective action is directed when project performance or achievement is not meeting security-relevant targets.
- Security aspects of project replanning are initiated, as necessary.

Security aspects of project action to progress (or not) from one scheduled milestone or event to the next is authorized.
 Security Activities and Tasks

PA-1 PLAN FOR PROJECT ASSESSMENT AND CONTROL

- **PA-1.1** Define the security aspects of the project assessment and control strategy.
- *Note 1:* This includes the planned security assessment methods and time frames as well as necessary security management and technical reviews.
- *Note 2:* Expectations of regulatory, certification, and authorization entities inform the security aspects of the project assessment and control strategy.
- **References:** [ISO 15288, Sec. 6.3.2.3 a)]; [ISO 15026-1]; [ISO 15026-2]; [ISO 15026-3]; [ISO 15026-4413 4]; [ISO 21827].

4414 PA-2 ASSESS THE PROJECT

- **PA-2.1** Assess the alignment of the security aspects of project objectives and plans with the project context.
- **PA-2.2** Assess the security aspects of the management and technical plans against objectives to determine adequacy and feasibility.
- **PA-2.3** Assess the security aspects of the project and technical status against appropriate plans to determine actual and projected cost, schedule, and performance variances.
- **PA-2.4** Assess the adequacy of the security-relevant roles, responsibilities, accountabilities, and authorities.
- *Note:* This includes assessment of the adequacy of personnel competencies to perform project roles and accomplish project tasks.
- **PA-2.5** Assess the security aspects of resource adequacy and availability.
- 4426 PA-2.6 Assess progress using measured security achievement and security aspects of milestone completion.

Note: This includes collecting and evaluating security-relevant data for labor, material, service costs, and technical performance, as well as other technical data about security objectives. These are compared against security-relevant measures of achievement, including conducting effectiveness assessments to determine the adequacy of the evolving system to security requirements.

PA-2.7 Conduct required management and technical reviews, audits, and inspections relevant to the security aspects of the project.

Note: The reviews, audits, and inspections are formal or informal and are conducted to determine the security-relevant readiness to proceed to the next stage or milestone, to help ensure project and technical security objectives are being meet, or to solicit feedback from stakeholders with security concerns.

- **PA-2.8** Monitor the security aspects of critical processes and new technologies.
- *Note:* This includes identifying and evaluating technology maturity from a security perspective, as well as the feasibility of technology insertion for satisfying security objectives.
 - **PA-2.9** Make recommendations based on security measurement results and other security-relevant project information.

4444 Note: Measurement results are analyzed to identify security-relevant deviations, variations, or 4445 undesirable trends from planned values and to make security-relevant recommendations for 4446 corrective, preventive, adaptive, additive, or perfective actions. 4447 PA-2.10 Record and provide security status and security findings from the assessment tasks. 4448 **PA-2.11** Monitor the security aspects of process execution within the project. 4449 Note: This includes an analysis of process security measures and a review of security-relevant 4450 trends with respect to project objectives. 4451 References: [ISO 15288, Sec. 6.3.2.3 b)]; [ISO 15026-1]; [ISO 15026-2]; [ISO 15026-3]; [ISO 15026-3]; 4452 4]; [ISO 12207, Sec. 6.3.2.3.1, Sec. 6.3.2.3.3]; [ISO 21827]. 4453 PA-3 CONTROL THE PROJECT 4454 PA-3.1 Initiate the actions needed to address identified security issues. 4455 PA-3.2 Initiate the necessary security aspects of project replanning. 4456 Note: Replanning is initiated when the security aspects of project objectives or constraints have 4457 changed or when security-relevant planning assumptions are shown to be invalid. 4458 PA-3.3 Initiate necessary change actions when there is a contractual change to cost, time, or 4459 quality due to the security impact of an acquirer or supplier request. 4460 Note: The security impact is not necessarily obvious in the case where the request is not security-4461 driven or security-oriented. 4462 PA-3.4 Recommend that the project proceed toward the next milestone or event, if justified, 4463 based on the achievement of security-relevant milestones or event criteria. 4464 References: [ISO 15288, Sec. 6.3.2.3 c)]; [ISO 27036-1]; [ISO 27036-2]; [ISO 27036-3]; [ISO 12207] 4465 12207, Sec. 6.3.2.3.2, Sec. 6.3.2.3.4]; [ISO 21827].

I.3 DECISION MANAGEMENT

- The purpose of the *Decision Management* process is to provide a structured, analytical framework for objectively identifying, characterizing, and evaluating a set of alternatives for a decision at any
- point in the life cycle and select the most beneficial course of action.
- 4470 [ISO 15288] Reprinted with permission from IEEE, Copyright IEEE 2015, All rights reserved.

4471 **Security Purpose**

4466

- Identify, analyze, characterize, and evaluate the security aspects of alternatives for a decision.
- Recommend the most beneficial course of security-informed action.

4474 Security Outcomes

- Security aspects of decisions requiring alternative analysis are identified.
- Security aspects of alternative courses of action are identified and evaluated.
- A preferred security-informed course of action is selected.
- Security aspects of a resolution, the decision rationale, and the assumptions are identified.

4479	Securi	urity Activities and Tasks		
4480	DM-1	PREPARE FOR DECISIONS		
4481		DM-1.1 Define the security aspects of the decision management strategy.		
4482 4483 4484 4485 4486 4487		<i>Note:</i> A decision management strategy includes the identification of security-relevant roles, responsibilities, accountabilities, and authorities. It includes the identification of security-specific decision categories and a prioritization scheme. Security-relevant decisions often arise as a result of a security effectiveness assessment, a technical trade-off, a security-relevant problem needing to be solved, an action needed as a response to security risk that exceeds the acceptable threshold, or a new opportunity.		
4488		DM-1.2 Identify the security aspects of the circumstances and need for a decision.		
4489		DM-1.3 Identify stakeholders with relevant security expertise to support decision-making efforts.		
4490		References: [ISO 15288, Sec. 6.3.3.3 a)]; [ISO 12207, Sec. 6.3.3.3.1]; [ISO 21827].		
4491	DM-2	ANALYZE THE DECISION INFORMATION		
4492 4493		DM-2.1 Select and declare the security aspects of the decision management strategy for each decision.		
4494		Note: This includes the security-relevant level of rigor and the data and system analysis needed.		
4495 4496		DM-2.2 Determine the desired security outcomes and the measurable security attributes of selection criteria.		
4497 4498		<i>Note:</i> The desired value for all quantifiable security criteria and the threshold value(s) beyond which the attribute will be unsatisfactory are determined.		
4499		DM-2.3 Identify the security aspects of the trade space and alternatives.		
4500 4501		<i>Note:</i> If a large number of alternatives exist, security aspects are to qualitatively screen to reduce alternatives to a manageable number for further detailed system analysis.		
4502		DM-2.4 Evaluate each alternative against the security criteria.		
4503		References: [ISO 15288, Sec. 6.3.3.3 b)]; [ISO 12207, Sec. 6.3.3.3.2]; [ISO 21827].		
4504	DM-3	MAKE AND MANAGE DECISIONS		
4505 4506		DM-3.1 Determine the preferred alternative for each security-informed and security-based decision.		
4507 4508		DM-3.2 Record the security-informed or security-based resolution, decision rationale, and assumptions.		
4509 4510		DM-3.3 Record, track, evaluate, and report the security aspects of security-informed and security-based decisions.		
4511 4512 4513		<i>Note:</i> Security aspects of problems or opportunities and the alternative courses of action that will resolve their outcome – including those with security impacts – are recorded, categorized, and reported.		
4514		References: [ISO 15288, Sec. 6.3.3.3 c)]; [ISO 12207, Sec. 6.3.3.3.3]; [ISO 21827].		

4515 I.4 RISK MANAGEMENT

- The purpose of the *Risk Management* process is to identify, analyze, treat, and monitor the risks continually.
- 4518 [ISO 15288] Reprinted with permission from IEEE, Copyright IEEE 2015, All rights reserved.

4519 **Security Purpose**

- Continually identify, analyze, treat, and monitor the risks associated with the uncertainty of achieving security objectives and the effects of security protection efforts on achieving system objectives.
- 4523 Security Outcomes
- Security-relevant risks are identified.
- Security-relevant risks are analyzed.
- Security-relevant risk treatments are selected.
- Security-relevant risk treatments are implemented.
- Security-relevant risks are evaluated on an ongoing basis to assess changes in status and progress in treatment.
- Security-relevant risks are recorded and maintained in the risk profile.

4531 Security Activities and Tasks

- 4532 **RM-1** PLAN RISK MANAGEMENT
- 4533 **RM-1.1** Define the security aspects of the risk management strategy.
- 4534 Note 1: The nature of security risk includes intentional and unintentional casual events, 4535 considerations of the intended behaviors and outcomes, functions (security and other functions), 4536 and the potential effects of security risk realization. Casual events may be combinations of events in the operational environment and events in the system environment.
- 4538 Note 2: The security aspects scope of the risk management process, risk management approach, risk criteria, measures, parameters, rating scale, and treatment alternatives are defined. This includes security aspects of the risk management process at all levels of the supply chain (e.g., suppliers, subcontractors) and how they are incorporated into the project risk management process.
- 4543 *Note 3:* The strategy can also include those security-relevant issues (e.g., risks with likelihood of occurrence of 1) and opportunities within scope and approach. Opportunity aspects include opportunity criteria, measures, parameters, rating scale, and treatment alternatives.
- 4546 **RM-1.2** Define and record the security context of the risk management process.
- 4547 *Note 1:* This includes the identification of security-relevant stakeholders and descriptions of their perspectives, risk categories, and technical and managerial objectives, assumptions, and constraints.
- 4550 Note 2: Security opportunities provide potential benefits for the system or project. Security 4551 contexts consider the security impact of not pursuing an opportunity and the security risk of not 4552 achieving the effects provided by the opportunity.

4553 4554		References: [ISO 15288, Sec. 6.3.4.3 a)]; [ISO 15026-1]; [ISO 15026-2]; [ISO 15026-3]; [ISO 15026-4]; [ISO 16085]; [ISO 31000]; [ISO 12207, Sec. 6.3.4.3.1]; [ISO 21827].		
4555	RM-2	MANAGE THE RISK PROFILE		
4556		RM-2.1 Define and record the security risk thresholds and conditions.		
4557 4558		<i>Note:</i> The security risk thresholds define the levels at which the appropriate treatment strategies are considered.		
4559		RM-2.2 Establish and maintain the security aspects of the risk profile.		
4560 4561 4562 4563		<i>Note:</i> The risk profile records each security risk and opportunity including a description of the security risk or opportunity, a record of the risk or opportunity parameters, the priority based on risk or opportunity criteria, and the risk or opportunity current state, treatment, and contingency strategy. When an individual security risk or opportunity state changes, the risk profile is updated.		
4564		RM-2.3 Provide the security aspects of the relevant risk profile to stakeholders.		
4565 4566		<i>Note:</i> Project planning determines the frequency of communicating the risk profile and its security aspects.		
4567 4568		References: [ISO 15288, Sec. 6.3.4.3 b)]; [ISO 31000]; [ISO 16085]; [ISO 12207, Sec. 6.3.4.3.2]; [ISO 21827].		
4569	RM-3	ANALYZE RISK		
4570		RM-3.1 Identify security risks in the categories described in the risk management context.		
4571 4572 4573 4574 4575		<i>Note:</i> Security risks are commonly identified through various security and other analyses, such as safety, assurance, producibility, and performance analyses; technology, architecture, integration, and readiness assessments; measurement reports; and trade-off studies. Additionally, security risks are often identified through the analysis of measures associated with system security goals (e.g., security-relevant Measures of Effectiveness or Measures of Performance).		
4576		RM-3.2 Measure each identified security risk.		
4577 4578		<i>Note:</i> A common risk measurement is the likelihood of occurrence and consequences as well as the levels of confidence with those measures.		
4579		RM-3.3 Evaluate each security risk against its risk thresholds.		
4580 4581		RM-3.4 Define and record recommended treatment strategies and measures for each security-relevant risk that exceeds its risk threshold.		
4582 4583		References: [ISO 15288, Sec. 6.3.4.3 c)]; [ISO 15026-1]; [ISO 15026-2]; [ISO 15026-3]; [ISO 15026-4]; [ISO 31000]; [ISO 16085]; [ISO 12207, Sec. 6.3.4.3.3]; [ISO 21827].		
4584	RM-4	TREAT RISKS THAT EXCEED THEIR RISK THRESHOLD		
4585		RM-4.1 Identify recommended alternatives for security risk treatment.		
4586		RM-4.2 Define measures for determining the effectiveness of security risk treatments.		
4587		RM-4.3 Implement selected security risk treatments.		
4588 4589		<i>Note:</i> The implemented alternative should be the one for which the security-relevant stakeholders determine the actions taken will make a security-relevant risk acceptable.		
4590		RM-4.4 Coordinate management action for selected security risk treatments.		
4591 4592		References: [ISO 15288, Sec. 6.3.4.3 d)]; [ISO 31000]; [ISO 16085]; [ISO 12207, Sec. 6.3.4.3.4]; [ISO 21827].		

environment of storage

4623

4624

4625

4626

4627

4593	RM-5	MONITOR RISK	
4594		RM-5.1 Continually monitor all security-relevant risks and the security risk management context.	
4595 4596 4597	<i>Note:</i> Changes with security-relevant risks and their treatments may prompt reevaluation. The initial treatment plans for a security-relevant risk may include preplanned additional actions who risk increases or insufficiently decreases despite treatment.		
4598 4599		RM-5.2 Implement and monitor measures to evaluate the effectiveness of security-relevant risk treatments.	
4600 4601		RM-5.3 Continually monitor for the emergence of new security-relevant risks and sources of risk throughout the life cycle.	
4602		Note: This includes monitoring known changes in adversities.	
4603 4604		References: [ISO 15288, Sec. 6.3.4.3 e)]; [ISO 15026-1]; [ISO 15026-2]; [ISO 15026-3]; [ISO 15	
4605	1.5 C	CONFIGURATION MANAGEMENT	
4606 4607	•	The purpose of the <i>Configuration Management</i> process is to manage system and system elements and configurations over the life cycle.	
4608	[<u>ISO 152</u>	5288] Reprinted with permission from IEEE, Copyright IEEE 2015, All rights reserved.	
4609	Securit	ty Purpose	
4610 4611		corporate security considerations to securely manage system and system elements and nfigurations over the life cycle.	
4612	Securit	ty Outcomes	
4613	• Sys	stem element configurations are securely managed.	
4614	• Se	curity aspects of configuration baselines are established.	
4615	• Ch	anges to items under configuration management are securely controlled.	
4616	Security aspects of configuration status information are available.		
4617	Security aspects of required configuration audits are completed.		
4618	• Se	curity aspects of system releases are approved.	
4619	Securit	ty Activities and Tasks	
4620	CM-1	PREPARE FOR CONFIGURATION MANAGEMENT	
4621		CM-1.1 Define a secure configuration management strategy.	
4622		Note: These include:	

4628 Criteria or events for commencing secure configuration control and securely maintaining 4629 baselines of evolving configurations

Security-relevant roles, responsibilities, accountabilities, and authorities

including dispositions, access, release, and control

Criteria for the secure management of changes to items under configuration management,

Security considerations, criteria, and constraints for the locations, conditions, and

4670

4630 Security aspects of the audit strategy and the responsibilities for assessing continual integrity 4631 and security of the configuration definition information 4632 Criteria and constraints for secure change management, planned configuration control boards 4633 and security configuration control boards, regulatory and emergency change requests, and 4634 procedures for secure change management 4635 Secure coordination among stakeholders, acquirers, suppliers, supply chain, and other 4636 interacting organizations 4637 CM-1.2 Define the secure archive and retrieval approach for configuration items, configuration 4638 management artifacts, and data. 4639 *Note:* This includes rules governing secure retention, access, and use. 4640 References: [ISO 15288, Sec. 6.3.5.3 a)]; [ISO 10007]; [ISO 12207, Sec. 6.3.5.3.1, 7.2.2.3.1]; [ISO 4641 21827]; [IEEE 828]; [EIA 649C]. 4642 CM-2 PERFORM CONFIGURATION IDENTIFICATION 4643 CM-2.1 Identify the security aspects of system elements and artifacts that need to be under 4644 configuration management. 4645 **CM-2.2** Identify the security aspects of the configuration data to be managed. 4646 CM-2.3 Establish the security aspects of identifiers for items under configuration management. 4647 **CM-2.4** Define the security aspects of baselines through the life cycle. 4648 **CM-2.5** Obtain applicable stakeholder agreement of the security aspects to establish a baseline. 4649 **CM-2.6** Approve and track security aspects of system or system element releases. 4650 Note 1: The security aspects of a release are security-relevant considerations of authorization of 4651 the use of a system or system element for a specific purpose with or without security-relevant 4652 restrictions. Examples are releases for tests or operational use. 4653 Note 2: Releases generally include a set of changes made through the Technical Processes. Release 4654 approval generally includes acceptance of the verified and validated changes and any impacts to 4655 security of the changes. 4656 References: [ISO 15288, Sec. 6.3.5.3 b)]; [ISO 27036-1]; [ISO 27036-2]; [ISO 27036-3]; [ISO 12207, 4657 Sec. 6.3.5.3.2, Sec. 7.2.2.3.2]; [ISO 21827]. 4658 CM-3 PERFORM CONFIGURATION CHANGE MANAGEMENT 4659 **CM-3.1** Identify and record the security aspects of requests for change and requests for variance. 4660 *Note 1:* This includes requests for deviation, waiver, or concession. 4661 Note 2: Change or variance can be based on reasons other than security or without an obvious 4662 relevance to security. 4663 CM-3.2 Determine the security aspects of action to coordinate, evaluate, and disposition requests 4664 for change or requests for variance. 4665 Note: The security aspects identified are coordinated and evaluated across all impacted 4666 performance and effectiveness evaluation criteria, as well as the criteria of project plans, cost, 4667 benefits, risks, quality, and schedule. 4668 **CM-3.3** Submit requests for security review and approval.

APPENDIX I PAGE 172

security should be reviewed to verify that a request has no security aspects.

Note: Control boards may or may not be security focused. For a non-security control board activity,

4671 CM-3.4 Track and manage the security aspects of approved changes to the baseline, requests for 4672 change, and requests for variance. 4673 References: [ISO 15288, Sec. 6.3.5.3 c)]; [ISO 12207, Sec. 6.3.5.3.2, Sec. 7.2.2.3.3]; [ISO 21827]. 4674 PERFORM CONFIGURATION STATUS ACCOUNTING CM-4 4675 CM-4.1 Develop and maintain security-relevant configuration management status information 4676 for system elements, baselines, approved changes, and releases. 4677 Note: The information includes security certification, accreditation, authorization, or approval 4678 decisions for a system, system element, baseline, or release. 4679 **CM-4.2** Capture, store, and report security-relevant configuration management data. 4680 References: [ISO 15288, Sec. 6.3.5.3 d)]; [ISO 12207, Sec. 7.2.2.3.4]; [ISO 21827]. 4681 PERFORM CONFIGURATION EVALUATION CM-5 4682 CM-5.1 Identify the need for secure configuration and configuration management verification 4683 activities and audits. 4684 CM-5.2 Verify that the product or service configuration meets the security-relevant configuration 4685 requirements. 4686 Note: This is performed by comparing security requirements, constraints, and waivers (variances) 4687 with the results of formal verification activities. 4688 **CM-5.3** Monitor the secure incorporation of approved configuration changes. 4689 CM-5.4 Perform configuration and configuration management security verification activities and 4690 audits to establish the security aspects of product baselines. 4691 Note: This includes the security aspects of the functional configuration audit (FCA) that are focused 4692 on functional and performance capabilities and of the physical configuration audit (PCA) that are 4693 focused on system conformance to operational and configuration information items. 4694 CM-5.5 Record the security aspects of the configuration management audit and other 4695 configuration evaluation results and disposition action items. 4696 References: [ISO 15288, Sec. 6.3.5.3 e)]; [ISO 12207, Sec. 7.2.2.3.5]; [ISO 21827]. I.6 INFORMATION MANAGEMENT 4697 4698 The purpose of the Information Management process is to generate, obtain, confirm, transform, 4699 retain, retrieve, disseminate, and dispose of information to designated stakeholders. 4700 [ISO 15288] Reprinted with permission from IEEE, Copyright IEEE 2015, All rights reserved. 4701 **Security Purpose** 4702 Address the security aspects of information management. 4703 **Security Outcomes** 4704 Security-relevant information to be managed is identified. 4705 Security protections for information are identified.

APPENDIX I PAGE 173

Security aspects of information representations are defined.

- Information is securely managed.
- Security aspects of information status are identified.
- Information is available to designated stakeholders in a secure manner.

4710 Security Activities and Tasks

4718

4719

4720

4721

4722

4723

- 4711 **IM-1** PREPARE FOR INFORMATION MANAGEMENT
- 4712 **IM-1.1** Define the security aspects of the strategy for information management.
- Wote: The security aspects include stakeholder, technical, and other information. These aspects address security, privacy, and intellectual property concerns.
- 4715 **IM-1.2** Define the security aspects of the items of information that will be managed.
- 4716 IM-1.3 Designate authorities and responsibilities for the security aspects of information management.

Note: Due regard is paid to legislation, security, and privacy (e.g., ownership, agreement restrictions, rights of access, data rights, and intellectual property). Where restrictions or constraints apply, information is identified accordingly. Staff with knowledge of such items of information are informed of their security-relevant obligations and responsibilities.

- **IM-1.4** Define the security aspects of the content, formats, structure, and strengths of protection for information items.
- *Note 1:* The security aspects apply to information while at rest (i.e., persistent or non-persistent storage) and while in transit between a source/point of origin and destination.
- 4726 *Note 2:* The security aspects are informed by criteria in applicable laws, policies, directives, regulations, and patents.
- 4728 **IM-1.5** Define the security aspects of information maintenance actions.
- 4729 **References:** [ISO 15288, Sec. 6.3.6.3 a)]; [ISO 12207, Sec. 6.3.6.3.1]; [ISO 21827]; [ISO 15289].
- 4730 IM-2 PERFORM INFORMATION MANAGEMENT
- 4731 **IM-2.1** Securely obtain, develop, or transform the identified information items.
- 4732 *Note:* Obtaining, developing, and transforming information items includes labeling the items by their protection needs (e.g., classifying).
- 4734 IM-2.2 Securely maintain information items and their storage records and record the security status of information.
- 4736 IM-2.3 Securely publish, distribute, or provide access to information and information items to designated stakeholders.
- 4738 **IM-2.4** Securely archive designated information.
- *Note:* The media, location, and protection of the information are selected in accordance with the specified storage and retrieval periods, agreements, legislation, and organizational security policy.
- 4741 **IM-2.5** Securely dispose of unwanted, invalid, or unvalidated information.
- 4742 **References:** [ISO 15288, Sec. 6.3.6.3 b)]; [ISO 12207, Sec. 6.3.6.3.2]; [ISO 21827]; [ISO 15289]; [ISO 4743 26531].

4744 I.7 MEASUREMENT

- The purpose of the *Measurement* process is to collect, analyze, and report objective data and
- 4746 information to support effective management and demonstrate the quality of the products,
- 4747 services, and processes.
- 4748 [ISO 15288] Reprinted with permission from IEEE, Copyright IEEE 2015, All rights reserved.

4749 **Security Purpose**

• Collect, analyze, and report security-relevant data and information to support effective management and demonstrate the quality of the products, services, and processes.

4752 **Security Outcomes**

- Security-relevant information needs are identified.
- An appropriate set of security measures are identified or developed based on securityrelevant information needs and information security protection needs.
- Required data is securely managed.
- Security-relevant data is analyzed, and the results interpreted.
- Measurement results provide objective information that supports security-relevant decisions.

4759 Security Activities and Tasks

4768

4769

- 4760 **MS-1** PREPARE FOR MEASUREMENT
- 4761 **MS-1.1** Define the security aspects of the measurement strategy.
- 4762 **MS-1.2** Describe the characteristics of the organization that are relevant to security measurement.
- 4764 **MS-1.3** Identify and prioritize security-relevant information needs.
- *Note:* The needs are based on protection objectives, identified security risks, and other security-relevant items related to project decisions.
- 4767 **MS-1.4** Select and specify measures that satisfy security-relevant information needs.
 - **MS-1.5** Define procedures for the collection, analysis, access, and reporting of security-relevant data.
- 4770 **MS-1.6** Define security-relevant criteria for evaluating the information items and the measurement process.
- 4772 *Note:* All criteria for a security-relevant information item are security-relevant.
- 4773 **MS-1.7** Identify the security aspects for enabling the systems or services needed to support measurement.
- 4775 **MS-1.8** Identify and plan for enabling the systems or services needed to support the security aspects of measurement.
- 4777 MS-1.9 Obtain or acquire access to the security aspects of enabling systems or services to be used in measurement.
- 4779 **References:** [ISO 15288, Sec. 6.3.7.3 a)]; [ISO 9001]; [ISO 15939]; [INCOSE23]; [ISO 12207, Sec. 4780 6.3.7.3.1].

4781	MS-2	PERFORM MEASUREMENT

- 4782 MS-2.1 Integrate procedures for the generation, collection, analysis, and reporting of security-4783 relevant data into the relevant processes.
- 4784 MS-2.2 Integrate procedures for the secure generation, collection, analysis, and reporting of data 4785 into the relevant processes.
- 4786 MS-2.3 Collect, store, and verify security-relevant data.
- 4787 MS-2.4 Securely collect, store, and verify data.
- 4788 MS-2.5 Analyze security-relevant data and develop security-relevant information items.
- 4789 MS-2.6 Record security measurement results and inform the measurement users.
- 4790 Note: Security measurement results are provided to stakeholders and project personnel to support 4791 decision-making, risk management, and to initiate corrective actions and improvements.
- 4792 References: [ISO 15288, Sec. 6.3.7.3 b)]; [ISO 9001]; [ISO 15939]; [INCODE23]; [ISO 12207, Sec. 4793 6.3.7.3.2. Sec. 6.3.7.3.31.

4794 I.8 QUALITY ASSURANCE

- 4795 The purpose of the Quality Assurance process is to help ensure the effective application of the
- 4796 organization's Quality Management process to the project.
- 4797 [ISO 15288] Reprinted with permission from IEEE, Copyright IEEE 2015, All rights reserved.

4798 **Security Purpose**

4799

4809

Ensure the effective application of the organization's Quality Management process to the 4800 security aspects of the project.

4801 **Security Outcomes**

- 4802 Security aspects of quality assurance procedures, including security criteria and methods for 4803 quality assurance evaluations, are implemented.
- 4804 Evaluations of the products, services, and processes of the project are performed in a manner 4805 consistent with security quality management policies, procedures, and requirements.
- 4806 Security results of evaluations are provided to relevant stakeholders.
- 4807 Security-relevant incidents are resolved.
- 4808 Prioritized security-relevant problems are treated.

Security Activities and Tasks

- 4810 QA-1 PREPARE FOR QUALITY ASSURANCE
- 4811 **QA-1.1** Define the security aspects of the quality assurance strategy.
- 4812 Note: The security aspects are informed by and consistent with the quality management policies, 4813 objectives, and procedures and include:
- 4814 Project security quality assurance procedures
- 4815 Security roles, responsibilities, accountabilities, and authorities
- 4816 Security activities appropriate to each life cycle process

4817 Security activities appropriate to each supplier (including subcontractors) 4818 Required security-oriented verification, validation, monitoring, measurement, inspection, and 4819 test activities specific to the product or service 4820 Security criteria for product or service acceptance 4821 **QA-1.2** Establish the independence of security quality assurance from other life cycle processes. 4822 References: [ISO 15288, Sec. 6.3.8.3 a)]; [ISO 15026-1]; [ISO 15026-2]; [ISO 15026-3]; [ISO 15026-3]; 4823 4]; [ISO 15408-1]; [ISO 15408-2]; [ISO 15408-3]; [ISO 12207, Sec. 7.2.3.3.1]; [IEEE 730-2014]. 4824 PERFORM PRODUCT OR SERVICE EVALUATIONS QA-2 4825 QA-2.1 Evaluate products and services for conformance to established security criteria, contracts, 4826 standards, and regulations. 4827 QA-2.2 Perform the security aspects of verification and validation on the outputs of the life cycle 4828 processes to determine conformance to specified requirements. 4829 References: [ISO 15288, Sec. 6.3.8.3 b)]; [ISO 15026-1]; [ISO 15026-2]; [ISO 15026-3]; [ISO 15026-3]; 4830 4]; [ISO 12207, Sec. 7.2.3.3.2]; [IEEE 730-2014]. 4831 QA-3 PERFORM PROCESS EVALUATIONS 4832 QA-3.1 Evaluate project life cycle processes for conformance to established security quality 4833 criteria. 4834 QA-3.2 Evaluate tools and environments that support or automate the process for conformance 4835 to established security quality criteria. 4836 QA-3.3 Evaluate supplier processes for conformance to process security requirements. 4837 Note: Consider items such as the security aspects of development environments, process 4838 measures required of suppliers, or a risk process that suppliers are required to use. 4839 References: [ISO 15288, Sec. 6.3.8.3 c)]; [ISO 15026-1]; [ISO 15026-2]; [ISO 15026-3]; [ISO 15026-3]; 4840 4]; [ISO 27036-1]; [ISO 27036-2]; [ISO 27036-3]; [ISO 12207, Sec. 7.2.3.3.3]; [IEEE 730-2014]. 4841 MANAGE QUALITY ASSURANCE RECORDS AND REPORTS OA-4 4842 **QA-4.1** Create records and reports related to the security aspects of quality assurance activities. 4843 QA-4.2 Securely maintain, store, and distribute records and reports. 4844 QA-4.3 Identify the security aspects of incidents and problems associated with product, service, 4845 and process evaluations. 4846 References: [ISO 15288, Sec. 6.3.8.3 d)]; [ISO 15026-1]; [ISO 15026-2]; [ISO 15026-3]; [ISO 15026-3]; 4847 4]; [ISO 12207, Sec. 7.2.3.3.4]; [IEEE 730-2014]. 4848 TREAT INCIDENTS AND PROBLEMS QA-5 4849 QA-5.1 Record, analyze, and classify the security aspects of incidents. 4850 Note: Incidents are grouped (classified) by criteria such as type, scope, and effect. 4851 QA-5.2 Resolve the security aspects of incidents, or elevate the security aspects of incidents to 4852 problems. 4853 **QA-5.3** Record, analyze, and classify the security aspects of problems. 4854 **QA-5.4** Track the security aspects of the prioritization and implementation of problem treatment.

Note: This includes both security-driven problem treatment and the security aspects of general problem treatment.
QA-5.5 Note and analyze the security aspects of incidents and problems.
QA-5.6 Inform stakeholders of the status of the security aspects of incidents and problems.
QA-5.7 Track the security aspects of incidents and problems to closure.
References: [ISO 15288, Sec. 6.3.8.3 e)]; [ISO 15026-1]; [ISO 15026-2]; [ISO 15026-3]; [ISO 15026-4]; [ISO 24748-1]; [IEEE 730-2014].

4862 APPENDIX J

4863

ORGANIZATIONAL PROJECT-ENABLING PROCESSES

- 4864 SECURITY-RELEVANT CONSIDERATIONS AND CONTRIBUTIONS
- This appendix contains the *Organizational Project-Enabling Processes* from [ISO 15288] with
- 4866 security-relevant considerations and contributions for the purpose, outcomes, activities, and
- 4867 tasks. The Organizational Project-Enabling Processes include:
- 4868 Life Cycle Model Management
- 4869 Infrastructure Management
- 4870 Portfolio Management
- 4871 Human Resource Management
- 4872 Quality Management
- 4873 Knowledge Management

4874 J.1 LIFE CYCLE MODEL MANAGEMENT

- The purpose of the *Life Cycle Model Management* process is to define, maintain, and help ensure
- 4876 the availability of policies, life cycle processes, life cycle models, and procedures for use by the
- 4877 organization with respect to the scope of this International Standard.
- 4878 [ISO 15288] Reprinted with permission from IEEE, Copyright IEEE 2015, All rights reserved.

4879 **Security Purpose**

4880

4881

• Ensure that security needs and considerations are incorporated into policies, life cycle processes, life cycle models, and procedures used by the organization.

4882 Security Outcomes

- Security considerations are captured in organizational policies and procedures for the management and deployment of life cycle models and processes.
- Security roles, responsibility, accountability, and authority within life cycle policies, processes, models, and procedures are defined.
- The selection of policies, life cycle processes, life cycle models, and procedures for use by the organization is informed by security needs and considerations.
- 4889 Security needs and considerations for policies, life cycle processes, life cycle models, and procedures for use by the organization are assessed.
- Prioritized security-relevant process, model, and procedure improvements are implemented.

4892 Security Activities and Tasks

- 4893 LM-1 ESTABLISH THE LIFE CYCLE PROCESSES
- 4894 **LM-1.1** Establish policies and procedures for process management and deployment that are consistent with the security aspects of organizational strategies.

4896 Note: The policies and procedures may be security focused, security based, or may have security-4897 informing aspects. 4898 LM-1.2 Establish the security aspects of the life cycle processes that implement the requirements 4899 of [ISO 15288] and that are consistent with organizational strategies. 4900 LM-1.3 Define the security roles, responsibilities, accountabilities, and authorities to facilitate 4901 implementation of the security aspects of life cycle processes and the strategic 4902 management of life cycles. 4903 **LM-1.4** Define the security aspects of the criteria that control progression through the life cycle. 4904 Note: This includes security criteria for gates, checkpoints, and entry/exit criteria for milestones 4905 and decision points. 4906 LM-1.5 Establish security criteria for the standard life cycle models for the organization, including 4907 criteria for outcomes for each stage. 4908 Note: The life cycle model comprises one or more stages, as needed, with each stage having 4909 security aspects to its purpose and outcomes. The model is assembled as a sequence of stages that 4910 overlap or iterate as appropriate for the scope of the system of interest, magnitude, complexity, 4911 changing needs, and opportunities (including protection needs and opportunities). The life cycle 4912 processes and activities are selected, tailored as appropriate, and employed in a stage to fulfill the 4913 security aspects of the purpose and outcomes of that stage. 4914 References: [ISO 15288, Sec. 6.2.1.3 a)]; [ISO 15026-1]; [ISO 15026-2]; [ISO 15026-3]; [ISO 15026-3] 4915 4]; [ISO 12207, Sec. 6.2.1.3.1]; [ISO 21827]; [DoDD 8140.01]. 4916 LM-2 ASSESS THE LIFE CYCLE PROCESS 4917 **LM-2.1** Monitor the security aspects of process execution across the organization. 4918 Note: This includes the analysis of process measures and the review of security-relevant trends 4919 with respect to strategic security criteria, feedback from projects regarding the effectiveness and 4920 efficiency of the processes, and monitoring execution according to regulations and organizational 4921 policies. 4922 LM-2.2 Conduct reviews of the security aspects of the life cycle models used by the projects. 4923 Note: This includes confirming the suitability, adequacy, and effectiveness of the life cycle models 4924 used by the project. The reviews should be conducted periodically and be event-driven (e.g., at 4925 completions of large project milestones). 4926 LM-2.3 Identify security-relevant improvement opportunities from assessment results. 4927 References: [ISO 15288, Sec. 6.2.1.3 b)]; [ISO 15026-1]; [ISO 15026-2]; [ISO 15026-3]; [ISO 15026-3]; 4928 4]; [ISO 12207, Sec. 6.2.1.3.2]; [ISO 21827]; [ISO 33002]. 4929 LM-3 IMPROVE THE PROCESS 4930 **LM-3.1** Prioritize and plan for security-relevant improvement opportunities. 4931 LM-3.2 Implement security improvement opportunities and inform relevant stakeholders. 4932 Note: This includes regulatory, certification, accreditation, acceptance, and similar stakeholders. 4933 References: [ISO 15288]; [ISO 15026-1]; [ISO 15026-2]; [ISO 15026-3]; [ISO 15026-4]; [ISO 12207, 4934 Sec. 6.2.1.3.3]; [ISO 21827].

J.2 INFRASTRUCTURE MANAGEMENT

- The purpose of the *Infrastructure Management* process is to provide infrastructure and services
- 4937 to projects to support organization and project objectives throughout the life cycle.
- 4938 [ISO 15288] Reprinted with permission from IEEE, Copyright IEEE 2015, All rights reserved.

4939 **Security Purpose**

4935

4954

4955

4956

4957

4958

4960

4961

4962

4963

• Define the protection needs for the aspects of infrastructure and services that support organization and project objectives.

4942 **Security Outcomes**

- Protection needs for the infrastructure are defined.
- Security capabilities and constraints of infrastructure elements are specified.
- Infrastructure elements that satisfy infrastructure security specifications are obtained.
- 4946 Secure infrastructure is available.
- Prioritized infrastructure security-relevant improvements are implemented.

4948 Security Activities and Tasks

- 4949 **IF-1** ESTABLISH THE INFRASTRUCTURE
- 4950 **IF-1.1** Define the infrastructure security protection needs.

Wote: The security aspects of infrastructure resource needs are considered in context with other projects and resources within the organization. Security constraints that influence and control the provision of infrastructure resources and services for the project are also defined.

IF-1.2 Identify, obtain, and provide the infrastructure resources and services that satisfy the security protection needs to securely implement and support projects.

References: [ISO 15288, Sec. 6.2.2.3 a)]; [ISO 15026-1]; [ISO 15026-2]; [ISO 15026-3]; [ISO 15026-4]; [ISO 27036-1]; [ISO 27036-3]; [ISO 12207, Sec. 6.2.2.3.1, Sec. 6.2.2.3.2]; [ISO 21827].

4959 **IF-2** MAINTAIN THE INFRASTRUCTURE

- **IF-2.1** Evaluate the degree to which delivered infrastructure resources satisfy project protection needs.
- **IF-2.2** Identify and provide security improvements or changes to infrastructure resources as project requirements change.

4964 *Note:* Any mismatch between project security needs and the security provided by infrastructure resources may result in gaps in assurance.

4966 **References:** [ISO 15288, Sec. 6.2.2.3 b)]; [ISO 15026-1]; [ISO 15026-2]; [ISO 15026-3]; [ISO 15026-4967 4]; [ISO 27036-1]; [ISO 27036-2]; [ISO 27036-3]; [ISO 12207, Sec. 6.2.2.3.3]; [ISO 21827].

4968 J.3 PORTFOLIO MANAGEMENT

- The purpose of the *Portfolio Management* process is to initiate and sustain necessary, sufficient, and suitable projects in order to meet the strategic objectives of the organization.
- 4971 [ISO 15288] Reprinted with permission from IEEE, Copyright IEEE 2015, All rights reserved.

4972 **Security Purpose**

• Identify security considerations for the projects that meet the strategic objectives of the organization.

4975 **Security Outcomes**

- Security aspects of strategic venture opportunities, investments, or necessities are prioritized.
- Security aspects of projects are identified.
- Resources and budgets for the security aspects of each project are allocated.
- Project management responsibilities, accountability, and authorities for security are defined.
- 4980 Projects that meet the security criteria in agreements and stakeholder security requirements are sustained.
- Projects that do not meet the security criteria in agreements or do not satisfy stakeholder security requirements are redirected or terminated.
- Projects that have completed the security aspects of agreements and that satisfy stakeholder security requirements are closed.

Security Activities and Tasks

4986

- 4987 **PM-1** DEFINE AND AUTHORIZE PROJECTS
- 4988 **PM-1.1** Identify potential new or modified security capabilities or missions.
- 4989 *Note:* The organization strategy, concept of operations, or gap or opportunity analysis is reviewed to identify security-driven gaps, problems, or opportunities.
- 4991 **PM-1.2** Identify security aspects of potential new or modified capabilities or missions.
- 4992 *Note:* The organization strategy, concept of operations, or gap or opportunity analysis is reviewed to identify security-relevant gaps, problems, or opportunities.
- 4994 **PM-1.3** Prioritize, select, and establish new business opportunities, ventures, or undertakings with consideration for security objectives and concerns.
- 4996 **PM-1.4** Define the security aspects of projects, accountabilities, and authorities.
- 4997 *Note:* This includes project proprietary, sensitivity, and privacy criteria.
- 4998 **PM-1.5** Identify the security aspects of expected goals, objectives, and outcomes of each project.
- 4999 *Note:* This includes project proprietary, sensitivity, and privacy criteria.
- 5000 **PM-1.6** Identify and allocate resources for the achievement of the security aspects of project goals and objectives.
- 5002 **PM-1.7** Identify the security aspects of any multi-project interfaces and dependencies to be managed or supported by each project.

5042

5004 Note: This includes interfaces and dependencies with enabling systems and services, as well as all 5005 associated data and information. 5006 PM-1.8 Specify the security aspects of project reporting requirements, and review milestones 5007 that govern the execution of each project. 5008 PM-1.9 Authorize each project to commence execution of project plans, including its security 5009 aspects. 5010 References: [ISO 15288], Sec. 6.2.3.3 a)]; [ISO 15026-1]; [ISO 15026-2]; [ISO 15026-3]; [ISO 15026-3] 5011 4]; [ISO 12207], Sec. 6.2.3.3.1]; [ISO 21827]. 5012 PM-2 **EVALUATE THE PORTFOLIO OF PROJECTS** 5013 **PM-2.1** Evaluate the security aspects of projects to confirm ongoing viability. 5014 Note: This includes the following: 5015 The project is progressing towards achieving established security goals and objectives. 5016 The project is complying with project security directives. 5017 The project is being conducted according to security aspects of project life cycle policies. 5018 processes, and procedures. 5019 The project remains viable, as indicated by the continuing need for security services, practical 5020 secure product implementation, and acceptable security-driven investment benefits. 5021 PM-2.2 Act to continue projects that are satisfactorily progressing in consideration of project 5022 security aspects. 5023 PM-2.3 Act to redirect projects that can be expected to progress satisfactorily with appropriate 5024 security-informed redirection. 5025 **References:** [ISO 15288], Sec. 6.2.3.3 b)]; [ISO 12207, Sec. 6.2.3.3.2]; [ISO 21827]. 5026 PM-3 **TERMINATE PROJECTS** 5027 PM-3.1 Where agreements permit, act to cancel or suspend projects whose security-driven 5028 disadvantages or security-driven risks to the organization outweigh the benefits of 5029 continued investments. 5030 PM-3.2 After completion of the agreement for the security aspects of products or services, act to 5031 close the projects. 5032 Note: Closure is accomplished in accordance with organizational security policies, procedures, and 5033 the agreement. 5034 References: [ISO 15288, Sec. 6.2.3.3 c)]; [ISO 12207], Sec. 6.2.3.3.3]; [ISO 21827]. J.4 HUMAN RESOURCE MANAGEMENT 5035 5036 The purpose of the Human Resource Management process is to provide the organization with 5037 necessary human resources and to maintain their competencies in a manner consistent with 5038 strategic needs. 5039 [ISO 15288] Reprinted with permission from IEEE, Copyright IEEE 2015, All rights reserved. 5040 **Security Purpose**

APPENDIX J PAGE 183

in a manner consistent with strategic needs.

Define the security criteria for necessary human resources and maintain their competencies

5043 Security Outcomes

- Security-relevant skills required by projects are identified.
- Personnel with necessary security skills are provided to projects.
- Security-relevant skills of personnel are developed, maintained, or enhanced.
- Security-relevant personnel conflicts are resolved.

5048 Security Activities and Tasks

- 5049 **HR-1** IDENTIFY SKILLS
- 5050 **HR-1.1** Identify the security-relevant skills needed based on current and expected projects.
- 5051 **HR-1.2** Identify and record security-relevant skills of personnel.
- 5052 **References:** [ISO 15288, Sec. 6.2.4.3 a)]; [ISO 12207, Sec. 6.2.4.3.1]; [ISO 21827]; [ISO 27034-1];
- 5053 [SP 800-181]; [DoDD 8140.01].
- 5054 HR-2 DEVELOP SKILLS
- 5055 **HR-2.1** Establish a plan for security-relevant skills development.
- Note: The security-relevant skills include core and specialty competencies.
- 5057 **HR-2.2** Obtain security-relevant training, education, or mentoring resources.
- 5058 **HR-2.3** Provide planned security-relevant skills development.
- 5059 **HR-2.4** Maintain records of security-relevant skills development.
- 5060 **References:** [ISO 15288, Sec. 6.2.4.3 b)]; [ISO 12207, Sec. 6.2.4.3.2]; [ISO 21827]; [ISO 27034-1];
- 5061 [DoDD 8140.01].
- 5062 **HR-3** ACQUIRE AND PROVIDE SKILLS
- 5063 **HR-3.1** Obtain qualified personnel when security-relevant skill deficits are identified.
- 5064 HR-3.2 Maintain and manage the pool of security-skilled personnel necessary to staff ongoing projects.
- 5066 HR-3.3 Make personnel assignments based on security-relevant project and staff development needs.
- 5068 HR-3.4 Motivate personnel with security-relevant skills (e.g., through career development and reward mechanisms).
- 5070 **HR-3.5** Resolve the security aspects of personnel conflicts across or within projects.
- 5071 Note: Conflicts across or within projects may include personnel capacity, availability, qualification conflicts, and personality conflicts.
- 5073 **References:** [ISO 15288, Sec. 6.2.4.3 c)]; [ISO 12207, Sec. 6.2.4.3.3; [SP 800-181].

5074 J.5 QUALITY MANAGEMENT

- 5075 The purpose of the *Quality Management* process is to assure that products, services, and
- 5076 implementations of the quality management process meet organizational and project quality
- 5077 objectives and achieve customer satisfaction.
- 5078 [ISO 15288] Reprinted with permission from IEEE, Copyright IEEE 2015, All rights reserved.

Security Purpose

5079

5083

5092

• Define organizational and project security quality objectives and the criteria used to determine that products, services, and implementations of the *Quality Management* process meet those security objectives.

Security Outcomes

- 5084 Organizational security quality management policies, standards, and procedures are defined and implemented.
- Security quality evaluation criteria and methods are established.
- 5087 Resources and information are provided to projects to support the operation and monitoring of project security quality assurance activities.
- Security aspects of quality evaluation results are analyzed.
- \bullet Security quality management policies and procedures are improved based on project and organization results.

Security Activities and Tasks

- 5093 **QM-1** PLAN QUALITY MANAGEMENT
- 5094 QM-1.1 Establish the security aspects of quality management policies, standards, and procedures.
- 5095 QM-1.2 Define responsibilities and authority for the implementation of security quality management.
- 5097 **QM-1.3** Define security quality evaluation criteria and methods.
- 5098 **QM-1.4** Provide resources, data, and information for security quality management.
- 5099 References: [ISO 15288, Sec. 6.2.5.3 a)]; [ISO 15026-1]; [ISO 15026-2]; [ISO 15026-3]; [ISO
- 5101 QM-2 ASSESS QUALITY MANAGEMENT
- 5102 QM-2.1 Gather and analyze quality assurance evaluation results in accordance with the defined security quality evaluation criteria.
- 5104 QM-2.2 Assess customer satisfaction.
- 5105 *Note:* The satisfaction focuses on security for the systems security efforts.
- 5106 QM-2.3 Conduct periodic reviews of project quality assurance activities for compliance with the security quality management policies, standards, and procedures.
- 5108 QM-2.4 Monitor the status of security quality improvements on processes, products, and services.
- $\begin{array}{lll} 5109 & \textbf{References:} \ [\underline{\text{ISO 15288}}, \, \text{Sec. 6.2.5.3 b})]; \ [\underline{\text{ISO 15026-1}}]; \ [\underline{\text{ISO 15026-2}}]; \ [\underline{\text{ISO 15026-3}}]; \ [\underline{\text{ISO 15026-$
- 5111 QM-3 PERFORM QUALITY MANAGEMENT CORRECTIVE AND PREVENTIVE ACTIONS
- 5112 **QM-3.1** Plan corrective actions when security quality management objectives are not achieved.
- 5113 QM-3.2 Plan preventive actions when there is a sufficient risk that security quality management objectives will not be achieved.

5115 QM-3.3 Monitor the security aspects of corrective and preventive actions to completion and 5116 inform stakeholders. 5117 References: [ISO 15288, Sec. 6.2.5.3 c)]; [ISO 15026-1]; [ISO 15026-2]; [ISO 15026-3]; [ISO 15026-3]; 5118 4]; [ISO 9001]; [ISO 12207], Sec. 6.2.5.3.2]. 5119 J.6 KNOWLEDGE MANAGEMENT 5120 The purpose of the Knowledge Management process is to create the capability and assets that 5121 enable the organization to exploit opportunities to reapply existing knowledge. 5122 [ISO 15288] Reprinted with permission from IEEE, Copyright IEEE 2015, All rights reserved. 5123 **Security Purpose** 5124 Enable the organization to exploit opportunities to reapply existing security knowledge. 5125 **Security Outcomes** 5126 A taxonomy for the application of security-relevant knowledge assets is identified. 5127 Organizational security knowledge, skills, and knowledge assets are organized. 5128 Organizational security knowledge, skills, and knowledge assets are available. 5129 Organizational security knowledge, skills, and knowledge assets are communicated across the 5130 organization. 5131 Security knowledge management usage data is analyzed. 5132 **Security Activities and Tasks** 5133 KM-1 PLAN KNOWLEDGE MANAGEMENT 5134 **KM-1.1** Define the security aspects of the knowledge management strategy. 5135 *Note:* The security aspects of the knowledge management strategy generally include: 5136 Identifying security knowledge domains and technologies and their potential for the 5137 reapplication of knowledge 5138 Plans for obtaining and maintaining security knowledge, skills, and security knowledge assets 5139 for their useful life 5140 Characterization of the types of security knowledge, security skills, and security knowledge 5141 assets to be collected and maintained 5142 Criteria for accepting, qualifying, and retiring security knowledge, security skills, and security 5143 knowledge assets 5144 Procedures for controlling changes to the security knowledge, security skills, and security 5145 knowledge assets 5146 Plans, mechanisms, and procedures for protection, control, and access to classified or 5147 sensitive data and information 5148 Mechanisms for secure storage and secure retrieval 5149 **KM-1.2** Identify the security knowledge, skills, and knowledge assets to be managed. 5150 KM-1.3 Identify projects that can benefit from the application of the security knowledge, skills, 5151 and knowledge assets.

5152 **References:** [ISO 15288, Sec. 6.2.6.3 a)]; [ISO 12207, Sec. 6.2.4.3.4]; [ISO 21827]; [SP 800-181]; 5153 [DoDD 8140.01]. 5154 SHARE KNOWLEDGE AND SKILLS THROUGHOUT THE ORGANIZATION KM-2 5155 KM-2.1 Establish and maintain a classification for capturing and sharing security knowledge and 5156 5157 Note: This classification includes security expert, common security, and security domains 5158 knowledge and skills, as well as lessons learned. 5159 KM-2.2 Capture or acquire security knowledge and skills. 5160 **KM-2.3** Make security knowledge and skills accessible across the organization. 5161 References: [ISO 15288, Sec. 6.2.6.3 b)]; [ISO 12207, Sec. 6.2.4.3.4]; [ISO 21827]; [ISO 12207, Sec. 5162 6.2.4.3.4]; [ISO 21827]. 5163 KM-3 SHARE KNOWLEDGE ASSETS THROUGHOUT THE ORGANIZATION 5164 **KM-3.1** Establish a taxonomy to organize security knowledge assets. 5165 Note: The taxonomy includes the following: 5166 Definition of the boundaries of security domains and their relationships to one another 5167 Definition of the boundaries of security-relevant domains (e.g., safety) and their relationships 5168 to one another 5169 Domain models that capture essential common and different security-relevant features, 5170 capabilities, concepts, and functions 5171 **KM-3.2** Develop or acquire security knowledge assets. 5172 Note: Security knowledge assets include system elements or their representations (e.g., reusable 5173 code libraries, security reference architectures), architecture or design elements (e.g., security 5174 architecture or security design patterns), processes, security criteria, or other technical 5175 information (e.g., training materials) related to security domain knowledge and lessons learned. 5176 **KM-3.3** Make all knowledge assets securely accessible to the organization. 5177 **References:** [ISO 15288, Sec. 6.2.6.3 c)]; [ISO 42010]; [ISO 12207, Sec. 6.2.4.3.4]; [ISO 21827]. 5178 KM-4 MANAGE KNOWLEDGE, SKILLS, AND KNOWLEDGE ASSETS 5179 KM-4.1 Maintain security knowledge, skills, and knowledge assets. 5180 **KM-4.2** Monitor and record the use of security knowledge, skills, and knowledge assets. 5181 KM-4.3 Periodically reassess the currency of the security aspects of technology and market needs 5182 of the security knowledge assets.

APPENDIX J PAGE 187

References: [ISO 15288, Sec. 6.2.6.3 d)]; [ISO 12207, Sec. 6.2.4.3.4]; [ISO 21827].

5184 APPENDIX K

5185 AGREEMENT PROCESSES

- 5186 SECURITY-RELEVANT CONSIDERATIONS AND CONTRIBUTIONS
- This appendix contains the Agreement Processes from [ISO 15288] with security-relevant
- 5188 considerations and contributions for the purpose, outcomes, activities, and tasks. The Agreement
- 5189 Processes include:
- 5190 Acquisition
- 5191 Supply

5192 K.1 ACQUISITION

- 5193 The purpose of the *Acquisition* process is to obtain a product or service in accordance with the
- 5194 acquirer's requirements.
- 5195 [ISO 15288] Reprinted with permission from IEEE, Copyright IEEE 2015, All rights reserved.

5196 **Security Purpose**

• Obtain a product or service in accordance with the acquirer's security requirements.

5198 Security Outcomes

- A request for supply includes security criteria.
- One or more suppliers are selected that satisfy the security criteria.
- An agreement containing security criteria is established between the acquirer and supplier.
- A product or service complying with the security criteria in the agreement is accepted.
- The security aspects of acquirer obligations defined in the agreement are satisfied.

5204 Security Activities and Tasks

- 5205 AQ-1 PREPARE FOR THE ACQUISITION
- 5206 **AQ-1.1** Define the security aspects of the strategy for how the acquisition will be conducted.

Note: This strategy describes or references the life cycle model, security risks and issues mitigation, a schedule of security-relevant milestones, protection of acquirer and supplier assets, and security-relevant selection criteria if the supplier is external to the acquiring organization. It also includes key security drivers and security-relevant characteristics of the acquisition, such as responsibilities and liabilities; specific models, methods, or processes; formality; level of criticality; and security's priority within relevant trade-off factors.

- 5213 AQ-1.2 Prepare a request for a product or service that includes the security requirements.
- 5214 Note: The request includes security criteria for the business practices with which the supplier is to comply, a list of bidders with adequate security qualifications, and the security criteria that will be used to select the supplier.
- 5217 **References:** [ISO 15288, Sec. 6.1.1.3 a)]; [ISO 15026-1]; [ISO 15026-2]; [ISO 15026-3]; [ISO 15026-3]; [ISO 15026-3]; [ISO 27036-3]; [I

5257

5219 AQ-2 ADVERTISE THE ACQUISITION AND SELECT THE SUPPLIER 5220 AQ-2.1 Securely communicate the request for the supply of a product or service to potential 5221 suppliers. 5222 **AQ-2.2** Select one or more suppliers that meet the security criteria. 5223 References: [ISO 15288, Sec. 6.1.1.3 b)]: [ISO 15026-1]: [ISO 15026-2]: [ISO 15026-3]: [ISO 15026-3]: 5224 4]; [ISO 27036-1]; [ISO 27036-2]; [ISO 27036-3]; [ISO 12207, Sec. 6.1.1.3.2, Sec. 6.1.1.3.3]; [ISO 5225 21827]. 5226 AQ-3 ESTABLISH AND MAINTAIN AN AGREEMENT 5227 **AQ-3.1** Develop and approve an agreement with the supplier that includes security acceptance 5228 5229 Note: This agreement can range in formality from a written contract to a verbal agreement. 5230 Appropriate to the level of formality, the agreement establishes security requirements, secure 5231 development and delivery milestones, security verification, security validation, and the security 5232 aspects of acceptance conditions, process requirements (e.g., configuration management, risk 5233 management, and measurement), and the handling of data rights and intellectual property so that 5234 both parties of the agreement understand the basis for executing the agreement. The security 5235 aspects of the agreement also include application of all the above to subcontractors and other 5236 supporting organizations to the supplier. 5237 AQ-3.2 Identify necessary security-relevant changes to the agreement. 5238 **AQ-3.3** Evaluate the security impact of changes to the agreement. 5239 Note: The basis for the agreement change may or may not be security related. However, there may 5240 be security-relevant impact regardless of the basis for the change. 5241 **AQ-3.4** Update the security criteria in the agreement with the supplier, as necessary. 5242 References: [ISO 15288, Sec. 6.1.1.3 c)]; [ISO 15026-1]; [ISO 15026-2]; [ISO 15026-3]; [ISO 15026-3]; 5243 4]; [ISO 27036-1]; [ISO 27036-2]; [ISO 27036-3]; [ISO 12207, Sec. 6.1.1.3.4]; [ISO 21827]. 5244 AQ-4 MONITOR THE AGREEMENTS 5245 **AQ-4.1** Assess the execution of the security aspects of the agreement. 5246 Note: This includes confirmation that all parties are meeting their security-relevant responsibilities 5247 according to the agreement. 5248 **AQ-4.2** Securely provide data needed by the supplier and resolve issues in a timely manner. 5249 References: [ISO 15288, Sec. 6.1.1.3 d)]; [ISO 27036-1]; [ISO 27036-2]; [ISO 27036-3]; [ISO 12207, 5250 Sec. 6.1.1.3.5]; [ISO 21827]. 5251 AQ-5 ACCEPT THE PRODUCT OR SERVICE 5252 AQ-5.1 Confirm that the delivered product or service complies with the security aspects of the 5253 agreement. 5254 **AQ-5.2** Securely provide payment or other agreed consideration. 5255 AQ-5.3 Accept the product or service from the supplier or other party, as directed by the security

APPENDIX K PAGE 189

AQ-5.4 Close the agreement in accordance with agreement security criteria.

criteria in the agreement.

5258 References: [ISO 15288, Sec. 6.1.1.3 e)]; [ISO 27036-1]; [ISO 27036-2]; [ISO 27036-3]; [IEEE 1012]; 5259 [ISO 12207, Sec. 6.1.1.3.6]; [ISO 21827]. **K.2 SUPPLY** 5260 5261 The purpose of the Supply process is to provide an acquirer with a product or service that meets 5262 agreed requirements. 5263 [ISO 15288] Reprinted with permission from IEEE, Copyright IEEE 2015, All rights reserved. 5264 **Security Purpose** 5265 Provide an acquirer with a product or service that meets agreed security requirements. 5266 **Security Outcomes** 5267 A response to the acquirer's request addresses the acquirer's security requirements. 5268 An agreement established between the acquirer and supplier includes security requirements. 5269 A product or service that satisfies the acquirer's security requirements is provided. 5270 Supplier security obligations defined in the agreement are satisfied. 5271 Responsibility for the acquired product or service, as directed by the agreement, is securely 5272 transferred. 5273 **Security Activities and Tasks** 5274 SP-1 PREPARE FOR THE SUPPLY 52.75 **SP-1.1** Identify the security aspects of an acquirer's need for a product or service. 5276 **SP-1.2** Define the security aspects of the supply strategy. 5277 Note: This strategy describes or references the security aspects of the life cycle model, risks and 5278 issues mitigation, and a schedule of security-relevant milestones. It also includes key security-5279 relevant drivers and characteristics of the acquisition such as responsibilities and liabilities, specific 5280 security-relevant models, security-relevant methods or processes, level of criticality, formality, and 5281 priority of relevant trade-off factors. 5282 References: [ISO 15288, Sec. 6.1.2.3 a)]; [ISO 15026-1]; [ISO 15026-2]; [ISO 15026-3]; [ISO 15026-3] 5283 4]; [ISO 27036-1]; [ISO 27036-2]; [ISO 27036-3]; [ISO 12207, Sec. 6.1.2.3.1]; [ISO 21827]. 5284 SP-2 RESPOND TO A REQUEST FOR SUPPLY OF PRODUCTS OR SERVICES 5285 **SP-2.1** Evaluate a request for a product or service to determine the security-relevant feasibility 5286 and how to respond. 5287 **SP-2.2** Prepare a response that satisfies the security criteria in the solicitation. 5288 References: [ISO 15288, Sec. 6.1.2.3 b)]; [ISO 15026-1]; [ISO 15026-2]; [ISO 15026-3]; [ISO 15026-3] 5289 4]; [ISO 27036-1]; [ISO 27036-2]; [ISO 27036-3]; [ISO 12207, Sec. 6.1.2.3.2]; [ISO 21827]. 5290 SP-3 ESTABLISH AND MAINTAIN AN AGREEMENT 5291 SP-3.1 Negotiate and approve an agreement with the acquirer that includes security acceptance 5292 criteria.

5293 Note 1: This includes configuration management, risk reporting, reporting of security measures, 5294 and security measure analysis; security requirements; secure development; security verification; 5295 security validation; security acceptance procedures and criteria; regulatory body acceptance, 5296 authorization, and approval; procedures for transport, handling, delivery, and storage; security 5297 and privacy protections and restrictions on the use, dissemination, and destruction of data, 5298 information, and intellectual property; security-relevant exception-handling procedures and 5299 criteria; agreement change management procedures; and agreement termination procedures. 5300 Note 2: The security aspects of the agreement also include applying all the above to plans for 5301 subcontractor use. 5302 **SP-3.2** Identify necessary security-relevant changes to the agreement. 5303 **SP-3.3** Evaluate the security impact of necessary changes to the agreement. 5304 Note: The basis for the agreement change may or may not be security related. However, there may 5305 be security-relevant impact regardless of the basis for the change. A security-relevant evaluation 5306 of the needed change identifies any security relevance and determines impact in terms of plans, 5307 schedule, cost, technical capability, quality, assurance, and trustworthiness. 5308 **SP-3.4** Update the security criteria in the agreement with the acquirer, as necessary. 5309 References: [ISO 15288, Sec. 6.1.2.3 c)]; [ISO 15026-1]; [ISO 15026-2]; [ISO 15026-3]; [ISO 15026-3]; 5310 4]; [ISO 27036-1]; [ISO 27036-2]; [ISO 27036-3]; [ISO 12207, Sec. 6.1.2.3.3]; [ISO 21827]. 5311 **EXECUTE THE AGREEMENT** SP-4 5312 **SP-4.1** Execute the security aspects of the agreement according to established project plans. 5313 *Note:* A suppler sometimes adopts or agrees to use acquirer processes, including security-relevant 5314 processes. 5315 **SP-4.2** Assess the execution of the security aspects of the agreement. 5316 Note: This includes confirmation that all parties are meeting their security responsibilities 5317 according to the agreement. 5318 References: [ISO 15288, Sec. 6.1.2.3 d)]; [ISO 27036-1]; [ISO 27036-2]; [ISO 27036-3]; [ISO 12207, 5319 Sec. 6.1.2.3.4]; [ISO 21827]. 5320 SP-5 DELIVER AND SUPPORT THE PRODUCT OR SERVICE 5321 **SP-5.1** Deliver the product or service in accordance with the agreement security criteria. 5322 **SP-5.2** Provide security assistance to the acquirer, per the agreement. 5323 **SP-5.3** Securely accept and acknowledge payment or other agreed consideration. 5324 **SP-5.4** Transfer the product or service to the acquirer or other party as directed by the security 5325 requirements in the agreement. 5326 Note: This includes the transfer of hardware, software, and sensitive, proprietary, and classified 5327 information. 5328 **SP-5.5** Close the agreement in accordance with the agreement security criteria. 5329 References: [ISO 15288, Sec. 6.1.2.3 e)]; [ISO 27036-1]; [ISO 27036-2]; [ISO 27036-3]; [ISO 12207,

APPENDIX K PAGE 191

Sec. 6.1.2.3.5]; [ISO 21827]; [IEEE 1012].