COMPARATIVE WEARING QUALITIES OF PIMA AND ORDINARY COTTON USED IN MAIL BAGS

By F. R. McGowan, Charles W. Schoffstall, and A. A. Mercier

ABSTRACT

The general characteristics of Pima cotton are discussed, together with the reasons for attempting to find new uses for this type. The purpose of this investigation was to compare mail bags made from Pima cotton with those made from ordinary cotton in the regular catcher-pouch service. The details of the organization used for making the yarn is given. The tests and results are described and discussed. The conclusion from this investigation is that Pima cotton mail bags stand the service wear decidedly better than ordinary cotton bags.

CONTENTS	Page.
I. Introduction	73
1. General characteristics of Pima cotton	73
2. Uses for Pima cotton	74
3. Reasons for this investigation	74
II. Purpose	75
III. Procedure	75
1. Material used	75
2. Manufacturing details	75
(a) Through yarn state	75
(b) Manufacture of fabric	78
(c) Manufacture of catcher pouches	78
IV. Test methods and results	79
1. Laboratory tests on original fabric	79
2. Service test on fabric	79
3. Laboratory tests on fabric after service period	82
V. Conclusions	83

I. INTRODUCTION

1. GENERAL CHARACTERISTICS OF PIMA COTTON

Pima cotton is a special variety of cotton which has been developed in the production of the Egyptian type of cotton in Arizona. It has been found that Pima is better adapted to the Arizona and California conditions than any of the imported Egyptian varieties.

The acreage used in growing Pima cotton underwent a very rapid expansion—from 275 acres in 1916 to approximately 250,000 acres in 1920. However, on account of the general depression, this decreased to about 75,000 acres in 1921 and 1922. This rapid expan- 1576^{-25} 73

Technologic Papers of the Bureau of Standards

[Vol. 19

sion in acreage introduced several factors which reduced to some extent the uniformity of the product. These factors were, first, the additional acreage required included some which was not well suited to producing regular uniform crops, and, second, many people with no previous experience undertook the raising of this cotton often under unfavorable conditions.

This lack of uniformity is noticeable in the staple length, which varies to a marked extent. Poor ginning and handling of the crops has resulted in some objection to the use of this type of cotton by causing a higher waste factor. In manufacturing it has been noticed that neps occur. These also occur in Sakellaridis, but not to as large an extent as in Pima.

The diameter of the fiber of Pima cotton is about the same as Sakellaridis. In spirality of fiber it averages higher than Sakellaridis, Sea Island, or Peruvian varieties.

2. USES FOR PIMA COTTON

In its early development Pima cotton had been used almost exclusively for tire yarns and fabrics. Prior to 1921 its use in the manufacture of fine goods was very limited.

The continued use of the bulk of this cotton in the tire-goods trade resulted in several undesirable conditions. First, the spinners of fine yarns were aware of the ever-increasing demand for tire yarns and fabrics, and, realizing the rather limited supply of Pima cotton, they were reluctant to buy it because they could not be assured of additional lots after going to the expense of setting machines for this staple. Second, the demand for Pima fluctuated with the demand for tires which were made from high-grade material, and this was markedly reflected in the price. Third, the requirements for the tire trade as to waste and as to methods of handling in relation to the production of clean, smooth staple uniform in length and strength are not as exacting as those for the fine-goods trade.

The second condition has been altered by the competition of cheaper grades of Egyptian and American $1\frac{1}{4}$ -inch staple in the tire trade because of the demand for lower prices for tires.

The last of these conditions will probably be remedied by the growers themselves, for they realize the importance of uniform quality in the production of fine yarns.

3. REASONS FOR THIS INVESTIGATION

The competition of lower grades of cotton in the tire industry had resulted in the accumulation of large amounts of Pima for which new uses were needed. It was suggested that this material could be used by the Government in the manufacture of mail bags for the Post Office Department. It was realized that these would cost more than

the regular service bags, but it was considered that the increase in the life of the bags might justify its use.

The type of mail bag which was selected for test was the catcher pouch. The reasons for this choice were, first, that the kind of treatment the catcher pouches receive provides a more severe test and shortens the service period, and, second, catcher pouches can be traced and recalled from service by the Post Office Department much more easily than ordinary mail pouches. In order to make the results more marked it was decided to use No. 8 duck instead of No. 5, which is usually used for catcher pouches. These fabrics are the same type, but No. 8 is a lighter duck and would show the effect of service more than No. 5.

No. 8 cotton duck has a higher strength in the warp direction than in the filling. This is a desirable feature, for it is considered that a fabric equally balanced in regard to strength would have no advantage in the service for which this is intended. This service is to a large extent abrasive, so a well-covered filling will prolong the life of the fabric to a greater extent than if the warp count were reduced in order to increase the filling strength by increasing the filling count.

II. PURPOSE

The purpose of the investigation was (a) to develop a suitable mill organization for the manufacture of yarn from Pima cotton, and (b) to compare the length and performance in service of mail bags made from this yarn with the mail bags now being used by the Post Office Department.

III. PROCEDURE

1. MATERIAL USED

For this investigation there were furnished four bales of cotton by cooperative growers' associations and commercial organizations in the Salt River valley. The bales were taken from the stock of one of the cotton growers in that locality. The cotton was classed as No. 2 American Egyptian fully equal to Middling Upland in grade. The average staple length was 15% inches. The ordinary mail bag duck was manufactured from 1" Middling cotton to meet Post Office specifications.

2. MANUFACTURING DETAILS

(a) THROUGH YARN STATE.—After the wrapping and soiled cotton were removed the bales were "opened" and the cotton exposed to atmospheric conditions in the mill for several days. The relative humidity in the mill ranged from 60 to 70 per cent throughout the manufacturing operations. The cotton was then run through the mill processes, using the organization given in full in Table 1.

[Vol. 19

TABLE 1.-Full organization used on Pima cotton for yarn for mail bag canvas

[Automatic feeder to vertical opener 530 r. p. m.]

PICKERS

Breaker:	
Type of beater	Kirschner.
Number of blades	. 3
Speed of beaterr. p. m	1,050
Blows per minute	3, 150
Blows per inch	39
Weight of lapounces	14.4
Settings-	
Beater to feed rollsinch	3/8
Intermediate and finisher:	10
Type of beater	Kirschner.
Number of blades	3
Speed of beaterr. p. m	870
Blows per minute	2,610
Blows per inch	79
Weight of lapounces	11. 5-11. 6
Settings	11.0 11.0
Beater to feed rollsinch	76
	10
CARDS	
Saco-Lowell:	170
Cylinder speedr. p. m	170
Doffer speeddo	71/3
Licker-in speeddo	465
Draft	101.67
Slivergrains	44. 5
Settings-	1011 000
Feed plate to licker-in	10/1, 000
Mote knife—	
Top	29/
Bottom	17/
Licker-in to cylinder	10/
Back knife plate cylinder	29/
Flats to cylinder—	
Back	10/
Front	9/
Doffer to cylinder	7/
Cylinder screen—	
Back	29/
Middle	58/
Frontinch	316
Licker-in screen—	001
Blank	29/
Noseinch	1/8
Front knife plate	29/
Whitin:	100
Cylinder speedr. p. m	160
Doffer speeddo	71/3
Licker-in speeddo	405
Draft	98. 91
Sliver	45.5

Settings-	
Feed plate to licker-in	10/1, 000
Mote knife—	
Top	22/
Bottom	17/
Licker-in to cylinder	10/
Back-knife plate	29/
Flats to cylinder-	
Back	10/
Front	9/
Doffer to cylinder	7/
Cylinder screen-	
Back	29/
Middle	58/
Frontinch	316
Licker-in screen-	
Blank	29/
Noseinch	1/4
Front-knife plate	29/

DRAWING			
	First	Second	Third
Sliver fedgrains_	45.5	46	46
Sliver delivereddo	46	46	46
Draft	. 6	6	6
Front roll speed, 350 (Saco-Lowell); 310 (Whitin).			
Settings (rolls):			
Between centers-			
First to second	inc	hes	$1\frac{13}{16}$
Second to third	d	0	114
Third to fourth	d	0	11
Diameters:	Saco-L	owell	Whitin
Front rollinche	s 13	8	11/4
Second rolldo_	1	8	1
Third rolldo	1	8	11/8
Fourth rolldo_	19	8	11/8

DRAWING

SLUBBER-INTERMEDIATE

Stock fed.	46 grains sliver	1.04	hank
Draft	5. 83	5.0	
Hank delivered	1.04	2.6	
Twist per inch	. 91	1.47	
Twist multiplier	. 9	. 9	
Spindle speed		990	
Front roll speed		193	
Settings:			
First to second rolls	inche	s 13⁄4	$1\frac{3}{4}$
Second to third rolls	do	17/8	17/8
Diameters:			
Front	do	11/8	11/8
Middle	do	1	1
Back	do	1	1

Technologic Papers of the Bureau of Standards

SPINNING FOR 7S YARN

Stock fedhank	1.04
Number of ends	1
Draft	7
Count delivered	7.13
Twist per inch	11.87
Twist multiplier	4.48
Diameter of ringinches	$2\frac{1}{2}$
Diameter of front rolldo	1
Diameter of back rollinch	7/8
Traverseinches	71/2
Traveler	No. 12
Spindle speedr, p. m	6,240
Cylinder speeddodo	813
Front roll speeddo	170

SPINNING FOR 13S YARN

Stock fedhank	2.6
Number of ends	2
Draft	10.97
Count delivered	13.12
Twist per inch	16.27
Twist multiplier	4.51
Diameter of ringinches	13/4
Diameter of front rollinch	1
Diameter of back rolldo	7/8
Traverseinches	61/2
Traveler	No. 7
Spindle speedr. p. m	9, 100
Cylinder speeddo	1, 170
Front rolldo	178

The same organization was used for both sizes of yarn until it reached the spinning frame, where the changes necessary to spin 7s and 13s yarn were made.

In selecting a proper twist multiple for spinning number 7s yarn inquiry failed to ascertain one which would give the best strength qualities. Accordingly, it was thought advisable to make yarn of varying twists and study its characteristics.¹ From a consideration of these results it was decided to use the twist factors given in Table 1.

(b) MANUFACTURE OF FABRIC.—Because the experimental cotton mill in which the yarn was made was not equipped with the weaving facilities necessary to weave the duck, the yarn was shipped to a duck mill, where it was made into ply yarn and woven into material 22 inches wide.

(c) MANUFACTURE OF CATCHER POUCHES.—After the fabric had been manufactured it was sent to the Post Office Mail Equipment Shops, where catcher pouches were made from it in accordance with their usual procedure. These were put into regular service.

[Vol. 19

¹ See forthcoming B. S. Tech. paper, entitled "Effect of Twist on the Physical Properties of a Number 75 Yarn."

IV. TEST METHODS AND RESULTS

1. LABORATORY TESTS ON ORIGINAL FABRIC

In Table 2 is shown the results of physical tests on the fabric manufactured from Pima cotton and ordinary cotton duck used for mail bags.

 TABLE 2.—Results of physical tests on Pima cotton fabric and ordinary cotton duck used for mail bags

Туре	Threads per inch		Р	Ply		Yarn size		Breaking strength grab (1 by 1 by 3)	
	Warp	Filling	Warp	Filling	Warp	Filling	Warp	Filling	square yard
Pima duck Ordinary mail bag duck	36½ 36½	24 24	3 3	4 4	7 7	13 13	Pounds 470 285	Pounds 245 224	Ounces 17.7 18.2

All laboratory tests were made after conditioning the material for at least four hours in a normal atmospheric condition of 65 per cent relative humidity at 70° F.

For obtaining breaking strength results the 1 by 1 by 3 inch grab method was used. Ten test specimens 6 inches long by 4 inches wide were cut, 5 in the direction of the warp and 5 in the direction of the filling, respectively (see fig. 1). Care was taken that no two test specimens included the same threads, except for retest as specified below. No sample for testing was taken at less than 8 inches from either selvage.

The machine used was of the inclination balance type having a maximum capacity of 800 pounds. The lower or pulling jaw traveled at a uniform rate of 12 inches per minute under no load. The distance between jaws was 3 inches at start of test. The inside half of each jaw was 2 inches in width; the other half was 1 inch in width. The jaws had a smooth, flat surface with edges slightly rounded to prevent cutting. The results of the test in each direction were averaged. If a specimen slipped in the jaw, broke in the jaw, broke at the edge of the jaw, or for any reason due to faulty operation the result fell markedly below the general average, the result was disregarded, another specimen taken from the same threads, and the result of this break included in the average.

2. SERVICE TEST ON FABRIC

Four hundred catcher pouches—200 made from Pima cotton and 200 of the kind usually used by the Post Office Department were put into service at the same time. These were marked with a special mark in order to make it possible to recall them when desired.

Technologic Papers of the Bureau of Standards [Vol. 19

The service which these pouches undergo is extremely rigorous. In addition to the usual service which mail bags are given, these bags are subjected to severe treatment when they are picked up by a rapidly moving express train. The manner in which this is

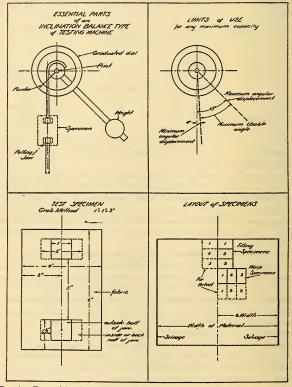


FIG. 1.—Type of breaking strength machine, layout and dimensions of specimen for 1 by 1 by 3 inch grab method

done is shown by Figure 2. These bags are strapped at the bottom and in the middle. They are held to the stationary holding device by metal rings. The arm on the moving train strikes the bag at the middle strap and holds it until it is removed by the operator.

Technologic Papers of the Bureau of Standards, Vol. 19




FIG. 2.-Mail crane picking up catcher pouch



Technologic Papers of the Bureau of Standards, Vol. 19

FIG. 3.—Character of the tears in catcher pouches

After the pouches had been in service one year a recall order was issued so that they could be examined and tested. Only 43 pouches were located—33 ordinary bags and 10 Pima cotton bags—but it was thought that this number would be sufficient for comparison.

The bags showed evidence of service, such as soiled areas, punctures, and tears. The soiled areas result from the ordinary conditions of the service. The punctures seemed to have been caused by sharp-pointed projections, such as nails or similar sharp instruments, and may occur in any mail bag, new or old. The tears,

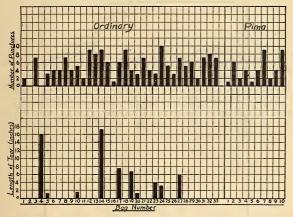


FIG. 4.—Number of punctures in Pima cotton and ordinary cotton catcher pouches after one year in service (above). The occurrence and length of tears in these types of pouches is shown below. No tears occurred in Pima bags

however, are caused in the majority of instances by a weakness of the fabric when subjected to a load. Figure 3 shows the character of these tears. These bags had been mended and put back into service.

A comparison of the number of tears and punctures occurring in the two types of pouches under consideration is shown in Figure 4. The number of punctures per bag were smaller in the case of the Pima pouches. Pima cotton pouches averaged 4.2 punctures per bag, while the ordinary cotton pouches averaged 5.1. This difference is slight and may be accidental. On the other hand, it may be that they indicate that the Pima fabric is more difficult to puncture. In the case of the tears, the superiority of the Pima cotton bags is unmistakable. None of the bags of this material had been torn, while 10 of the 33 ordinary bags had tears of various lengths, ranging from 1 to 17 inches.

3. LABORATORY TESTS ON FABRIC AFTER SERVICE PERIOD

The same laboratory procedure was followed in testing the pouches after a year of service that had been used in testing the original fabric, except the layout of the sample which is shown in Figure 5.

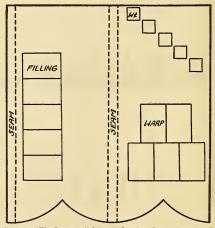


FIG. 5.—The layout of the sample after the service period for the breaking strength specimens (1 by 1 by 3 grab method) and for the weight specimens

The specimens were selected from portions of the fabric which have not been torn or punctured. The results of these tests obtained on two pouches of each type selected at random from the lot are shown in Table 3.

 TABLE 3.—Results of physical tests on Pima cotton and ordinary cotton catcher pouches after one year service

Туре	Threads	per inch	Yarn count		Weight per square	Breaking 1 by 1 b gr	
	Warp	Filling	Warp	Filling	yard	Warp	Filling
Pima Ordinary	37. 0 36. 7	25. 7 24. 5	6. 8 6. 9	12, 5 11, 9	Ounces 19. 8 19. 6	Pounds 430 281	Pounds 228 184

The increase in weight per square yard over the results of the original fabric is probably caused by some shrinkage, which is also evidenced by the thread count and by the dirt which was picked up. The breaking strength shows a natural decrease after a year of service, but the Pima cotton fabric is much stronger than the ordinary fabric used for the purpose.

V. CONCLUSIONS

In this investigation a suitable mill organization is developed for making Pima cotton duck for mail bags on a commercial basis. The results of the laboratory and service tests show that catcher pouches made from Pima cotton duck will give better service than ordinary cotton duck.

While it was not the purpose of this investigation to determine which of these materials would be the most economical purchase, the following points may be of interest. It would seem logical that since the manufacturing costs enter largely into a material of this kind, both fabric costs and bag-making costs, the longer the material would remain in service the more efficient would be the system. It has been shown that the Pima fabric withstood tearing strains incident to the service a great deal better than the fabric usually used. This forms an item in operating expense, for torn or otherwise damaged bags are out of service for a time in addition to the expense of repairing.

WASHINGTON, June 6, 1924.